Leuze

Technical data sheet Light curtain receiver Part no.: 50131949 CML720i-R10-960.R/PN-M12



The Sensor People In der Braike 1, 73277 Owen

Leuze electronic GmbH + Co. KG info@leuze.com • www.leuze.com

Phone: +49 7021 573-0 • Fax: +49 7021 573-199

Technical data

Leuze

Rasic data

Basic data		
Series	720	
Operating principle	Throughbeam principle	
Device type	Receiver	
Contains	Accessories for the use of the BT-2R1	
Application	Object measurement	
Special version		
Special version	Crossed-beam scanning	
	Diagonal-beam scanning	
	Parallel-beam scanning	
Optical data		
Operating range	Guaranteed operating range	
Operating range	0.3 7 m	
Operating range limit	Typical operating range	
Operating range limit	0.2 9 m	
Measurement field length	960 mm	
Number of beams	96 Piece(s)	
Beam spacing	10 mm	
Measurement data		
Minimum object diameter	20 mm	
Electrical data		
Protective circuit	Polarity reversal protection	
	Short circuit protected	
	Transient protection	
Performance data		
Supply voltage U _B	18 30 V, DC	
Residual ripple	0 15 %, From U _B	
Open-circuit current	0 270 mA, The specified values refer to the entire package consisting of trans- mitter and receiver.	
Inputs/outputs selectable		
Output current, max.	100 mA	
Input resistance	6,000 Ω	
Number of inputs/outputs selectable	2 Piece(s)	
Туре	Inputs/outputs selectable	
Voltage type, outputs	DC	
Switching voltage, outputs	Typ. U _B / 0 V	
Voltage type, inputs	DC	
Switching voltage, inputs	high: ≥6V	
	low: ≤4V	
Input/output 1		
Activation/disable delay	1 ms	
-		
Timing	1 500 mg	
Readiness delay	1,500 ms	
Cycle time	3.28 ms	
Response time per beam	30 µs	
Interface		
Туре	PROFINET	

Pro	finet	
Fun	ction	Process
Con	formance class	В
Prof	tocol	PROFINET RT
Swi	tch functionality	Integrated
Tran	nsmission speed	10 Mbit/s
		100 Mbit/s
Servi	ce interface	
Туре		IO-Link
	inde	
	Link ction	Configuration via software
i un	clon	Service
		Gervice
Conn	ection	
Numbe	er of connections	3 Piece(s)
Plug o		Rear side
i iug o	ullet	
Cor	nnection 1	
	ction	Configuration interface
		Connection to transmitter
		Signal IN
		Signal OUT
		Voltage supply
Type	e of connection	Connector
	ead size	M12
Тур		Male
	erial	Metal
	of pins	8 -pin
	oding	A-coded
LIIC	oung	A-coded
Cor	nnection 2	
	ction	BUS IN
Тур	e of connection	Connector
Thre	ead size	M12
Тур	e	Female
	erial	Metal
	of pins	4 -pin
	oding	D-coded
	5	
Cor	nection 3	
Fun	ction	BUS OUT
Тур	e of connection	Connector
Thre	ead size	M12
Тур	9	Female
Mat	erial	Metal
No.	of pins	4 -pin
Enc	oding	D-coded
Maab	anical data	
wech		
Desigr		Cubic
	sion (W x H x L)	29 mm x 35.4 mm x 983 mm
	ng material	Metal
	nousing	Aluminum
	over material	Plastic
Net we	•	1,200 g
	ng color	Silver
Туре о	f fastening	Groove mounting
		Via optional mounting device

Technical data

Leuze

Operation and display

Type of display	LED
	OLED display
Number of LEDs	4 Piece(s)
Type of configuration	Software
	Teach-in
Operational controls	Membrane keyboard
Environmental data	
Ambient temperature, operation	-30 60 °C

Ambient temperature, operation Ambient temperature, storage

Certifications

Degree of protection	IP 65	
Protection class	III	
Certifications	c CSA US	
Standards applied	IEC 60947-5-2	

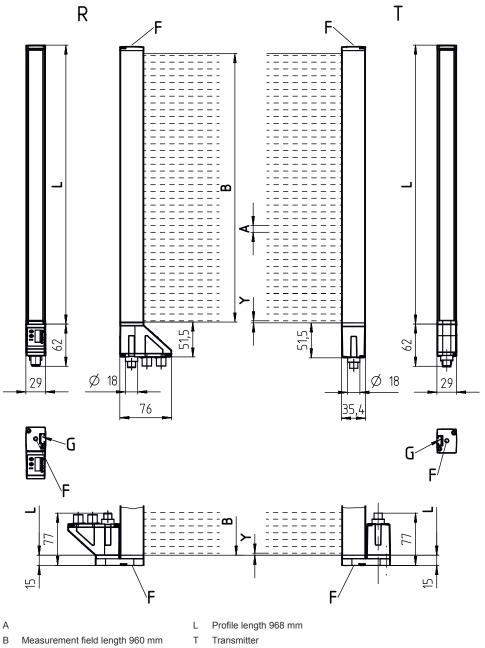
-40 ... 70 °C

Classification

90314990
27270910
27270910
27270910
27270910
27270910
EC002549
EC002549
EC002549

Dimensioned drawings

All dimensions in millimeters

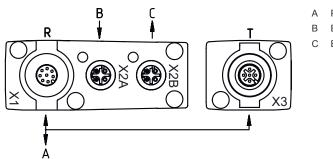


- F M6 thread
- G Fastening groove
- Receiver
- R
- Υ 5 mm



Leuze

Dimensioned drawings



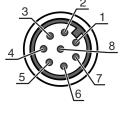
- A PWR / SW IN / OUT B BUS IN
- C BUS OUT

Electrical connection

Connection 1	X1
Function	Configuration interface
	Connection to transmitter
	Signal IN
	Signal OUT
	Voltage supply
Type of connection	Connector
Thread size	M12
Туре	Male
Material	Metal
No. of pins	8 -pin
Encoding	A-coded

Pin Pin assignment

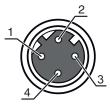
1	V+		
2	I/O 1		
3	GND		
4	IO-Link		
5	I/O 2		
6	RS 485 Tx+		
7	RS 485 Tx+		
8	FE/SHIELD		



Connection 2	X2A
Function	BUS IN
Type of connection	Connector
Thread size	M12
Туре	Female
Material	Metal
No. of pins	4 -pin
Encoding	D-coded

Pin Pin assignment

1	TD0+
2	RD0+
3	TD0-
4	RD0-



Electrical connection

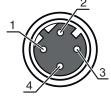
Leuze

Connection 3

Function	BUS OUT
Type of connection	Connector
Thread size	M12
Туре	Female
Material	Metal
No. of pins	4 -pin
Encoding	D-coded

X2B

Pin	Pin assignment
1	TD0+
2	RD0+
3	TD0-
4	RD0-



Operation and display . ----Diaml

LED	Display	Meaning
1	Green, continuous light	Operational readiness
	Green, flashing	Teach / error
2	Yellow, continuous light	Light path free, with function reserve
	Yellow, flashing	No function reserve
	Off	Object detected
3	Green, continuous light (at the X2A / X2B connector)	Link
4	Yellow, continuous light (at the X2A / X2B connector)	Activity

Suitable transmitters

 Part no.	Designation	Article	Description
50119492	CML720i-T10-960.R- M12	Light curtain transmitter	Operating range: 0.3 6 m Connection: Connector, M12, Rear side, 5 -pin

Part number code

Part designation: CML7XXi-YZZ-AAAA.BCCCDDD-EEEFFF

CML	Operating principle Measuring light curtain					
7XXi	Series 720i: 720i series 730i: 730i series					
Y	Device type T: transmitter R: receiver					
22	Beam spacing 05: 5 mm 10: 10 mm 20: 20 mm 40: 40 mm					
AAAA	Measurement field length [mm], dependent on beam spacing					
В	Equipment A: connector outlet, axial R: rear connector outlet					

Part number code



CCC	Interface L: IO-Link /CN: CANopen /PB: PROFIBUS /PN: PROFINET /CV: Analog current and voltage output /D3: RS 485 Modbus
DDD	Special equipment -PS: Power Setting
EEE	Electrical connection M12: M12 connector
FFF	-EX: Explosion protection
Not	le
	A list with all available device types can be found on the Leuze website at www.leuze.com.

Notes

Observe intended use!
 This product is not a safety sensor and is not intended as personnel protection. The product may only be put into operation by competent persons. Only use the product in accordance with its intended use.

For UL applications:

✤ For UL applications, use is only permitted in Class 2 circuits in accordance with the NEC (National Electric Code).

These proximity switches shall be used with UL Listed Cable assemblies rated 30V, 0.5A min, in the field installation, or equivalent (categories: CYJV/ CYJV7 or PVVA/PVVA7)

Accessories

Connection technology - Connection cables

	Part no.	Designation	Article	Description
	50132079	KD U-M12-5A-V1- 050	Connection cable	Connection 1: Connector, M12, Axial, Female, A-coded, 5 -pin Connection 2: Open end Shielded: No Cable length: 5,000 mm Sheathing material: PVC
W	50135074	KS ET-M12-4A-P7- 050	Connection cable	Suitable for interface: Ethernet Connection 1: Connector, M12, Axial, Male, D-coded, 4 -pin Connection 2: Open end Shielded: Yes Cable length: 5,000 mm Sheathing material: PUR

Accessories

Leuze

Connection technology - Interconnection cables

	Part no.	Designation	Article	Description
	50135081	KSS ET-M12-4A- RJ45-A-P7-050	Interconnection cable	Suitable for interface: Ethernet Connection 1: Connector, M12, Axial, Male, D-coded, 4 -pin Connection 2: RJ45 Shielded: Yes Cable length: 5,000 mm Sheathing material: PUR

Connection technology - Y distribution cables

	Part no.	Designation	Article	Description
	50118183	K-Y1 M12A-5m- M12A-S-PUR	Interconnection cable	Connection 1: Connector, M12, Axial, Female, A-coded, 5 -pin Connection 2: Connector, M12, Axial, Male, A-coded, 5 -pin Connection 3: Connector, M12, Axial, Female, A-coded, 8 -pin Shielded: Yes Cable length fork 1: 5,000 mm Cable length fork 2: 150 mm Sheathing material: PUR

Mounting technology - Mounting brackets

 Part no.	Designation	Article	Description
 50142900	BT 700M.5-2SET	Mounting device set	Design of mounting device: Bracket mounting Fastening, at system: Through-hole mounting, T slotted hole Mounting bracket, at device: Screw type, Sliding block Type of mounting device: Rigid Material: Steel

Mounting technology - Swivel mounts

	Part no.	Designation	Article	Description
RR.	429046	BT-2R1	Mounting bracket set	Fastening, at system: Through-hole mounting Mounting bracket, at device: Clampable Type of mounting device: Turning, 360° Material: Metal, Plastic

Configuration devices

	Part no.	Designation	Article	Description
Cies .	50121098	SET MD12-US2-IL1.1 + Zub.	Diagnostics set	Interface: USB Connections: 2 Piece(s) Degree of protection: IP 20

Accessories

Leuze

Services

	Part no.	Designation	Article	Description
ц. С	S981001	CS10-S-110	Start-up support	Details: Performed at location of customer's choosing, duration: max. 10 hours. Conditions: Devices and connection cables are already mounted, price not including travel costs and, if applicable, accommodation expenses. Restrictions: No mechanical (mounting) and electrical (wiring) work performed, no changes (attachments, wiring, programming) to third-party components in the nearby environment.
	S981005	CS10-T-110	Product training	Details: Location and content to be agreed upon, duration: max. 10 hours. Conditions: Price not including travel costs and, if applicable, accommodation expenses. Restrictions: Travel costs and accommodation expenses charged separately and according to expenditure.

	Note
6	^t A list with all available accessories can be found on the Leuze website in the Download tab of the article detailed page.