

Technical data sheet Light curtain receiver Part no.: 50123170 CML730i-R20-1110.A/PB-M12



The Sensor People In der Braike 1, 73277 Owen

Leuze electronic GmbH + Co. KG info@leuze.com • www.leuze.com

Phone: +49 7021 573-0 • Fax: +49 7021 573-199

Technical data

Leuze

Basic data

| Basic data | |
|-------------------------------------|--|
| Series | 730 |
| Operating principle | Throughbeam principle |
| Device type | Receiver |
| Contains | 2x BT-NC sliding block |
| Application | Detection of transparent objects |
| | Object measurement |
| Special version | |
| Special version | Crossed-beam scanning |
| | Diagonal-beam scanning |
| | Parallel-beam scanning |
| Optical data | |
| Operating range | Guaranteed operating range |
| Operating range | 0.3 9.5 m |
| Operating range, transparent media | 0.3 3.5 m |
| Operating range limit | Typical operating range |
| Operating range limit | 0.2 12 m |
| Measurement field length | 1,110 mm |
| Number of beams | 56 Piece(s) |
| Beam spacing | 20 mm |
| Measurement data | |
| Minimum object diameter | 30 mm |
| Electrical data | |
| Protective circuit | Polarity reversal protection |
| | Short circuit protected |
| | Transient protection |
| | |
| Performance data | |
| Supply voltage U _B | 18 30 V, DC |
| Residual ripple | 0 15 %, From U _B |
| Open-circuit current | 0 270 mA, The specified values refer to the entire package consisting of trans- mitter and receiver. |
| | |
| Inputs/outputs selectable | |
| Output current, max. | 100 mA |
| Input resistance | 6,000 Ω |
| Number of inputs/outputs selectable | |
| Туре | Inputs/outputs selectable |
| Voltage type, outputs | DC |
| Switching voltage, outputs | Тур. U _в / 0 V |
| Voltage type, inputs | DC |
| Switching voltage, inputs | high: ≥6V |
| | low: ≤4V |
| have the set of t | |
| Input/output 1 | 1 ma |
| Activation/disable delay | 1 ms |
| Timing | |
| Cycle time | 1 ms |
| Response time per beam | 10 µs |
| Interface | |
| Туре | PROFIBUS DP |
| | |

| Service interface | | |
|-------------------|-----------------------------|------------------------------|
| e | 1 | IO-Link |
| | | |
| |)-Link Inction | Configuration via software |
| гι | incuon | Service |
| | | Service |
| on | nection | |
| | ber of connections | 2 Piece(s) |
| ug | outlet | Axial |
| С | onnection 1 | |
| | inction | Configuration interface |
| | | Connection to transmitter |
| | | Signal IN |
| | | Signal OUT |
| | | Voltage supply |
| Ту | pe of connection | Connector |
| Th | nread size | M12 |
| Ту | pe | Male |
| Ma | aterial | Metal |
| No | o. of pins | 8 -pin |
| Er | ncoding | A-coded |
| c | onnection 2 | |
| - | Inction | BUS IN |
| | | BUS OUT |
| Τν | pe of connection | Connector |
| - | nread size | M12 |
| | rpe | Female |
| - | aterial | Metal |
| No | o. of pins | 5 -pin |
| Er | ncoding | B-coded |
| ec | hanical data | |
| esi | gn | Cubic |
| ime | ension (W x H x L) | 29 mm x 35.4 mm x 1,195 mm |
| ous | sing material | Metal |
| eta | l housing | Aluminum |
| | cover material | Plastic |
| | veight | 1,300 g |
| | sing color | Silver |
| ype | of fastening | Groove mounting |
| | | Via optional mounting device |
| pe | ration and display | |
| /pe | of display | LED |
| | | OLED display |
| um | ber of LEDs | 2 Piece(s) |
| /pe | of configuration | Software |
| | | Teach-in |
| per | ational controls | Membrane keyboard |
| nv | ironmental data | |
| | | |
| _ | ient temperature, operation | -30 60 °C |

Technical data

Leuze

Certifications

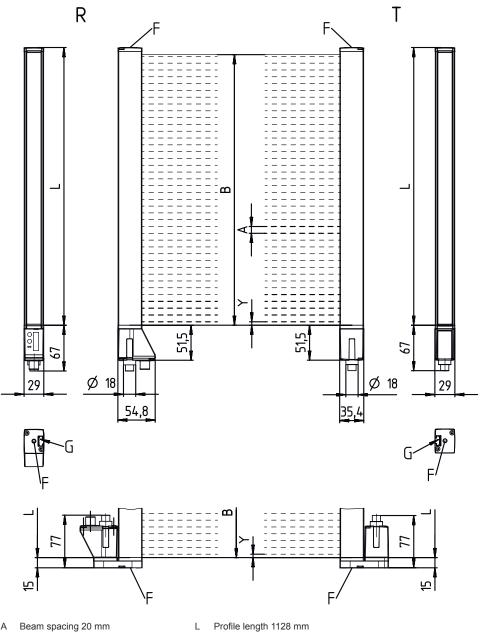
| Degree of protection | IP 65 |
|----------------------|---------------|
| Protection class | III |
| Certifications | c CSA US |
| Standards applied | IEC 60947-5-2 |

Classification

| Customs tariff number | 90314990 |
|--|--|
| eCl@ss 5.1.4 | 27270910 |
| eCl@ss 8.0 | 27270910 |
| eCl@ss 9.0 | 27270910 |
| eCl@ss 10.0 | 27270910 |
| eCl@ss 11.0 | 27270910 |
| ETIM 5.0 | EC002549 |
| ETIM 6.0 | EC002549 |
| ETIM 7.0 | EC002549 |
| Cl@ss 10.0 Cl@ss 11.0 FIM 5.0 FIM 6.0 | 27270910 27270910 EC002549 EC002549 |

Dimensioned drawings

All dimensions in millimeters



Beam spacing 20 mm А

Fastening groove

- В Measurement field length 1110 mm
- F M6 thread

G

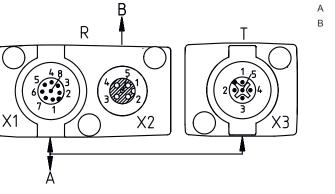
- Т R Receiver
 - Υ 5 mm

Transmitter

Leuze

Dimensioned drawings





A PWR / SW IN / OUTB BUS IN / OUT

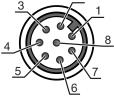
Electrical connection

Connection 1

| Function | Configuration interface |
|--------------------|---------------------------|
| Function | , C |
| | Connection to transmitter |
| | Signal IN |
| | Signal OUT |
| | Voltage supply |
| Type of connection | Connector |
| Thread size | M12 |
| Туре | Male |
| Material | Metal |
| No. of pins | 8 -pin |
| Encoding | A-coded |

Pin Pin assignment

| 1 | V+ | | |
|---|------------|--|--|
| 2 | I/O 1 | | |
| 3 | GND | | |
| 4 | IO-Link | | |
| 5 | I/O 2 | | |
| 6 | RS 485 Tx+ | | |
| 7 | RS 485 Tx+ | | |
| 8 | FE/SHIELD | | |
| | | | |



Connection 2

| Function | BUS IN |
|--------------------|-----------------|
| | BUS OUT |
| Type of connection | Connector |
| Thread size | M12 |
| True | Example |
| Туре | Female |
| Naterial | Female Metal |
| | |

Electrical connection

Pin Pin assignment 1 V+ 2 Tx 3 PB GND 4 Tx+ 5 FE/SHIELD

Operation and display

| LED | Display | Meaning |
|-----|--------------------------|--|
| 1 | Green, continuous light | Operational readiness |
| | Green, flashing | Teach / error |
| 2 | Yellow, continuous light | Light path free, with function reserve |
| | Yellow, flashing | No function reserve |
| | Off | Object detected |

Suitable transmitters

| Part no. | Designation | Article | Description |
|--------------|----------------------------|------------------------------|---|
| 50118635 | CML730i-T20-1110.A- M12 | Light curtain transmitter | Operating range: 0.3 9.5 m Connection: Connector, M12, Axial, 5 -pin |

Part number code

Part designation: CML7XXi-YZZ-AAAA.BCCCDDD-EEEFFF

| CML | Operating principle Measuring light curtain |
|------|---|
| 7XXi | Series 720i: 720i series 730i: 730i series |
| Y | Device type T: transmitter R: receiver |
| 22 | Beam spacing 05: 5 mm 10: 10 mm 20: 20 mm 40: 40 mm |
| AAAA | Measurement field length [mm], dependent on beam spacing |
| В | Equipment A: connector outlet, axial R: rear connector outlet |
| ccc | Interface L: IO-Link /CN: CANopen /PB: PROFIBUS /PN: PROFINET /CV: Analog current and voltage output /D3: RS 485 Modbus |



Part number code



7/9

| DDD | Special equipment -PS: Power Setting |
|-----|--|
| EEE | Electrical connection M12: M12 connector |
| FFF | -EX: Explosion protection |
| | Note |
| A | ∜ A list with all available device types can be found on the Leuze website at www.leuze.com. |

Notes

| Observe intended use! |
|---|
| This product is not a safety sensor and is not intended as personnel protection. The product may only be put into operation by competent persons. Only use the product in accordance with its intended use. |



For UL applications:

 For UL applications, use is only permitted in Class 2 circuits in accordance with the NEC (National Electric Code).
 These proximity switches shall be used with UL Listed Cable assemblies rated 30V, 0.5A min, in the field installation, or equivalent (categories: CYJV/ CYJV7 or PVVA/PVVA7)

Accessories

Connection technology - Connection cables

| Part no. | Designation | Article | Description |
|--------------|------------------------|------------------|---|
| 50132079 | KD U-M12-5A-V1- 050 | Connection cable | Connection 1: Connector, M12, Axial, Female, A-coded, 5 -pin Connection 2: Open end Shielded: No Cable length: 5,000 mm Sheathing material: PVC |

Connection technology - Y distribution cables

| | Part no. | Designation | Article | Description |
|--|----------|-----------------------------|-----------------------|--|
| | 50118183 | K-Y1 M12A-5m- M12A-S-PUR | Interconnection cable | Connection 1: Connector, M12, Axial, Female, A-coded, 5 -pin Connection 2: Connector, M12, Axial, Male, A-coded, 5 -pin Connection 3: Connector, M12, Axial, Female, A-coded, 8 -pin Shielded: Yes Cable length fork 1: 5,000 mm Cable length fork 2: 150 mm Sheathing material: PUR |

Accessories

Leuze

| | Part no. | Designation | Article | Description |
|--|----------|------------------------------|-----------------------|---|
| | 50123265 | K-YPB M12A-5m- M12A-S-PUR | Interconnection cable | Suitable for interface: PROFIBUS DP Connection 1: Connector, M12, Axial, Male, B-coded, 5 -pin Connection 2: Cable with connector, M12, Axial, Female, B-coded, 5 -pin Connection 3: Cable with connector, M12, Axial, Male, B-coded, 5 -pin Shielded: Yes Sheathing material: PUR |

Mounting technology - Mounting brackets

| | Part no. | Designation | Article | Description |
|----------|----------|----------------|---------------------|---|
| 1.1. 1.1 | 50142900 | BT 700M.5-2SET | Mounting device set | Design of mounting device: Bracket mounting Fastening, at system: Through-hole mounting, T slotted hole Mounting bracket, at device: Screw type, Sliding block Type of mounting device: Rigid Material: Steel |

Mounting technology - Swivel mounts

| | Part no. | Designation | Article | Description |
|-----|----------|-------------|----------------------|---|
| ęę. | 429046 | BT-2R1 | Mounting bracket set | Fastening, at system: Through-hole mounting Mounting bracket, at device: Clampable Type of mounting device: Turning, 360° Material: Metal, Plastic |

Configuration devices

| | Part no. | Designation | Article | Description |
|-----|----------|------------------------------|-----------------|--|
| 165 | 50121098 | SET MD12-US2-IL1.1 + Zub. | Diagnostics set | Interface: USB Connections: 2 Piece(s) Degree of protection: IP 20 |

Services

| Part no. | Designation | Article | Description |
|--------------|-------------|------------------|---|
| S981001 | CS10-S-110 | Start-up support | Details: Performed at location of customer's choosing, duration: max. 10 hours. Conditions: Devices and connection cables are already mounted, price not including travel costs and, if applicable, accommodation expenses. Restrictions: No mechanical (mounting) and electrical (wiring) work performed, no changes (attachments, wiring, programming) to third-party components in the nearby environment. |
| S981005 | CS10-T-110 | Product training | Details: Location and content to be agreed upon, duration: max. 10 hours. Conditions: Price not including travel costs and, if applicable, accommodation expenses. Restrictions: Travel costs and accommodation expenses charged separately and according to expenditure. |

Accessories





♦ A list with all available accessories can be found on the Leuze website in the Download tab of the article detailed page.