

# **Technical data sheet Light curtain receiver** Part no.: 50123461 CML720i-R05-1760.A/D3-M12



The Sensor People In der Braike 1, 73277 Owen

Leuze electronic GmbH + Co. KG info@leuze.com • www.leuze.com In der Braike 1, 73277 Owen Phone: +49 7021 573-0 • Fax: +49 7021 573-199

### **Technical data**

# Leuze

Series	720		
Operating principle	Throughbeam principle		
Device type	Receiver		
Contains	2x BT-NC sliding block		
Application	Object measurement		
Special version			
Special version	Crossed-beam scanning		
	Diagonal-beam scanning		
	Parallel-beam scanning		
Optical data			
Operating range	Guaranteed operating range		
Operating range	0.1 3.5 m		
Operating range limit	Typical operating range		
Operating range limit	0.1 4.5 m		
Measurement field length	1,760 mm		
Number of beams	352 Piece(s)		
Beam spacing	5 mm		
Measurement data			
Minimum object diameter	10 mm		
Electrical data			
Protective circuit	Polarity reversal protection		
	Short circuit protected		
	Transient protection		
Performance data			
Supply voltage U <sub>B</sub>	18 30 V, DC		
Residual ripple	0 15 %, From U <sub>B</sub>		
Open-circuit current	0 350 mA, The specified values refer to the entire package consisting of trans mitter and receiver.		
Inputs/outputs selectable	100 mA		
Output current, max. Input resistance	6.000 Ω		
Number of inputs/outputs selectable	-,		
Type	Inputs/outputs selectable		
Voltage type, outputs	DC		
Switching voltage, outputs	Typ. U <sub>B</sub> / 0 V		
Switching voltage, inputs	high: ≥6V		
	low: ≤4V		
Input/output 1			
Activation/disable delay	1 ms		
Timing			
Cycle time	10.96 ms		
Response time per beam	30 µs		
Interface			
Туре	RS 485 Modbus		
RS 485 Function	Process		

)	IO-Link
O-Link	
Function	Configuration via software
	Service
nnection	
mber of connections	2 Piece(s)
g outlet	Axial
Connection 1	
Function	Configuration interface
	Connection to transmitter
	Signal IN
	Signal OUT
	Voltage supply
Type of connection	Connector
Thread size	M12
Гуре	Male
Vaterial	Metal
No. of pins	8 -pin
Encoding	A-coded
Connection 2	
-unction	BUS IN BUS OUT
Fund of connection	Connector
Гуре of connection Гhread size	M12
Type	Female
Vaterial	Metal
No. of pins	5 -pin
Encoding	B-coded
-	
chanical data	
sign	Cubic
nension (W x H x L)	29 mm x 35.4 mm x 1,835 mm
using material	Metal
tal housing	Aluminum
ns cover material	Plastic
t weight	1,900 g Silver
using color be of fastening	Groove mounting
o or notorining	Via optional mounting device
eration and display	
be of display	LED
	OLED display
mber of LEDs	2 Piece(s)
be of configuration	Software
anational acatuals	Teach-in
erational controls	Membrane keyboard
vironmental data	
bient temperature, operation	-30 60 °C
bient temperature, storage	-40 70 °C

 Leuze electronic GmbH + Co. KG
 info@leuze.com • www.leuze.com
 We reserve the rig

 The Sensor People
 In der Braike 1, 73277 Owen
 Phone: +49 7021 573-0 • Fax: +49 7021 573-199
 eng • 2020-12-21

We reserve the right to make technical changes

## **Technical data**

# Leuze

#### Certifications

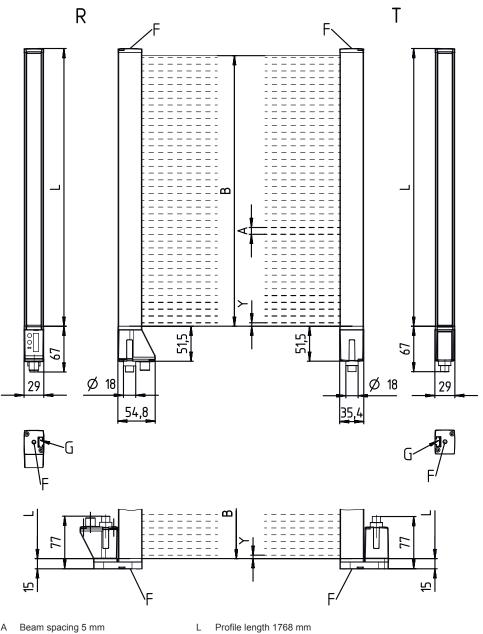
Degree of protection	IP 65
Protection class	III
Certifications	c CSA US
Standards applied	IEC 60947-5-2

#### Classification

90314990
27270910
27270910
27270910
27270910
27270910
EC002549
EC002549
EC002549

#### **Dimensioned drawings**

All dimensions in millimeters



Beam spacing 5 mm А

Fastening groove

- В Measurement field length 1760 mm
- F M6 thread

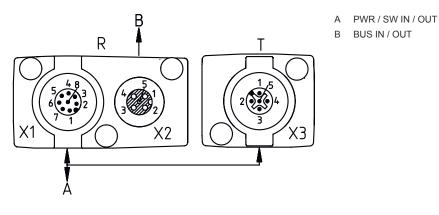
G

- Transmitter Т
- R Receiver
- 2.5 mm Υ



#### **Dimensioned drawings**





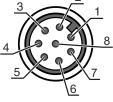
## **Electrical connection**

**Connection 1** 

Function	Configuration interface
	Connection to transmitter
	Signal IN
	Signal OUT
	Voltage supply
Type of connection	Connector
Thread size	M12
Туре	Male
Material	Metal
No. of pins	8 -pin
Encoding	A-coded

#### Pin Pin assignment

1	V+		
2	I/O 1		
3	GND		
4	IO-Link		
5	I/O 2		
6	RS 485 Tx+		
7	RS 485 Tx+		
8	FE/SHIELD		



#### **Connection 2**

Function	BUS IN
	BUS OUT
Type of connection	Connector
Thread size	M12
Туре	Female
Material	Metal
No. of pins	5 -pin
Encoding	B-coded

## **Electrical connection**

# PinPin assignment1V+2Tx-3PB GND4Tx+5FE/SHIELD

# **Operation and display**

LED	Display	Meaning
1	Green, continuous light	Operational readiness
	Green, flashing	Teach / error
2	Yellow, continuous light	Light path free, with function reserve
	Yellow, flashing	No function reserve
	Off	Object detected

### Suitable transmitters

 Part no.	Designation	Article	Description
50119389	CML720i-T05- 1760.A-M12	Light curtain transmitter	Operating range: 0.1 3.5 m Connection: Connector, M12, Axial, 5 -pin

#### Part number code

Part designation: CML7XXi-YZZ-AAAA.BCCCDDD-EEEFFF

CML	Operating principle Measuring light curtain
7XXi	Series 720i: 720i series 730i: 730i series
Y	Device type T: transmitter R: receiver
22	Beam spacing 05: 5 mm 10: 10 mm 20: 20 mm 40: 40 mm
AAAA	Measurement field length [mm], dependent on beam spacing
В	Equipment A: connector outlet, axial R: rear connector outlet
ccc	Interface L: IO-Link /CN: CANopen /PB: PROFIBUS /PN: PROFINET /CV: Analog current and voltage output /D3: RS 485 Modbus

Leuze

#### Part number code



7/8

DDD	Special equipment -PS: Power Setting
EEE	Electrical connection M12: M12 connector
FFF	-EX: Explosion protection
	Note
A	<sup>t</sup> ⊗ A list with all available device types can be found on the Leuze website at www.leuze.com.

#### Notes

Observe intended use!
<ul> <li>This product is not a safety sensor and is not intended as personnel protection.</li> <li>The product may only be put into operation by competent persons.</li> <li>Only use the product in accordance with its intended use.</li> </ul>



#### For UL applications:

 For UL applications, use is only permitted in Class 2 circuits in accordance with the NEC (National Electric Code).
 These proximity switches shall be used with UL Listed Cable assemblies rated 30V, 0.5A min, in the field installation, or equivalent (categories: CYJV/ CYJV7 or PVVA/PVVA7)

#### Accessories

#### Connection technology - Connection cables

 Part no.	Designation	Article	Description
50132079	KD U-M12-5A-V1- 050	Connection cable	Connection 1: Connector, M12, Axial, Female, A-coded, 5 -pin Connection 2: Open end Shielded: No Cable length: 5,000 mm Sheathing material: PVC

#### Connection technology - Y distribution cables

	Part no.	Designation	Article	Description
	50118183	K-Y1 M12A-5m- M12A-S-PUR	Interconnection cable	Connection 1: Connector, M12, Axial, Female, A-coded, 5 -pin Connection 2: Connector, M12, Axial, Male, A-coded, 5 -pin Connection 3: Connector, M12, Axial, Female, A-coded, 8 -pin Shielded: Yes Cable length fork 1: 5,000 mm Cable length fork 2: 150 mm Sheathing material: PUR

#### Accessories

# Leuze

	Part no.	Designation	Article	Description
	50123265	K-YPB M12A-5m- M12A-S-PUR	Interconnection cable	Suitable for interface: PROFIBUS DP Connection 1: Connector, M12, Axial, Male, B-coded, 5 -pin Connection 2: Cable with connector, M12, Axial, Female, B-coded, 5 -pin Connection 3: Cable with connector, M12, Axial, Male, B-coded, 5 -pin Shielded: Yes Sheathing material: PUR

#### Mounting technology - Mounting brackets

	Part no.	Designation	Article	Description
1.1. 1.1	50142900	BT 700M.5-2SET	Mounting device set	Design of mounting device: Bracket mounting Fastening, at system: Through-hole mounting, T slotted hole Mounting bracket, at device: Screw type, Sliding block Type of mounting device: Rigid Material: Steel

### Mounting technology - Swivel mounts

	Part no.	Designation	Article	Description
ęę.	429046	BT-2R1	Mounting bracket set	Fastening, at system: Through-hole mounting Mounting bracket, at device: Clampable Type of mounting device: Turning, 360° Material: Metal, Plastic

#### Services

	Part no.	Designation	Article	Description
y, U	S981001	CS10-S-110	Start-up support	Details: Performed at location of customer's choosing, duration: max. 10 hours. Conditions: Devices and connection cables are already mounted, price not including travel costs and, if applicable, accommodation expenses. Restrictions: No mechanical (mounting) and electrical (wiring) work performed, no changes (attachments, wiring, programming) to third-party components in the nearby environment.
	S981005	CS10-T-110	Product training	Details: Location and content to be agreed upon, duration: max. 10 hours. Conditions: Price not including travel costs and, if applicable, accommodation expenses. Restrictions: Travel costs and accommodation expenses charged separately and according to expenditure.

#### Note

Note: A list with all available accessories can be found on the Leuze website in the Download tab of the article detailed page.