HRT 96

Diffuse reflection light scanner with background suppression

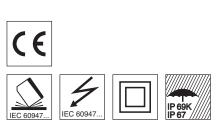
Dime



20-230 V AC / DC \approx = A² LS

en 10-2012/08 50120808

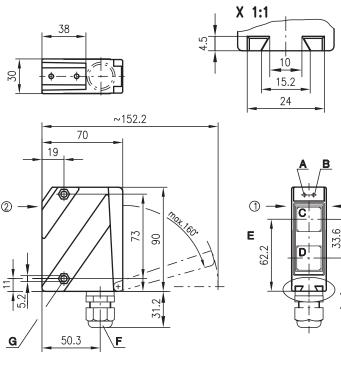
- Scanner with adjustable background suppression in infrared light
- Robust metal housing with glass cover or plastic housing, protection class IP 67/ IP 69K for industrial application
- All-mains design 20 ... 230VAC/DC with relay output
- Relay with change-over contact, scanning range adjustment and delay before start-up for optimal adaptation to the application
- Connection via comfortable terminal compartment up to 1.5mm²
- Version with additional switching delay



Accessories:

- (available separately)
- Mounting systems (BT 96, BT 96.1, UMS 96, BT 450.1-96)
- Spark extinction

Dimensioned drawing

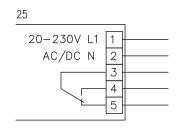


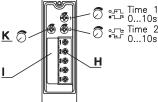
- A Green indicator diode
- B Yellow indicator diode
- **C** Transmitter
- **D** Receiver
- E Optical axis
- F Screwed cable gland M16x1.5 for Ø 5 ... 10mm
- G Countersinking for SK nut M5, 4.2 deep
- H Connection terminals
- I Cable entry

K Scanning range adjustment

Preferred entry direction for objects $\textcircled{}0+ \varkappa$

Electrical connection





Ε

Х

We reserve the right to make changes • DS_HRT96MKR120025_en_50120808.fm

Specifications

Optical data

Typ. scanning range limit (white 90%) 1) Scanning range Adjustment range Light source Wavelength

Timing

Switching frequency Response time Delay before start-up

Electrical data

Operating voltage U_B

Power consumption Switching output ³⁾ Function characteristics Switching voltage, relay Switching current, relay Switching power, relay

Indicators

Green LED Yellow LED

Mechanical data

Housing Optics cover Weight Connection type

Environmental data

Ambient temp. (operation/storage) Protective circuit ⁴⁾ VDE safety class ⁵⁾ Protection class Light source Standards applied

Options

Switching delay (slow oper./release)

Typ. scanning range limit: max. attainable range without performance reserve 1)

- Scanning range: recommended range with performance reserve 2)
- 3) Suitable spark extinction must be provided with inductive or capacitive loads
- 4) 1=transient protection, 4=interference blanking

acids and bases are not part of the test

Order guide

Selection table Equipment ↓	Order code •	HRT 96K/R-1680-1200-25 Part no. 50025132	HRT 96K/R-1690-1200-25 Part no. 50025131	HRT 96M/R-1680-1200-25 Part no. 50080076	HRT 96M/R-1690-1200-25 Part no. 50080075	HRT 96K/R-1689-1200-25 Part no. 50081261	
Housing	metal			•	•		
	plastic	•	•			•	
Light source	infrared light (1200 mm)		٠	٠	٠	٠	
Connection	terminals	•	٠	٠	٠	٠	
	without screwed cable gland					٠	
Features	switching delay		•		•		
	UL homologation			•	٠		

Infrared light

100 ... 1800mm see tables 150 ... 1200mm LED (modulated light) 880 nm (infrared)

20Hz 25ms $\leq 200 \, ms$

20 ... 230VAC, 50/60Hz 20 ... 230VDC ≤ 1.5VA relay, 1 change-over contact break-contact/make-contact 250VAC/DC 250VAC, 3A/30VDC, 3A 750VA, cosφ=1

ready reflection

Metal housing diecast zinc glass 380g terminals

Plastic housing polycarbonate plastic 150g terminals

-30°C ... +60°C/-40°C ... +70°C 1, 4 II, all-insulated IP 67, IP 69K IP 67 Exempt group (in acc. with EN 62471) IEC 60947-5-2

0 ... 10s (separately adjustable)

- 5) Rating voltage 250VAC

IP 69K test acc. to DIN 40050 part 9 simulated, high pressure cleaning conditions without the use of additives, 6)

▲ Leuze electronic

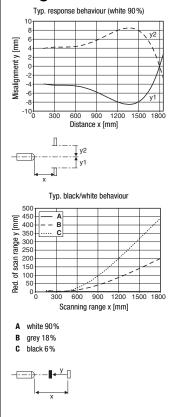
HRT 96

Tables

1	100		12	1200		18	
2	100	1100			1600		
3	100	1000		1350			
1	white 90%						
2	grey 18%						
3	black 6 %						

Scanning range [mm]

Diagrams



Remarks

- Approved purpose: This product may only be used by qualified personnel and must only be used for the approved purpose. This sensor is not a safety sensor and is not to be used for the protection of persons.
- With the set scanning . range, a tolerance of the upper scanning range limit is possible depending on the reflection properties of the material surface.

Typ. scanning range limit [mm]