

Technical data sheet Throughbeam photoelectric sensor

Part no.: 50144557

LE328/4P-200-M12



Contents

- Technical data
- Dimensioned drawings
- Electrical connection
- Diagrams
- Operation and display
- Suitable transmitters
- Part number code
- Notes
- Further information
- Accessories







Technical data



Basic data

Series	328
Operating principle	Throughbeam principle
Device type	Receiver

Optical data

Operating range	Guaranteed operating range
Operating range	0 10 m
Operating range limit	Typical operating range
Operating range limit	0 15 m

Electrical data

Protective circuit	Polarity reversal protection
	Short circuit protected
Doufousson and date	
Performance data	
Supply voltage U _B	10 30 V, DC, Incl. residual ripple
Residual ripple	0 15 %, From U _B

Outputs

Open-circuit current

Number of digital switching outputs 2 Piece(s)

Switching outputs	
Voltage type	DC
Switching current, max.	100 mA
Switching voltage	high: ≥(U _B -2V)
	Low: ≤2V

0 ... 15 mA

Switching output 1

Assignment	Connection 1, pin 4
Switching element	Transistor, PNP
Switching principle	Light switching

Switching output 2

o mitoring o arbat =		
Assignment	Connection 1, pin 2	
Switching element	Transistor, PNP	
Switching principle	Dark switching	

Timing

Switching frequency	500 Hz	
Response time	1 ms	
Readiness delay	300 ms	

Connection

Connection 1	
Function	Signal OUT
	Voltage supply
Type of connection	Cable with connector
Cable length	200 mm
Sheathing material	PUR
Cable color	Black
Number of conductors	4 -wire
Wire cross section	0.2 mm ²
Thread size	M12
Туре	Male
Material	Plastic
No. of pins	4 -pin
Encoding	A-coded

Mechanical data

Thread size	M18 x 1 mm
Dimension (Ø x L)	18 mm x 46 mm
Housing material	Plastic
	Stainless steel
Stainless steel housing	V2A
Plastic housing	ABS
Lens cover material	Plastic
Net weight	20 g
Housing color	Black
	Silver

Operation and display

Type of display	LED
Number of LEDs	1 Piece(s)

Environmental data

Ambient temperature, operation	-40 60 °C
Ambient temperature, storage	-40 70 °C

Certifications

Degree of protection	IP 67
Protection class	III
Certifications	c UL US
Standards applied	IEC 60947-5-2

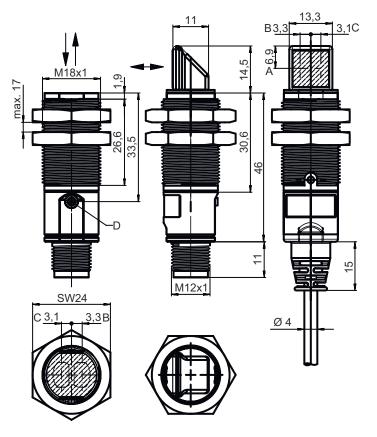
Classification

85365019
27270901
27270901
27270901
27270901
27270901
EC002716
EC002716
EC002716

Dimensioned drawings

Leuze

All dimensions in millimeters



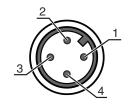
- Vertical position of the optical axis
- Optical axis (transmitter)
- Optical axis (receiver)
- Indicator diode

Electrical connection

Connection 1

Function	Signal OUT
	Voltage supply
Type of connection	Cable with connector
Cable length	200 mm
Sheathing material	PUR
Cable color	Black
Number of conductors	4 -wire
Wire cross section	0.2 mm ²
Thread size	M12
Туре	Male
Material	Plastic
No. of pins	4 -pin
Encoding	A-coded

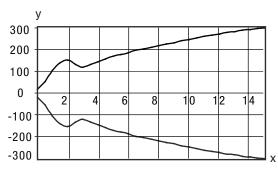
Pin	Pin assignment Pin assignment
1	V+
2	OUT 2
3	GND
4	OUT 1



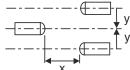
Diagrams



Typ. response behavior



- x Distance [m]
- y Misalignment [mm]



Operation and display

LED	Display	Meaning
1	Green, continuous light	Operational readiness
	Yellow, continuous light	Light path free
	Yellow, flashing	No function reserve

Suitable transmitters

Part no.	Designation	Article	Description
50144556	LS328I/9D-200-M12	Throughbeam photoelectric sensor transmitter	Special version: Deactivation input Operating range limit: 0 23 m Light source: LED, Infrared Supply voltage: DC Deactivation inputs: 2 Piece(s) Connection: Cable with connector, 200 mm, M12, Plastic, 4 -wire, 4 -pin

Part number code

Part designation: XXX328BY-AAAF.BB/CC-DDD

XXX328	Operating principle PRK: retro-reflective photoelectric sensor with polarization filter ET: energetic diffuse reflection sensor FT: diffuse reflection sensor with fading LE: throughbeam photoelectric sensor receiver LS: throughbeam photoelectric sensor transmitter
Y	Light type n/a: red light I: infrared light
AAAF	Preset range (optional) n/a: operating range acc. to data sheet xxxF: preset range [mm]
ВВ	Equipment n/a: axial optics W: 90° angular optics 3: teach-in via button

Part number code



CC Switching output / function (OUT1 = pin 4, OUT2 = pin 2):
4: PNP transistor output, light switching
P: PNP transistor output, dark switching

2: NPN transistor output, light switching N: NPN transistor output, dark switching

9: input for transmitter deactivation (deactivation with HIGH signal) D: input for transmitter deactivation (deactivation with LOW signal)

X: pin not used

DDD Electrical connection

n/a: cable, standard length 2000 mm, 4-wire

M12: M12 connector, 4-pin (plug)

Note



🖔 A list with all available device types can be found on the Leuze website at www.leuze.com.

Notes



Observe intended use!



- \$ This product is not a safety sensor and is not intended as personnel protection.
- ♥ The product may only be put into operation by competent persons.
- \$ Only use the product in accordance with its intended use.

For UL applications:



- \$ For UL applications, use is only permitted in Class 2 circuits in accordance with the NEC (National Electric Code).
- These proximity switches shall be used with UL Listed Cable assemblies rated 30V, 0.5A min, in the field installation, or equivalent (categories: CYJV/ CYJV7 or PVVA/PVVA7)

Further information

• Sum of the output currents for both outputs, 50 mA for ambient temperatures > 40 $^{\circ}$ C

Accessories

Connection technology - Connection cables

	0,		
Part no.	Designation	Article	Description
50130652	KD U-M12-4A-V1- 050	Connection cable	Connection 1: Connector, M12, Axial, Female, A-coded, 4 -pin Connection 2: Open end Shielded: No Cable length: 5,000 mm Sheathing material: PVC

Accessories



Part no.	Designation	Article	Description
50130690	KD U-M12-4W-V1- 050	Connection cable	Connection 1: Connector, M12, Angled, Female, A-coded, 4 -pin Connection 2: Open end Shielded: No Cable length: 5,000 mm Sheathing material: PVC

Mounting technology - Mounting brackets

	Part no.	Designation	Article	Description
0	50113548	BT D18M.5	Mounting bracket	Diameter, inner: 18 mm Design of mounting device: Angle, L-shape Fastening, at system: Through-hole mounting Mounting bracket, at device: Screw type Type of mounting device: Rigid Material: Stainless steel

Mounting technology - Rod mounts

	Part no.	Designation	Article	Description
Of:	50117490	BTU D18M-D12	Mounting system	Design of mounting device: Mounting system Fastening, at system: Through-hole mounting Mounting bracket, at device: Screw type Type of mounting device: Clampable, Adjustable, Turning, 360° Material: Metal

Mounting technology - Other

	Part no.	Designation	Article	Description
00	50126631 **	BT 328M	Fastening	Design of mounting device: Mounting clamp Fastening, at system: For 18 mm rod, Through-hole mounting Mounting bracket, at device: Screw type Type of mounting device: Turning, 360° Material: Stainless steel

^{**} Included in delivery contents

🖔 A list with all available accessories can be found on the Leuze website in the Download tab of the article detailed page.