

# **Technical data sheet** Diffuse sensor with background

# Part no.: 50129381 HT3C.S/4P-200-M12



The Sensor People In der Braike 1, 73277 Owen

Leuze electronic GmbH + Co. KG info@leuze.com • www.leuze.com

Phone: +49 7021 573-0 • Fax: +49 7021 573-199

We reserve the right to make technical changes eng • 2021-01-20

3C

Diffuse reflection principle with back-

ground suppression

Small light spot (S)

Detection of small parts

# **Technical data**

# Leuze

#### **Basic data**

Series **Operating principle** 

#### Application

**Special version** 

Special version

#### **Optical data**

Black-white error	< 10% up to 100 mm			
Operating range	Guaranteed operating range			
Operating range, white 90%	0.005 0.2 m			
Operating range, gray 18%	0.01 0.15 m			
Operating range, black 6%	0.015 0.12 m			
Operating range limit	Typical operating range			
Operating range limit	0.005 0.2 m			
Adjustment range	15 200 mm			
Light source	LED, Red			
LED light wavelength	650 nm			
LED group	Exempt group (in acc. with EN 62471)			
Transmitted-signal shape	Pulsed			

#### **Electrical data**

**Protective circuit** 

Performance Supply voltage Polarity reversal protection Short circuit protected

Performance data	
Supply voltage U <sub>B</sub>	10 30 V, DC, Incl. residual ripple
Residual ripple	0 15 %, From U <sub>B</sub>
Open-circuit current	0 15 mA

#### Outputs

Number of digital switching outputs 2 Piece(s)

Switching outputs	
Voltage type	DC
Switching current, max.	100 mA
Switching voltage	high: ≥(U <sub>B</sub> -2V)
	Low: ≤2V

	Switching output 1	
	Assignment	Connection 1, pin 4
	Switching element	Transistor, PNP
	Switching principle	Light switching
	Switching output 2	
	Assignment	Connection 1, pin 2
	Switching element	Transistor, PNP
	Switching principle	Dark switching
ning	q	

#### Timing

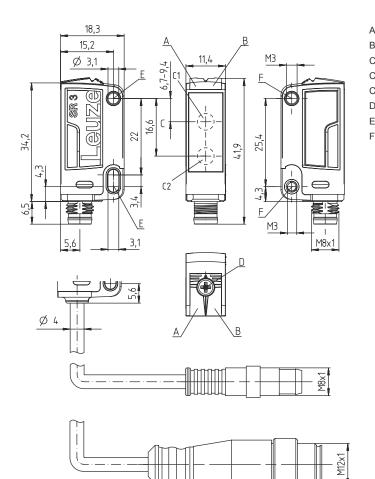
Switching frequency	1,000 Hz
Response time	0.5 ms
Readiness delay	300 ms
Response jitter	166 µs

Connection 1			
Function	Signal OUT		
	Voltage supply		
Type of connection	Cable with connector		
Cable length	200 mm		
Sheathing material	PUR		
Cable color	Black		
Wire cross section	0.2 mm²		
Thread size	M12		
Туре	Male Metal		
Material			
No. of pins	4 -pin		
Encoding	A-coded		
Mechanical data			
Dimension (W x H x L)	11.4 mm x 34.2 mm x 18.3 mm		
Housing material	Plastic		
Plastic housing	PC-ABS		
Lens cover material	Plastic / PMMA		
Net weight	20 g		
Housing color	Red		
Type of fastening	Through-hole mounting		
	Via optional mounting device		
Compatibility of materials	ECOLAB		
Operation and display			
Type of display	LED		
Number of LEDs	2 Piece(s)		
Operational controls	Multiturn potentiometer		
Function of the operational control	Range adjustment		
Environmental data			
Ambient temperature, operation	-40 60 °C		
Ambient temperature, storage	-40 70 °C		
Certifications			
Degree of protection	IP 67		
	IP 69K		
Protection class	III		
Certifications	c UL US		
Standards applied	IEC 60947-5-2		
Classification			
Customs tariff number	85365019		
eCl@ss 5.1.4	27270904		
eCl@ss 8.0	27270904		
eCl@ss 9.0	27270904		
eCl@ss 10.0	27270904		
eCl@ss 11.0	27270904		
ETIM 5.0	EC002719		
ETIM 6.0	EC002719		
	L0002719		
ETIM 7.0	EC002719		

# **Dimensioned drawings**

Leuze

All dimensions in millimeters



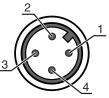
- Green LED А
- Yellow LED В
- С Optical axis
- C1 Receiver
- C2 Transmitter D
- Multiturn potentiometer Е Mounting sleeve (standard)
- Threaded sleeve (3C.B series)

#### **Connection 1**

Function	Signal OUT Voltage supply	
Type of connection	Cable with connector	
Cable length	200 mm	
Sheathing material	PUR	
Cable color	Black	
Wire cross section	0.2 mm <sup>2</sup>	
Thread size	M12	
Туре	Male	
Material	Metal	
No. of pins	4 -pin	
Encoding	A-coded	

#### Pin Pin assignment

1	V+		
2	OUT 2		
3	GND		
4	OUT 1		



The Sensor People In der Braike 1, 73277 Owen

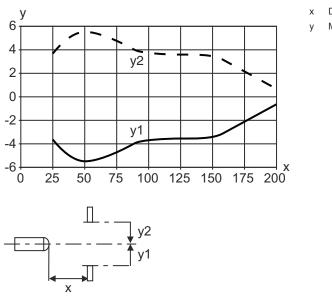
Leuze electronic GmbH + Co. KG info@leuze.com • www.leuze.com

Phone: +49 7021 573-0 • Fax: +49 7021 573-199

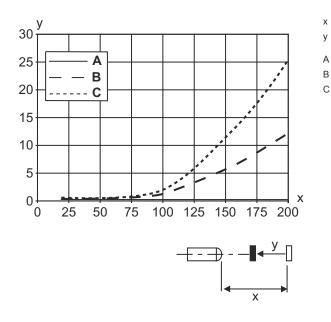
We reserve the right to make technical changes eng • 2021-01-20

#### **Diagrams**

#### Typ. response behavior (white 90%)



Typ. black/white behavior



# **Operation and display**

LED	Display	Meaning
1	Green, continuous light	Operational readiness
2	Yellow, continuous light	Object detected

Range [mm]

White 90%

Gray 18%

Black 6%

Reduction of range [mm]

Leuze

## Part number code



Part designation: AAA 3C d EE-f.GG H/i J-K

AAA3C	Operating principle / construction HT3C: diffuse reflection sensor with background suppression LS3C: throughbeam photoelectric sensor transmitter LE3C: throughbeam photoelectric sensor receiver PRK3C: retro-reflective photoelectric sensor with polarization filter
d	Light type n/a: red light l: infrared light
EE	Light source n/a: LED L1: laser class 1 L2: laser class 2
f	Preset range (optional) n/a: operating range acc. to data sheet xxxF: preset range [mm]
GG	Equipment n/a: standard A: autocollimation principle (single lens) for positioning tasks B: housing model with two M3 threaded sleeves, brass F: permanently set range L: long light spot S: small light spot T: autocollimation principle (single lens) for highly transparent bottles without tracking TT: autocollimation principle (single lens) for highly transparent bottles with tracking V: V-optics XL: extra long light spot X: extra long light spot
н	Operating range adjustment n/a with HT: range adjustable via 8-turn potentiometer n/a with retro-reflective photoelectric sensors (PRK): operating range not adjustable 1: 270° potentiometer 3: teach-in via button 6: auto-teach
ī	Switching output/function OUT 1/IN: Pin 4 or black conductor 2: NPN transistor output, light switching N: NPN transistor output, dark switching 4: PNP transistor output, light switching P: PNP transistor output, dark switching 6: push-pull switching output, PNP light switching, NPN dark switching G: push-pull switching output, PNP dark switching, NPN light switching L: IO-Link interface (SIO mode: PNP light switching, NPN dark switching) 8: activation input (activation with high signal) X: pin not used 1: IO-Link / light switching (NPN) / dark switching (PNP)
J	Switching output / function OUT 2/IN: pin 2 or white conductor         2: NPN transistor output, light switching         N: NPN transistor output, dark switching         4: PNP transistor output, light switching         P: PNP transistor output, dark switching         6: push-pull switching output, PNP light switching, NPN dark switching         G: push-pull switching output, PNP dark switching, NPN light switching         W: warning output         X: pin not used         8: activation input (activation with high signal)         9: deactivation input (deactivation with high signal)         T: teach-in via cable
κ	Electrical connection n/a: cable, standard length 2000 mm, 4-wire 5000: cable, standard length 5000 mm, 4-wire M8: M8 connector, 4-pin (plug) M8.3: M8 connector, 3-pin (plug) 200-M8: cable, length 200 mm with M8 connector, 4-pin, axial (plug) 200-M8.3: cable, length 200 mm with M8 connector, 3-pin, axial (plug) 200-M12: cable, length 200 mm with M12 connector, 4-pin, axial (plug)
Note	

# 6

5/7

## Notes



#### Observe intended use!

✤ This product is not a safety sensor and is not intended as personnel protection.

b The product may only be put into operation by competent persons.



For UL applications:

b For UL applications, use is only permitted in Class 2 circuits in accordance with the NEC (National Electric Code).

These proximity switches shall be used with UL Listed Cable assemblies rated 30V, 0.5A min, in the field installation, or equivalent (categories: CYJV/ CYJV7 or PVVA/PVVA7)

# **Further information**

- Light source: Average life expectancy 100,000 h at an ambient temperature of 25 °C
- · Response time: For short decay times, an ohmic load of approx. 5 kOhm is recommended
- Sum of the output currents for both outputs, 50 mA for ambient temperatures > 40 °C

### Accessories

#### Connection technology - Connection cables

	Part no.	Designation	Article	Description
W	50130652	KD U-M12-4A-V1- 050	Connection cable	Connection 1: Connector, M12, Axial, Female, A-coded, 4 -pin Connection 2: Open end Shielded: No Cable length: 5,000 mm Sheathing material: PVC
Ŵ	50130690	KD U-M12-4W-V1- 050	Connection cable	Connection 1: Connector, M12, Angled, Female, A-coded, 4 -pin Connection 2: Open end Shielded: No Cable length: 5,000 mm Sheathing material: PVC

#### Mounting technology - Mounting brackets

Pa	art no.	Designation	Article	Description
50	0060511	BT 3		Design of mounting device: Angle, L-shape Fastening, at system: Through-hole mounting Mounting bracket, at device: Screw type Type of mounting device: Rigid Material: Metal

Leuze

## Accessories



# Mounting technology - Rod mounts

	Part no.	Designation	Article	Description
j.	50117255	BTU 200M-D12	Mounting system	Design of mounting device: Mounting system Fastening, at system: For 12 mm rod, Sheet-metal mounting Mounting bracket, at device: Screw type, Suited for M3 screws Type of mounting device: Clampable, Adjustable, Turning, 360° Material: Metal



A list with all available accessories can be found on the Leuze website in the Download tab of the article detailed page.