
Leuze

Technical data sheet Light curtain receiver Part no.: 50119735 CML720i-R05-1680.A/L-M12



The Sensor People In der Braike 1, 73277 Owen

Leuze electronic GmbH + Co. KG info@leuze.com • www.leuze.com

Phone: +49 7021 573-0 • Fax: +49 7021 573-199

Technical data

Leuze

COM2

720 Theorem the companies in the
Throughbeam principle Receiver
2x BT-NC sliding block
Object measurement
Object measurement
Crossed-beam scanning
Diagonal-beam scanning
Parallel-beam scanning
Guaranteed operating range
0.1 3.5 m
Typical operating range
0.1 4.5 m
1,680 mm
336 Piece(s)
5 mm
10
10 mm
Polarity reversal protection
Short circuit protected
Transient protection
18 30 V, DC
0 15 %, From U _B
0 350 mA, The specified values refer to the entire package consisting of trans mitter and receiver.
100 mA
6.000 Ω
4 Piece(s)
Inputs/outputs selectable
DC
Тур. U _в / 0 V
DC
high: ≥6V
low: ≤4V
0 1 ms
400 ms
400 ms 10.48 ms
10.48 ms

	COM2
Specification	V1.0.1
	V1.1
Min. cycle time	COM2 = 2.3 ms
Service interface	
Туре	IO-Link
IO-Link	
Function	Configuration via software
	Service
Connection	
Number of connections	2 Piece(s)
Plug outlet	Axial
Connection 1	
Function	Configuration interface
	Signal IN
	Signal OUT
	Voltage supply
Type of connection	Connector
Thread size	M12
Туре	Male
Material	Metal
No. of pins	8 -pin
Encoding	A-coded
Connection 2	
Function	Connection to transmitter
Type of connection	Connector
Thread size	M12
Туре	Female
Material	Metal
No. of pins	5 -pin
Encoding	A-coded
Mechanical data	
Design	Cubic
Dimension (W x H x L)	29 mm x 35.4 mm x 1,755 mm
Housing material	Metal
Metal housing	Aluminum
Lens cover material	Plastic
Net weight	1,800 g
Housing color	Silver
Type of fastening	Groove mounting
.,,	Via optional mounting device
Operation and display	
Type of display	LED OLED display
	OLED display
Number of LEDs	2 Piece(s)
	Software
Type of configuration	Ta a ala lia
	Teach-in
Type of configuration Operational controls	Membrane keyboard
Operational controls	

IO-Link COM mode

Leuze electronic GmbH + Co. KG info@leuze.com • www.leuze.com

Technical data

Leuze

Certifications

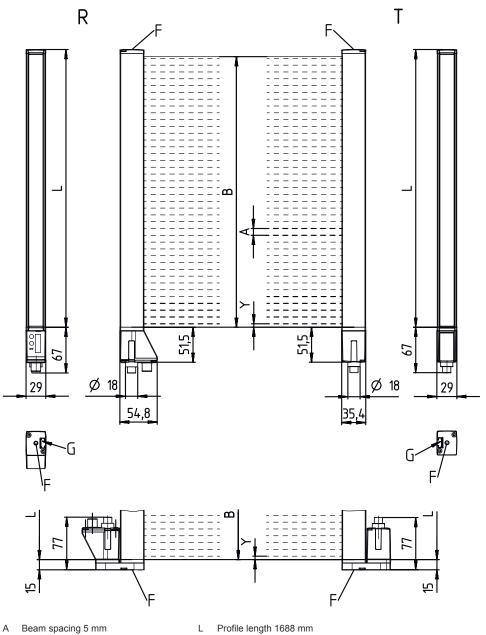
IP 65
III
c CSA US
IEC 60947-5-2

Classification

Customs tariff number	90314990
eCl@ss 5.1.4	27270910
eCl@ss 8.0	27270910
eCl@ss 9.0	27270910
eCl@ss 10.0	27270910
eCl@ss 11.0	27270910
ETIM 5.0	EC002549
ETIM 6.0	EC002549
ETIM 7.0	EC002549
i@ss 9.0 i@ss 10.0 i@ss 11.0 iM 5.0 iM 6.0	27270910 27270910 27270910 EC002549 EC002549

Dimensioned drawings

All dimensions in millimeters

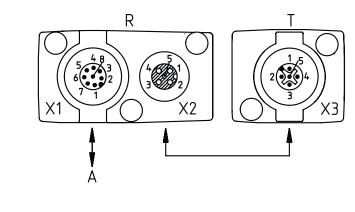


- Beam spacing 5 mm А
- В Measurement field length 1680 mm
- F M6 thread G Fastening groove
- Transmitter Т
- R Receiver
- 2.5 mm Υ



Dimensioned drawings





A PWR / SW IN / OUT

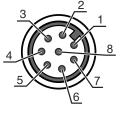
Electrical connection

Connection 1

Function	Configuration interface
	Signal IN
	Signal OUT
	Voltage supply
Type of connection	Connector
Thread size	M12
Туре	Male
Material	Metal
No. of pins	8 -pin
Encoding	A-coded

Pin Pin assignment

1	V+
2	IO1
3	GND
4	IO-Link
5	102
6	103
7	104
8	GND



Connection 2

Function	Connection to transmitter
Type of connection	Connector
Thread size	M12
Туре	Female
Material	Metal
No. of pins	5 -pin
Encoding	A-coded

Pin Pin assignment

1	FE/SHIELD
2	V+
3	GND
4	RS 485 Tx+
5	RS 485 Tx-



Operation and display

LED Display Meaning 1 Green, continuous light Green, flashing Operational readiness	-		
	LED	Display	Meaning
Green, flashing Teach / error	1	Green, continuous light	Operational readiness
		Green, flashing	Teach / error
2 Yellow, continuous light Light path free, with function reserve	2	Yellow, continuous light	Light path free, with function reserve
Yellow, flashing No function reserve		Yellow, flashing	No function reserve
Off Object detected		Off	Object detected

Suitable transmitters

 Part no.	Designation	Article	Description
50119388	CML720i-T05- 1680.A-M12	Light curtain transmitter	Operating range: 0.1 3.5 m Connection: Connector, M12, Axial, 5 -pin

Part number code

Part designation: CML7XXi-YZZ-AAAA.BCCCDDD-EEEFFF

CML	Operating principle Measuring light curtain
7XXi	Series 720i: 720i series 730i: 730i series
Y	Device type T: transmitter R: receiver
22	Beam spacing 05: 5 mm 10: 10 mm 20: 20 mm 40: 40 mm
AAAA	Measurement field length [mm], dependent on beam spacing
В	Equipment A: connector outlet, axial R: rear connector outlet
ccc	Interface L: IO-Link /CN: CANopen /PB: PROFIBUS /PN: PROFINET /CV: Analog current and voltage output /D3: RS 485 Modbus
DDD	Special equipment -PS: Power Setting
EEE	Electrical connection M12: M12 connector
FFF	-EX: Explosion protection
Note	
A list wi	th all available device types can be found on the Leuze website at www.leuze.com.

Leuze

Notes



Observe intended use!

✤ This product is not a safety sensor and is not intended as personnel protection.

 $\ensuremath{^{\ensuremath{\Downarrow}}}$ The product may only be put into operation by competent persons.

 $\ensuremath{^{\ensuremath{\Downarrow}}}$ Only use the product in accordance with its intended use.

	For UL applications:
A	 For UL applications, use is only permitted in Class 2 circuits in accordance with the NEC (National Electric Code). These proximity switches shall be used with UL Listed Cable assemblies rated 30V, 0.5A min, in the field installation, or equivalent (categories: CYJV/ CYJV7 or PVVA/PVVA7)

Accessories

Connection technology - Connection cables

 Part no.	Designation	Article	Description
50135128	KD S-M12-8A-P1-050	Connection cable	Connection 1: Connector, M12, Axial, Female, A-coded, 8 -pin Connection 2: Open end Shielded: Yes Cable length: 5,000 mm Sheathing material: PUR

Connection technology - Interconnection cables

	Part no.	Designation	Article	Description
	50129781	KDS DN-M12-5A- M12-5A-P3-050	Interconnection cable	Suitable for interface: IO-Link, DeviceNet, CANopen Connection 1: Connector, M12, Axial, Female, A-coded, 5 -pin Connection 2: Connector, M12, Axial, Male, A-coded, 5 -pin Shielded: Yes Cable length: 5,000 mm Sheathing material: PUR

Mounting technology - Mounting brackets

	Part no.	Designation	Article	Description
1 + 1 + + + + + + + + + + + + + + + + +	50142900	BT 700M.5-2SET	Mounting device set	Design of mounting device: Bracket mounting Fastening, at system: Through-hole mounting, T slotted hole Mounting bracket, at device: Screw type, Sliding block Type of mounting device: Rigid Material: Steel

Leuze

Accessories



Mounting technology - Swivel mounts

	Part no.	Designation	Article	Description
ęę.	429046	BT-2R1	Mounting bracket set	Fastening, at system: Through-hole mounting Mounting bracket, at device: Clampable Type of mounting device: Turning, 360° Material: Metal, Plastic

Configuration devices

 Part no.	Designation	Article	Description
50121098	SET MD12-US2-IL1.1 + Zub.	Diagnostics set	Interface: USB Connections: 2 Piece(s) Degree of protection: IP 20

Services

 Part no.	Designation	Article	Description
S981001	CS10-S-110	Start-up support	Details: Performed at location of customer's choosing, duration: max. 10 hours. Conditions: Devices and connection cables are already mounted, price not including travel costs and, if applicable, accommodation expenses. Restrictions: No mechanical (mounting) and electrical (wiring) work performed, no changes (attachments, wiring, programming) to third-party components in the nearby environment.
S981005	CS10-T-110	Product training	Details: Location and content to be agreed upon, duration: max. 10 hours. Conditions: Price not including travel costs and, if applicable, accommodation expenses. Restrictions: Travel costs and accommodation expenses charged separately and according to expenditure.

Note

& A list with all available accessories can be found on the Leuze website in the Download tab of the article detailed page.