


Technical data sheet Light curtain receiver Part no.: 50123184 CML730i-R20-1590.A/PB-M12



The Sensor People In der Braike 1, 73277 Owen

Leuze electronic GmbH + Co. KG info@leuze.com • www.leuze.com

Phone: +49 7021 573-0 • Fax: +49 7021 573-199

Technical data

Leuze

Basic data

Basic data		
Series	730	
Operating principle	Throughbeam principle	
Device type	Receiver	
Contains	2x BT-NC sliding block	
Application	Detection of transparent objects	
	Object measurement	
Special version		
Special version	Crossed-beam scanning	
	Diagonal-beam scanning	
	Parallel-beam scanning	
Ontical data		
Optical data		
Operating range	Guaranteed operating range	
Operating range	0.3 9.5 m	
Operating range, transparent media	0.3 3.5 m	
Operating range limit	Typical operating range	
Operating range limit	0.2 12 m	
Measurement field length	1,590 mm	
Number of beams	80 Piece(s)	
Beam spacing	20 mm	
Measurement data		
Measurement data		
Minimum object diameter	30 mm	
Electrical data		
Protective circuit	Polarity reversal protection	
	Short circuit protected	
	Transient protection	
Performance data		
Supply voltage U _B	18 30 V, DC	
Residual ripple	0 15 %, From U _B	
Open-circuit current	$0 \dots 350 \text{ mA}$, The specified values refer	
	to the entire package consisting of trans-	
	mitter and receiver.	
Inputs/outputs soloctable		
Inputs/outputs selectable Output current, max.	100 mA	
Input resistance	6,000 Ω	
Number of inputs/outputs selectable		
Type	Inputs/outputs selectable	
Voltage type, outputs	DC	
Switching voltage, outputs	Typ. U _B / 0 V	
Voltage type, inputs	DC high: ≥6V	
Switching voltage, inputs	nign: ≥ov Iow: ≤4V	
	10W. 24V	
Input/output 1		
Activation/disable delay	1 ms	
······,		
Timing		
Cycle time	1 ms	
Response time per beam	10 µs	
Interface		
Туре	PROFIBUS DP	

	Process
ervice interface	
vpe	IO-Link
IO-Link Function	Configuration via activara
Function	Configuration via software
	Service
onnection	
umber of connections	2 Piece(s)
lug outlet	Axial
Connection 1	
Function	Configuration interface
	Connection to transmitter
	Signal IN
	Signal OUT
	Voltage supply
Type of connection	Connector
Thread size	M12
Туре	Male
Material	Metal
No. of pins	8 -pin
Encoding	A-coded
Litounig	7.0000
Connection 2	
Function	BUS IN
	BUS OUT
Type of connection	Connector
Thread size	M12
Туре	Female
Material	Metal
No. of pins	5 -pin
Encoding	B-coded
echanical data	
esign	Cubic
vimension (W x H x L)	29 mm x 35.4 mm x 1,675 mm
ousing material	Metal
etal housing	Aluminum
	Plastic
•	Plasm
ens cover material	
ens cover material et weight	1,750 g
ens cover material et weight ousing color	1,750 g Silver
ens cover material let weight lousing color	1,750 g Silver Groove mounting
ens cover material et weight ousing color	1,750 g Silver
ens cover material et weight ousing color ype of fastening	1,750 g Silver Groove mounting
ens cover material et weight ousing color ype of fastening Operation and display	1,750 g Silver Groove mounting
ens cover material let weight ousing color ype of fastening Operation and display	1,750 g Silver Groove mounting Via optional mounting device
ens cover material let weight lousing color ype of fastening Operation and display ype of display	1,750 g Silver Groove mounting Via optional mounting device
ens cover material let weight lousing color ype of fastening operation and display ype of display umber of LEDs	1,750 g Silver Groove mounting Via optional mounting device LED OLED display
ens cover material let weight lousing color ype of fastening operation and display ype of display umber of LEDs	1,750 g Silver Groove mounting Via optional mounting device LED OLED display 2 Piece(s)
ens cover material let weight lousing color ype of fastening Operation and display ype of display umber of LEDs ype of configuration	1,750 g Silver Groove mounting Via optional mounting device
All focusing Lens cover material let weight lousing color ype of fastening Operation and display ype of display lumber of LEDs ype of configuration Operational controls Environmental data	1,750 g Silver Groove mounting Via optional mounting device LED LED ULED display 2 Piece(s) Software Teach-in
ens cover material let weight lousing color ype of fastening Operation and display ype of display lumber of LEDs ype of configuration Operational controls	1,750 g Silver Groove mounting Via optional mounting device LED OLED display 2 Piece(s) Software Teach-in Membrane keyboard

Technical data

Leuze

Certifications

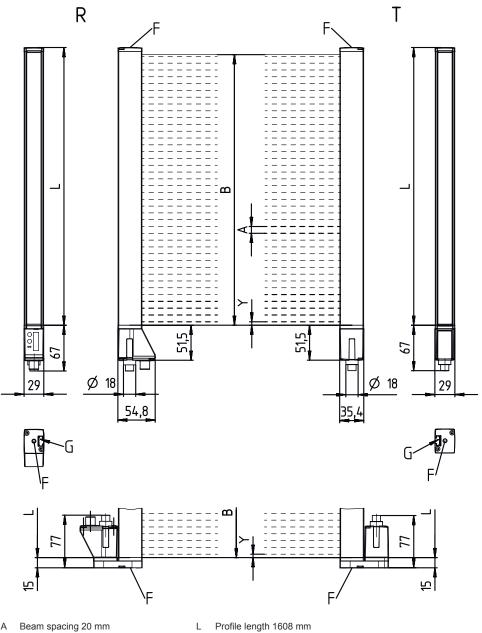
Degree of protection	IP 65
Protection class	III
Certifications	c CSA US
Standards applied	IEC 60947-5-2

Classification

Customs tariff number	90314990
eCl@ss 5.1.4	27270910
eCl@ss 8.0	27270910
eCl@ss 9.0	27270910
eCl@ss 10.0	27270910
eCl@ss 11.0	27270910
ETIM 5.0	EC002549
ETIM 6.0	EC002549
ETIM 7.0	EC002549
Cl@ss 10.0 Cl@ss 11.0 FIM 5.0 FIM 6.0	27270910 27270910 EC002549 EC002549

Dimensioned drawings

All dimensions in millimeters

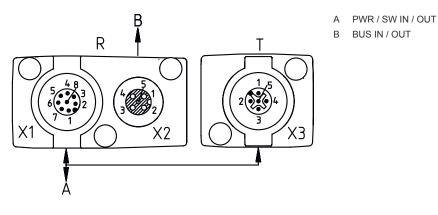


- Beam spacing 20 mm А
- В Measurement field length 1590 mm
- F M6 thread G Fastening groove
- Transmitter Т
- R Receiver
- 5 mm Υ



Dimensioned drawings





Electrical connection

Connection 1

Function	Configuration interface
	Connection to transmitter
	Signal IN
	Signal OUT
	Voltage supply
Type of connection	Connector
Thread size	M12
Туре	Male
Material	Metal
No. of pins	8 -pin
Encoding	A-coded

Pin Pin assignment

1	V+		
2	I/O 1		
3	GND		
4	IO-Link		
5	I/O 2		
6	RS 485 Tx+		
7	RS 485 Tx+		
8	FE/SHIELD		



Function	BUS IN
	BUS OUT
Type of connection	Connector
Thread size	M12
Туре	Female
Material	Metal
No. of pins	5 -pin
Encoding	B-coded

Electrical connection

PinPin assignment1V+2Tx-3PB GND4Tx+5FE/SHIELD



LED	Display	Meaning
1	Green, continuous light	Operational readiness
	Green, flashing	Teach / error
2	Yellow, continuous light	Light path free, with function reserve
	Yellow, flashing	No function reserve
	Off	Object detected

Suitable transmitters

 Part no.	Designation	Article	Description
50118638	CML730i-T20- 1590.A-M12	Light curtain transmitter	Operating range: 0.3 9.5 m Connection: Connector, M12, Axial, 5 -pin

Part number code

Part designation: CML7XXi-YZZ-AAAA.BCCCDDD-EEEFFF

CML	Operating principle Measuring light curtain
7XXi	Series 720i: 720i series 730i: 730i series
Y	Device type T: transmitter R: receiver
22	Beam spacing 05: 5 mm 10: 10 mm 20: 20 mm 40: 40 mm
AAAA	Measurement field length [mm], dependent on beam spacing
В	Equipment A: connector outlet, axial R: rear connector outlet
ccc	Interface L: IO-Link /CN: CANopen /PB: PROFIBUS /PN: PROFINET /CV: Analog current and voltage output /D3: RS 485 Modbus





Part number code



DDD	Special equipment -PS: Power Setting
EEE	Electrical connection M12: M12 connector
FFF	-EX: Explosion protection
	Note
	Nole
A	t A list with all available device types can be found on the Leuze website at www.leuze.com.

Notes

Observe intended use!
Image: Second



For UL applications:

 For UL applications, use is only permitted in Class 2 circuits in accordance with the NEC (National Electric Code).
These proximity switches shall be used with UL Listed Cable assemblies rated 30V, 0.5A min, in the field installation, or equivalent (categories: CYJV/ CYJV7 or PVVA/PVVA7)

Accessories

Connection technology - Connection cables

 Part no.	Designation	Article	Description
50132079	KD U-M12-5A-V1- 050	Connection cable	Connection 1: Connector, M12, Axial, Female, A-coded, 5 -pin Connection 2: Open end Shielded: No Cable length: 5,000 mm Sheathing material: PVC

Connection technology - Y distribution cables

	Part no.	Designation	Article	Description
	50118183	K-Y1 M12A-5m- M12A-S-PUR	Interconnection cable	Connection 1: Connector, M12, Axial, Female, A-coded, 5 -pin Connection 2: Connector, M12, Axial, Male, A-coded, 5 -pin Connection 3: Connector, M12, Axial, Female, A-coded, 8 -pin Shielded: Yes Cable length fork 1: 5,000 mm Cable length fork 2: 150 mm Sheathing material: PUR

Accessories

Leuze

	Part no.	Designation	Article	Description
	50123265	K-YPB M12A-5m- M12A-S-PUR	Interconnection cable	Suitable for interface: PROFIBUS DP Connection 1: Connector, M12, Axial, Male, B-coded, 5 -pin Connection 2: Cable with connector, M12, Axial, Female, B-coded, 5 -pin Connection 3: Cable with connector, M12, Axial, Male, B-coded, 5 -pin Shielded: Yes Sheathing material: PUR

Mounting technology - Mounting brackets

	Part no.	Designation	Article	Description
1.1. 1.1	50142900	BT 700M.5-2SET	Mounting device set	Design of mounting device: Bracket mounting Fastening, at system: Through-hole mounting, T slotted hole Mounting bracket, at device: Screw type, Sliding block Type of mounting device: Rigid Material: Steel

Mounting technology - Swivel mounts

	Part no.	Designation	Article	Description
ęę.	429046	BT-2R1	Mounting bracket set	Fastening, at system: Through-hole mounting Mounting bracket, at device: Clampable Type of mounting device: Turning, 360° Material: Metal, Plastic

Configuration devices

	Part no.	Designation	Article	Description
165	50121098	SET MD12-US2-IL1.1 + Zub.	Diagnostics set	Interface: USB Connections: 2 Piece(s) Degree of protection: IP 20

Services

 Part no.	Designation	Article	Description
S981001	CS10-S-110	Start-up support	Details: Performed at location of customer's choosing, duration: max. 10 hours. Conditions: Devices and connection cables are already mounted, price not including travel costs and, if applicable, accommodation expenses. Restrictions: No mechanical (mounting) and electrical (wiring) work performed, no changes (attachments, wiring, programming) to third-party components in the nearby environment.
S981005	CS10-T-110	Product training	Details: Location and content to be agreed upon, duration: max. 10 hours. Conditions: Price not including travel costs and, if applicable, accommodation expenses. Restrictions: Travel costs and accommodation expenses charged separately and according to expenditure.

Accessories





♦ A list with all available accessories can be found on the Leuze website in the Download tab of the article detailed page.