# **Multicolor contrast scanner**







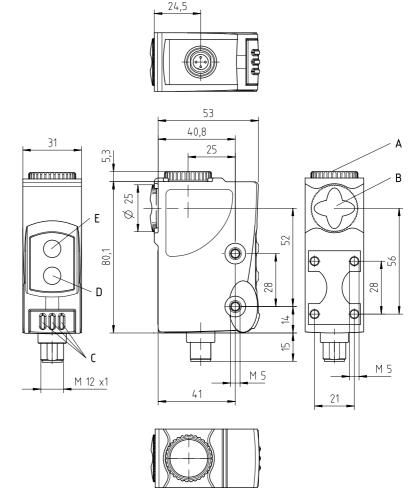






- Static teach-in
- RGB transmitter
- Response time 33 µs
- Switching frequency 15kHz
- Switchable pulse stretching

# Dimensioned drawing



- A Changeable optics (optical outlet on head)
- B Dummy cable gland (optical outlet on front)
- C Indicator LEDs
- D Teach button BKGD
- E Teach button MARK

# **Electrical connection**











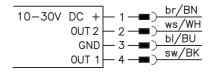


# **Accessories:**

(available separately)

- Cables with M12 connector (K-D ...)
- Interchangeable lens: Glass 9mm: OB-09.G-KRT21M (50127842) Glass 18mm: OB-18.G-KRT21M (50127843)

#### Connector, 4-pin



# **Specifications**

#### **Optical data**

Scanning range 1) 9mm ± 3mm (from front edge of lens) Light spot dimensions in RUN-Mode .5mm x 5mm (at a distance of 9mm) in Teach-Mode 1.5mm x 5mm (at a distance of 9mm) Optical outlet front or head (see dimensioned drawing) Light spot orientation Light source <sup>2)</sup> vertical (see dimensioned drawing) LEDs (red, green, blue) 630nm, 520nm, 465nm Wavelength

Timing of the sensor

15kHz Switching frequency Response time 33µs ≤300ms Delay before start-up Teach process Static 2-point

**Electrical data** 

Operating voltage U<sub>B</sub> <sup>3)</sup> Residual ripple 10 ... 30VDC (incl. residual ripple) in 2: NPN/GND if mark detected pin 2: NPN/GND if mark detected Output/function .../42... ≥ (U<sub>B</sub>-2V)/≤ 2V max. 100 mA Signal voltage high/low Output current Open-circuit current ≤ 25 mA

**Indicators** 

Green LED continuous light Green LED off Green LED flashing ready teach event active teaching error overload of the switching output Green LED quickly flashing Yellow LED continuous light

mark detected Orange LED continuous light pulse stretching active

Mechanical data

Housing Front mount M5, aluminum,

penetration depth max. 6mm, max. tightening torque = 2Nm M5, aluminum, Through-hole mounting penetration depth max. 6mm, max. tightening torque = 2Nm PMMA or glass

Optics cover Weight Connection type

90g M12 connector, 4-pin

**Environmental data** 

Ambient temp. (operation/storage) Protective circuit 4) -10°C ... +55°C / -20°C ... +70°C 2, 3 VDE safety class
Degree of protection Ш **IP 67** Light source exempt group (in acc. with EN 62471) IEC 60947-5-2 UL 508, C22.2 No.14-13 <sup>3) 5)</sup> Standards applied

**Options** 

Certifications

Pulse stretching 20ms, can be activated via keyboard

Scanning range: recommended range with performance reserve

Average life expectancy 100,000h at an ambient temperature of 25°C For UL applications: for use in class 2 circuits according to NEC only

2=polarity reversal protection, 3=short circuit protection for all transistor outputs
These sensors shall be used with UL Listed Cable assemblies rated 30V, 0.5A min, in the field installation, or equivalent (categories: CYJV/CYJV7 or PVVA/PVVA7)

### **Tables**

# **Diagrams**

# Remarks

#### Operate in accordance with intended use!

- This product is not a safety sensor and is not intended as personnel protection.
- ♦ The product may only be put into operation by competent persons. 
  \$\text{Only use the product in accordance with the intended use.}\$
- When using an angled plug, the cable outlet is towards the optical outlet on the front
- With glossy objects, the sensor is to be fastened at an inclination of approx. 5 ... 20° relative to the object surface.



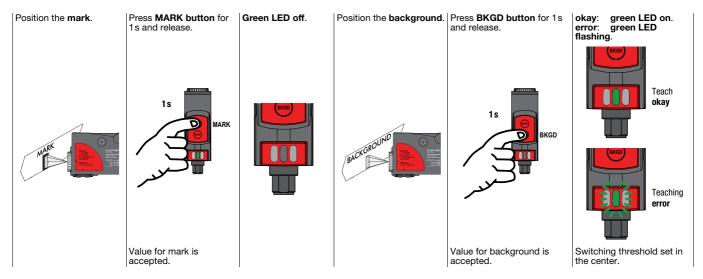
# **Multicolor contrast scanner**

# Order guide

Selection table			<b>1-09.PL3/42-M12</b> 50127841
Equipment <b>Ψ</b>		Order code →	<b>KRT21M-09.PL3</b> Part no. 5012784
Transmitter color	RGB (red, green, blue)		•
Optical outlet	front		
	head		•
Light spot orientation	vertical		•
Output (OUT 1)	PNP transistor output		•
	NPN transistor output		
Output (OUT 2)	PNP transistor output		
	NPN transistor output		•
Teach-in method	static 2-point		•
Response time / switching frequency	33 µs / 15 kHz		•
Options	pulse stretching of 20 ms can be activated by means of buttons		•

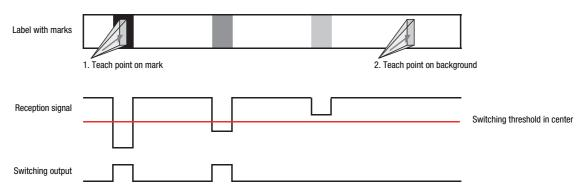
# Static 2-point teach

Suitable for manual positioning of the marks.



# Switching threshold diagram

Static 2-point teach

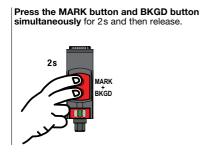


# **Pulse stretching option**

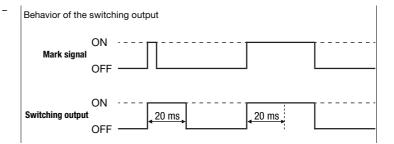
The pulse stretching function extends the duration of the output pulse (output active) to 20ms. This enables the detection of even very short switching pulses by the assigned control system.

Activation of the pulse stretching function is signaled by illumination of the orange LED.

#### Switching-on pulse stretching:

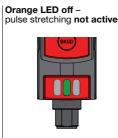


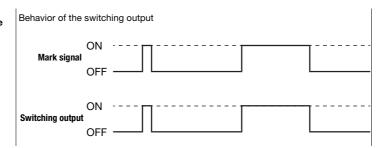




### Switching-off pulse stretching:







KRT21M ... - 02 2015/05