

# **Technical data sheet Smart camera**

Part no.: 50108990

LSIS 412i M45-W1



### Contents

- Technical data
- Dimensioned drawings
- Electrical connection
- Diagrams
- Operation and display
- Part number code
- Notes
- Accessories









### **Technical data**



#### Basic data

Series	LSIS 412i
Chip	CMOS

Functions	
Software functions	BLOB analysis (completeness monitoring)
	BLOB analysis (presence control)
	Dimension monitoring
	Focus adjustment
	Position determination

#### **Optical data**

Working range	75 10,000 mm
Light source	LED, White
Camera resolution, horizontal	752 px
Camera resolution, vertical	480 px
Focal length	16 mm
Chip size	1/3 in
Frame rate (images per second), max.	50 pieces per second
Electronic shutter speed	0.054 20 ms
Camera type	Monochrome

#### **Electrical data**

Performance data	
Supply voltage U <sub>B</sub>	18 30 V, DC
Power consumption, max.	10 W

### Inputs/outputs selectable

Number of inputs/outputs selectable	e 8 Piece(s)
Voltage type, outputs	DC
Switching voltage, outputs	Typ. U <sub>B</sub> / 0 V
Voltage type, inputs	DC
Switching voltage, inputs	Typ. U <sub>B</sub> / 0 V

### Interface

	iteriace	
T	уре	RS 232, Ethernet
	RS 232	
	Function	Process
	Ethernet	
	Function	Process
		Service

#### Connection

Connection 1	
Function	Configuration interface
	Data interface
	Service interface
Type of connection	Connector
Designation on device	SERVICE
Thread size	M12

Connection 2	
unction	Signal IN
	Signal OUT
	Voltage supply
Type of connection	Connector
Designation on device	PWR
Thread size	M12
Connection 3	
unction	Data interface
	Signal IN
	Signal OUT
Type of connection	Connector
Designation on device	BUS OUT
Thread size	M12
As also as to all all all a	

#### **Mechanical data**

Dimension (W x H x L)	75 mm x 55 mm x 113 mm
Housing material	Metal
Lens cover material	Glass
Net weight	500 g

### **Operation and display**

Type of configuration Via web browse
--------------------------------------

#### **Environmental data**

Ambient temperature, operation	0 +45 °C
Ambient temperature, storage	-20 +70 °C

#### Certifications

Degree of protection	IP 65
	IP 67
Certifications	c UL US
US patents	US 8,288,706 B

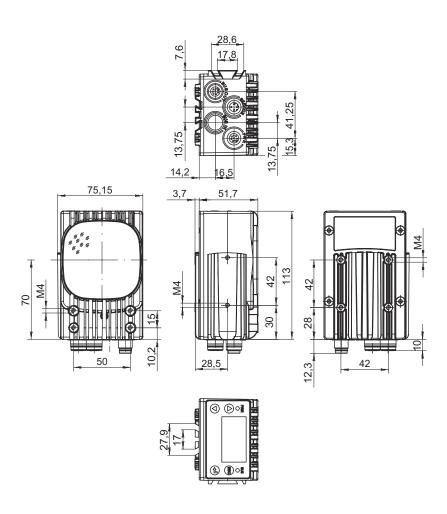
### Classification

Customs tariff number	90318020
eCl@ss 5.1.4	27310101
eCI@ss 8.0	27310101
eCI@ss 9.0	27310201
eCl@ss 10.0	27310101
eCl@ss 11.0	27310101
ETIM 5.0	EC002550
ETIM 6.0	EC002550
ETIM 7.0	EC002550

# **Dimensioned drawings**



All dimensions in millimeters

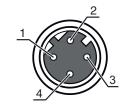


## **Electrical connection**

	Connection 1	SERVICE	
Function	Function	Configuration	
		Data interfess	

Function	Configuration interface
	Data interface
	Service interface
Type of connection	Connector
Thread size	M12
Туре	Female
Material	Metal
No. of pins	4 -pin
Encoding	D-coded

Pin	Pin assignment
1	TD+
2	RD+
3	TD-
4	RD-

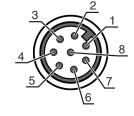


### **Electrical connection**



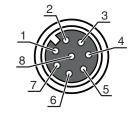
Connection 2	PWR
Function	Signal IN
	Signal OUT
	Voltage supply
Type of connection	Connector
Thread size	M12
Туре	Male
Material	Metal
No. of pins	8 -pin
Encoding	A-coded

Pin	Pin assignment
1	VIN
2	101
3	GND
4	102
5	103
6	104
7	n.c.
8	FE



Connection 3	BUS OUT	
Function	Data interface	
	Signal IN	
	Signal OUT	
Type of connection	Connector	
Thread size	M12	
Туре	Female	
Material	Metal	
No. of pins	8 -pin	
Encoding	A-coded	

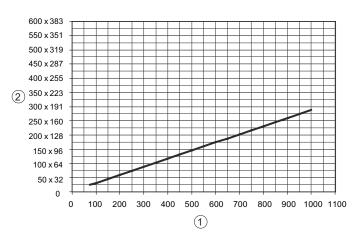
Pin	Pin assignment
1	IO5
2	106
3	GND
4	107
5	108
6	RS 232-RX
7	RS 232-TX
8	FE



### **Diagrams**



## Relationship between working distance and field of view size



- 1 Distance [mm]
- 2 Field of view: width x height [mm]

## **Operation and display**

LED	Display	Meaning
1 PWR	Off	No supply voltage
	Green, flashing	Device ok, initialization phase
	Green, continuous light	Device OK
	Orange, continuous light	Service operation
	Red, flashing	Device OK, warning set
	Red, continuous light	Device error
2 BUS	Off	No supply voltage
	Green, flashing	BUS initialization
	Green, continuous light	BUS OK
	Red. flashing	Bus error

### Part number code

Part designation: LSIS AABB CCD-EF-GG

LSIS	Operating principle Smart camera
AA	Functions 41: BLOB analysis 42: Code reading 46: BLOB analysis, code reading, measuring tool 47: Compartment fine positioning
ВВ	Interface 2: RS 232 / Ethernet + digital I/Os
CC	Camera chip / resolution range M4: Monochrome / 752 x 480px
D	Lens 3: 8 mm 5: 16 mm 9: depending on the used interchangeable lens
Е	Illumination I: infrared light M: RGBW W: white X: external illumination

Phone: +49 7021 573-0 • Fax: +49 7021 573-199

### Part number code



F Illumination type
1: diffuse front illumination
9: none

GG Version
01: plastic
n/a: glass
H: with heating

#### Note



🖔 A list with all available device types can be found on the Leuze website at www.leuze.com.

### **Notes**



### Observe intended use!



- The product may only be put into operation by competent persons.
- \$ Only use the product in accordance with its intended use.

### **Accessories**

# Connection technology - Connection cables

		Part no.	Designation	Article	Description
		50135128	KD S-M12-8A-P1-050	Connection cable	Connection 1: Connector, M12, Axial, Female, A-coded, 8 -pin Connection 2: Open end Shielded: Yes Cable length: 5,000 mm Sheathing material: PUR
		50135074	KS ET-M12-4A-P7- 050	Connection cable	Suitable for interface: Ethernet Connection 1: Connector, M12, Axial, Male, D-coded, 4 -pin Connection 2: Open end Shielded: Yes Cable length: 5,000 mm Sheathing material: PUR
		50135139	KS S-M12-8A-P1-050	Connection cable	Connection 1: Connector, M12, Axial, Male, A-coded, 8 -pin Connection 2: Open end Shielded: Yes Cable length: 5,000 mm Sheathing material: PUR

### **Accessories**



# Connection technology - Interconnection cables

	Part no.	Designation	Article	Description
	50135081	KSS ET-M12-4A- RJ45-A-P7-050	Interconnection cable	Suitable for interface: Ethernet Connection 1: Connector, M12, Axial, Male, D-coded, 4 -pin Connection 2: RJ45 Shielded: Yes Cable length: 5,000 mm Sheathing material: PUR

# Mounting technology - Rod mounts

Part no.	Designation	Article	Description
50027375	BT 56	Mounting device	Functions: Static applications Design of mounting device: Mounting system Fastening, at system: For 16 mm rod, For 18 mm rod, For 20 mm rod Mounting bracket, at device: Clampable Material: Metal Tightening torque of the clamping jaws: 8 N·m

### Services

Part no.	Designation	Article	Description
S981014	CS30-S-110	Start-up support	Details: Performed at location of customer's choosing, duration: max. 10 hours.  Conditions: Devices and connection cables are already mounted, price not including travel costs and, if applicable, accommodation expenses.  Restrictions: No mechanical (mounting) and electrical (wiring) work performed, no changes (attachments, wiring, programming) to third-party components in the nearby environment.
S981019	CS30-T-110	Product training	Details: Location and content to be agreed upon, duration: max. 10 hours. Conditions: Price not including travel costs and, if applicable, accommodation expenses.  Restrictions: Travel costs and accommodation expenses charged separately and according to expenditure.

### Note



🖔 A list with all available accessories can be found on the Leuze website in the Download tab of the article detailed page.