

Technical data sheet Stationary bar code reader Part no.: 50113191 BCL 548i SL 102



The Sensor People In der Braike 1, 73277 Owen

Leuze electronic GmbH + Co. KG info@leuze.com • www.leuze.com Phone: +49 7021 573-0 • Fax: +49 7021 573-199

Technical data

Basic data

Dasic data	
Series	BCL 500i
Functions	
Functions	Alignment mode
	AutoConfig
	AutoControl
	AutoReflAct
	Code fragment technology
	Reference code comparison
Characteristic parameters	
MTTF	93 years
Read data	
Code types, readable	2/5 Interleaved
	Codabar
	Code 128
	Code 39
	Code 93
	EAN 128
	EAN 8/13
	EAN Addendum
	GS1 Databar Expanded
	GS1 Databar Limited
	GS1 Databar Omnidirectional
	UPC
Scanning rate, typical	1,000 scans/s
Bar codes per reading gate, max. number	64 Piece(s)
Optical data	
Reading distance	1,000 2,400 mm
Light source	Laser, Red
Laser light wavelength	650 nm
Laser class	2, IEC/EN 60825-1:2007
Transmitted-signal shape	Continuous
Usable opening angle (reading field opening)	60 °
Bar code contrast (PCS)	60 %

0.7 ... 1 mm Modulus size Reading method Line scanner Scanning rate 800 ... 1,200 scans/s Beam deflection Via rotating polygon wheel Light beam exit Front **Electrical data**

Protective circuit

Performance data Supply voltage U_B Power consumption, max.

10 ... 30 V, DC 10 W

Short circuit protected

Inputs/outputs selectable	
Output current, max.	100 mA
Number of inputs/outputs selectable	4 Piece(s)
Voltage type, outputs	DC
Switching voltage, outputs	Typ. U _B / 0 V
Voltage type, inputs	DC
Switching voltage, inputs	Тур. U _В / 0 V
Input current, max.	8 mA
Interface	
Туре	PROFINET
Profinet	
Function	Process
Conformance class	В
Protocol	PROFINET RT
Switch functionality	Integrated
Transmission speed	100 Mbit/s
Service interface	
Туре	USB
USB	
Function	Configuration via software
	Service
Connection	
Number of connections	5 Piece(s)
Connection 1	
Function	Service interface
Type of connection	USB
Designation on device	SERVICE
Designation on device	SERVICE USB 2 0 Standard-A
Connector type	SERVICE USB 2.0 Standard-A
-	
Connector type	
Connector type Connection 2	USB 2.0 Standard-A
Connector type Connection 2	USB 2.0 Standard-A Signal IN
Connector type Connection 2 Function	USB 2.0 Standard-A Signal IN Signal OUT
Connector type Connection 2 Function Type of connection	USB 2.0 Standard-A Signal IN Signal OUT Connector
Connector type Connection 2 Function Type of connection Designation on device	USB 2.0 Standard-A Signal IN Signal OUT Connector SW IN/OUT
Connector type Connection 2 Function Type of connection Designation on device Thread size	USB 2.0 Standard-A Signal IN Signal OUT Connector SW IN/OUT M12
Connector type Connection 2 Function Type of connection Designation on device Thread size Type	USB 2.0 Standard-A Signal IN Signal OUT Connector SW IN/OUT M12 Female
Connector type Connection 2 Function Type of connection Designation on device Thread size Type Material	USB 2.0 Standard-A Signal IN Signal OUT Connector SW IN/OUT M12 Female Metal
Connector type Connection 2 Function Type of connection Designation on device Thread size Type Material No. of pins Encoding	USB 2.0 Standard-A Signal IN Signal OUT Connector SW IN/OUT M12 Female Metal 5 -pin
Connector type Connection 2 Function Type of connection Designation on device Thread size Type Material No. of pins Encoding Connection 3	USB 2.0 Standard-A Signal IN Signal OUT Connector SW IN/OUT M12 Female Metal 5 -pin A-coded
Connector type Connection 2 Function Type of connection Designation on device Thread size Type Material No. of pins Encoding Connection 3 Function	USB 2.0 Standard-A Signal IN Signal OUT Connector SW IN/OUT M12 Female Metal 5 -pin A-coded PWR / SW IN / OUT
Connector type Connection 2 Function Type of connection Designation on device Thread size Type Material No. of pins Encoding Connection 3 Function Type of connection	USB 2.0 Standard-A Signal IN Signal OUT Connector SW IN/OUT M12 Female Metal 5 -pin A-coded PWR / SW IN / OUT Connector
Connector type Connection 2 Function Type of connection Designation on device Thread size Type Material No. of pins Encoding Connection 3 Function Type of connection Designation on device	USB 2.0 Standard-A Signal IN Signal OUT Connector SW IN/OUT M12 Female Metal 5 -pin A-coded PWR / SW IN / OUT Connector PWR
Connector type Connection 2 Function Type of connection Designation on device Thread size Type Material No. of pins Encoding Connection 3 Function Type of connection Designation on device Thread size	USB 2.0 Standard-A Signal IN Signal OUT Connector SW IN/OUT M12 Female Metal 5 -pin A-coded PWR / SW IN / OUT Connector PWR M12
Connector type Connection 2 Function Type of connection Designation on device Thread size Type Material No. of pins Encoding Connection 3 Function Type of connection Designation on device	USB 2.0 Standard-A Signal IN Signal OUT Connector SW IN/OUT M12 Female Metal 5 -pin A-coded PWR / SW IN / OUT Connector PWR

No. of pins

Encoding

5 -pin

A-coded

Technical data

Leuze

Connection 4	
Function	BUS IN
Type of connection	Connector
Designation on device	HOST / BUS IN
Thread size	M12
Туре	Female
Material	Metal
No. of pins	4 -pin
Encoding	D-coded
Connection 5	
Function	BUS OUT
Type of connection	Connector
Designation on device	BUS OUT
Thread size	M12

Female

4 -pin

Mechanical data

No. of pins

Туре

Design	Cubic
Dimension (W x H x L)	123.5 mm x 63 mm x 106.5 mm
Housing material	Metal
Metal housing	Aluminum
Lens cover material	Glass
Net weight	1,100 g
Housing color	Black, RAL 9005
	Red, RAL 3000
Type of fastening	Dovetail grooves
	Mounting thread
	Via optional mounting device

Operation and display

Type of display	LED
	Monochromatic graphical display, 128x64 pixel, with background lighting
Number of LEDs	2 Piece(s)
Type of configuration	Via web browser
Operational controls	Button(s)
	Via service interface

Environmental data

Ambient temperature, operation	0 40 °C
Ambient temperature, storage	-20 +70 °C
Relative humidity (non-condensing)	90 %
Extraneous light tolerance on the bar code, max.	2,000 lx

Certifications

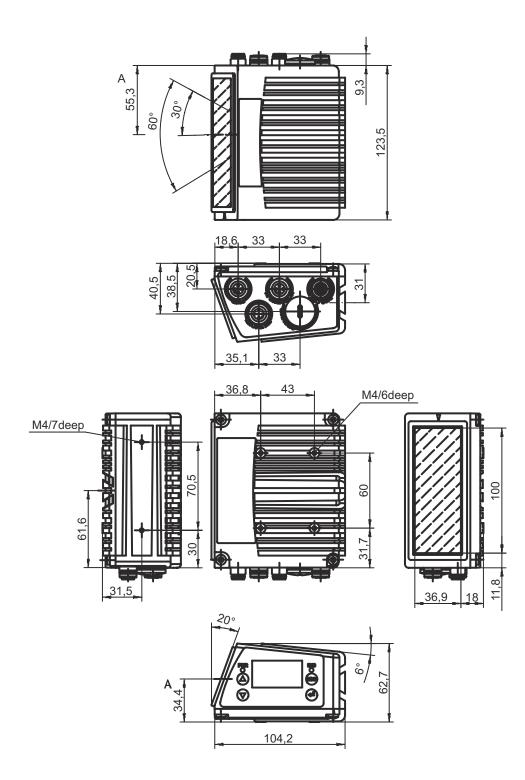
Degree of protection	IP 65
Protection class	III
Certifications	c UL US
Test procedure for EMC in accordance with standard	EN 55022
	EN 61000-4-2, -3, -4, -6
	EN 61000-6-2
Test procedure for shock in accordance with standard	IEC 60068-2-27, test Ea
Test procedure for continuous shock in accordance with standard	IEC 60068-2-29, test Eb
Test procedure for vibration in accordance with standard	IEC 60068-2-6, test Fc

Classification

Customs tariff number	84719000
eCl@ss 5.1.4	27280102
eCl@ss 8.0	27280102
eCl@ss 9.0	27280102
eCl@ss 10.0	27280102
eCl@ss 11.0	27280102
ETIM 5.0	EC002550
ETIM 6.0	EC002550
ETIM 7.0	EC002550

Dimensioned drawings

All dimensions in millimeters





Electrical connection

D- - Data

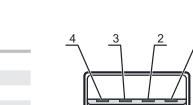
D+ - Data

GND

.....

Leuze electronic GmbH + Co. KG info@leuze.com • www.leuze.com The Sensor People In der Braike 1, 73277 Owen Phone: +49 7021 573-0 • Fax: +49 7021 573-199

Connec	tion 1	SERVICE
Function	1	Service interface
Type of c	connection	USB
Connect	or type	USB 2.0 Standard-A
Pin	Pin assignment	
1	+5 V DC	



Connection 2	SW IN/OUT
Function	Signal IN
	Signal OUT
Type of connection	Connector
Thread size	M12
Туре	Female
Material	Metal
No. of pins	5 -pin
Encoding	A-coded

Pin Pin assignment

Connection 3

2

3

4

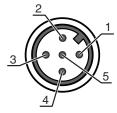
2 SWIO 1 3 GND 4 SWIO 2 5 FE	1	VOUT	
4 SWIO 2	2	SWIO 1	
	3	GND	
5 FE	4	SWIO 2	
	5	FE	

PWR

Function	PWR / SW IN / OUT
Type of connection	Connector
Thread size	M12
Туре	Male
Material	Metal
No. of pins	5 -pin
Encoding	A-coded

Pin	Pin assignment
1	VIN
2	SWIO 3
3	GND
4	SWIO 4
5	FE

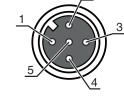
3



We reserve the right to make technical changes

eng • 2020-12-16





Electrical connection

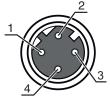
Connection 4

HOST /	BL	IS.	IN
		-	

Function	BUS IN
Type of connection	Connector
Thread size	M12
Туре	Female
Material	Metal
No. of pins	4 -pin
Encoding	D-coded

Pin Pin assignment

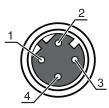
1	TD+
2	RD+
3	TD-
4	RD-



Connection 5	BUS OUT	
Function	BUS OUT	
Type of connection	Connector	
Thread size	M12	
Туре	Female	
Material	Metal	
No. of pins	4 -pin	
Encoding	D-coded	

Pin Pin assignment

1	TD+
2	RD+
3	TD-
4	RD-

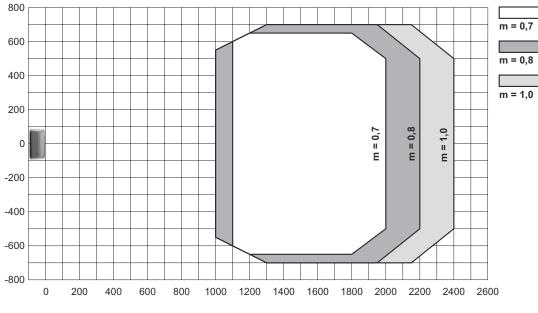




Diagrams

Leuze

Reading field curve



x Reading field distance [mm]

y Reading field width [mm]

Operation and display

LED	Display	Meaning
1 PWR	R Off	Device switched off
	Green, flashing	Device ok, initialization phase
	Green, continuous light	Device OK
	Orange, continuous light	Service operation
	Red, flashing	Device OK, warning set
	Red, continuous light	Device error
2 BUS	Off	No supply voltage
	Green, flashing	Initialization
	Green, continuous light	Bus operation ok
	Red, flashing	Communication error
	Red, continuous light	Network error

Part number code

Part designation: BCL XXXX YYZ AAA B

BCL	Operating principle BCL: bar code reader
XXXX	Series/interface (integrated fieldbus technology) 500i: RS 232 / RS 422 / RS 485 (multiNet master) 501i: RS 485 (multiNet slave) 504i: PROFIBUS DP 508i: EtherNet TCP/IP, UDP 548i: PROFINET RT 558i: EtherNet/IP
YY	Scanning principle S: line scanner (single line) O: oscillating-mirror scanner (oscillating mirror)

Part number code



Z	Optics N: High Density (close) M: Medium Density (medium distance) F: Low Density (remote) L: Long Range (very large distances)
AAA	Beam exit 100: lateral 102: front
В	Special equipment H: with heating
	Note
0	✤ A list with all available device types can be found on the Leuze website at www.leuze.com.

Notes

	Observe intended use!
	∜ This product is not a safety sensor and is not intended as personnel protection.
	the product may only be put into operation by competent persons.
	∜ Only use the product in accordance with its intended use.

WARNING! LASER RADIATION - CLASS 2 LASER PRODUCT
Do not stare into beam! The device satisfies the requirements of IEC 60825-1:2007 (EN 60825-1:2007) safety regulations for a product of laser class 2 as well as the U.S. 21 CFR 1040.10 regulations with deviations corresponding to "Laser Notice No. 50" from June 24, 2007.
Never look directly into the laser beam or in the direction of reflected laser beams! If you look into the beam path over a longer time period, there is a risk of injury to the retina.
t ⇒ Do not point the laser beam of the device at persons!
& Interrupt the laser beam using a non-transparent, non-reflective object if the laser beam is accidentally directed towards a person.
the When mounting and aligning the device, avoid reflections of the laser beam off reflective surfaces!
& CAUTION! Use of controls or adjustments or performance of procedures other than specified herein may result in hazardous light exposure.
₺ Observe the applicable statutory and local laser protection regulations.
* The device must not be tampered with and must not be changed in any way. There are no user-serviceable parts inside the device. Repairs must only be performed by Leuze electronic GmbH + Co. KG.

	NOTE
0	Affix laser information and warning signs! Laser information and warning signs are affixed to the device. In addition, self-adhesive laser information and warning signs (stick-on labels) are supplied in several languages.
	S Affix the laser information sheet to the device in the language appropriate for the place of use. When using the device in the US, use the stick-on label with the "Complies with 21 CFR 1040.10" note.
	Shifts the laser information and warning signs near the device if no signs are attached to the device (e.g. because the device is too small) or if the attached laser information and warning signs are concealed due to the installation position.
	Section 4.5 Affix the laser information and warning signs so that they are legible without exposing the reader to the laser radiation of the device or other optical radiation.

Accessories

Leuze

Connection technology - Connection cables

 Part no.	Designation	Article	Description
50132079	KD U-M12-5A-V1- 050	Connection cable	Connection 1: Connector, M12, Axial, Female, A-coded, 5 -pin Connection 2: Open end Shielded: No Cable length: 5,000 mm Sheathing material: PVC

Connection technology - Interconnection cables

	Part no.	Designation	Article	Description
	50107726	KB USB A - USB A	Interconnection cable	Suitable for interface: USB Connection 1: USB Connection 2: USB Shielded: Yes Cable length: 1,800 mm Sheathing material: PVC
	50137077	KSS ET-M12-4A- M12-4A-P7-020	Interconnection cable	Suitable for interface: Ethernet Connection 1: Connector, M12, Axial, Male, D-coded, 4 -pin Connection 2: Connector, M12, Axial, Male, D-coded, 4 -pin Shielded: Yes Cable length: 1,000 mm Sheathing material: PUR
	50137078	KSS ET-M12-4A- M12-4A-P7-050	Interconnection cable	Suitable for interface: Ethernet Connection 1: Connector, M12, Axial, Male, D-coded, 4 -pin Connection 2: Connector, M12, Axial, Male, D-coded, 4 -pin Shielded: Yes Cable length: 1,000 mm Sheathing material: PUR
	50135081	KSS ET-M12-4A- RJ45-A-P7-050	Interconnection cable	Suitable for interface: Ethernet Connection 1: Connector, M12, Axial, Male, D-coded, 4 -pin Connection 2: RJ45 Shielded: Yes Cable length: 5,000 mm Sheathing material: PUR

Mounting technology - Other

 Part no.	Designation	Article	Description
50111224	BT 59	Mounting bracket	Fastening, at system: Groove mounting Mounting bracket, at device: Clampable Material: Metal

Accessories

Leuze

Services

	Part no.	Designation	Article	Description
D-	S981020	CS30-E-212	Hourly rate for "Configuration"	Details: Compilation of the application data, selection and suggestion of suitable sensor system, drawing prepared as assembly sketch. Conditions: Completed questionnaire or project specifications with a description of the application have been provided. Restrictions: Travel and accommodation charged separately and according to expenditure.
у, ⁽⁾	S981014	CS30-S-110	Start-up support	Details: Performed at location of customer's choosing, duration: max. 10 hours. Conditions: Devices and connection cables are already mounted, price not including travel costs and, if applicable, accommodation expenses. Restrictions: No mechanical (mounting) and electrical (wiring) work performed, no changes (attachments, wiring, programming) to third-party components in the nearby environment.
	S981019	CS30-T-110	Product training	Details: Location and content to be agreed upon, duration: max. 10 hours. Conditions: Price not including travel costs and, if applicable, accommodation expenses. Restrictions: Travel costs and accommodation expenses charged separately and according to expenditure.
	S981021	CS30-V-212	Hourly rate for "Bar code qualification"	Details: REA evaluation with creation of a test report, evaluation of the code quality. Conditions: Original bar codes to be provided by the client.

	Note
6	♣ A list with all available accessories can be found on the Leuze website in the Download tab of the article detailed page.