

# **Technical data sheet** Light curtain receiver

Part no.: 50131785

CML730i-R10-800.R/PN-M12



### Contents

- Technical data
- Dimensioned drawings
- Electrical connection
- Operation and display
- Suitable transmitters
- Part number code
- Notes
- Accessories





### **Technical data**



#### Basic data

| Series              | 730                                   |
|---------------------|---------------------------------------|
| Operating principle | Throughbeam principle                 |
| Device type         | Receiver                              |
| Contains            | Accessories for the use of the BT-2R1 |
| Application         | Detection of transparent objects      |
|                     | Object measurement                    |
|                     |                                       |

#### **Special version**

| Special version | Crossed-beam scanning  |
|-----------------|------------------------|
|                 | Diagonal-beam scanning |
|                 | Parallel-beam scanning |

#### **Optical data**

| Operating range                    | Guaranteed operating range |
|------------------------------------|----------------------------|
| Operating range                    | 0.3 9.5 m                  |
| Operating range, transparent media | 0.3 3.5 m                  |
| Operating range limit              | Typical operating range    |
| Operating range limit              | 0.2 12 m                   |
| Measurement field length           | 800 mm                     |
| Number of beams                    | 80 Piece(s)                |
| Beam spacing                       | 10 mm                      |
|                                    |                            |

#### Measurement data

| Minimum object diameter 2 | 0 mm |
|---------------------------|------|
|---------------------------|------|

#### **Electrical data**

| Protective circuit | Polarity reversal protection |
|--------------------|------------------------------|
|                    | Short circuit protected      |
|                    | Transient protection         |

### Performance data

| Supply voltage U <sub>B</sub> | 18 30 V, DC                 |
|-------------------------------|-----------------------------|
| Residual ripple               | 0 15 %, From U <sub>E</sub> |
|                               | 0 045 4 7                   |

Open-circuit current 0 ... 215 mA, The specified values refer to the entire package consisting of transmitter and receiver.

#### Inputs/outputs selectable

| Output current, max.                | 100 mA                    |
|-------------------------------------|---------------------------|
| Input resistance                    | 6,000 Ω                   |
| Number of inputs/outputs selectable | 2 Piece(s)                |
| Туре                                | Inputs/outputs selectable |
| Voltage type, outputs               | DC                        |
| Switching voltage, outputs          | Typ. U <sub>B</sub> / 0 V |
| Voltage type, inputs                | DC                        |
| Switching voltage, inputs           | high: ≥6V                 |
|                                     | low: ≤4V                  |
|                                     |                           |

### Input/output 1

| Activation/disable delay | 1 ms |  |
|--------------------------|------|--|
|--------------------------|------|--|

#### **Timing**

| Readiness delay        | 1,500 ms |
|------------------------|----------|
| Cycle time             | 1 ms     |
| Response time per beam | 10 µs    |

#### Interface

| Type | PROFINET |
|------|----------|

| Profinet             |             |
|----------------------|-------------|
| Function             | Process     |
| Conformance class    | В           |
| Protocol             | PROFINET RT |
| Switch functionality | Integrated  |
| Transmission speed   | 10 Mbit/s   |
|                      | 100 Mbit/s  |

#### Service interface

| Туре     | IO-Link                    |
|----------|----------------------------|
| IO-Link  |                            |
| Function | Configuration via software |
|          | Service                    |

#### Connection

| Number of connections | 3 Piece(s) |
|-----------------------|------------|
| Plug outlet           | Rear side  |

| Connection 1       |                           |
|--------------------|---------------------------|
| Function           | Configuration interface   |
|                    | Connection to transmitter |
|                    | Signal IN                 |
|                    | Signal OUT                |
|                    | Voltage supply            |
| Type of connection | Connector                 |
| Thread size        | M12                       |
| Туре               | Male                      |
| Material           | Metal                     |
| No. of pins        | 8 -pin                    |
| Encoding           | A-coded                   |

### **Connection 2**

| Function           | BUS IN    |  |
|--------------------|-----------|--|
| Type of connection | Connector |  |
| Thread size        | M12       |  |
| Туре               | Female    |  |
| Material           | Metal     |  |
| No. of pins        | 4 -pin    |  |
| Encoding           | D-coded   |  |

### **Connection 3**

| Function           | BUS OUT   |
|--------------------|-----------|
| Type of connection | Connector |
| Thread size        | M12       |
| Туре               | Female    |
| Material           | Metal     |
| No. of pins        | 4 -pin    |
| Encoding           | D-coded   |
|                    |           |

### **Mechanical data**

| Design                | Cubic                        |
|-----------------------|------------------------------|
| Dimension (W x H x L) | 29 mm x 35.4 mm x 823 mm     |
| Housing material      | Metal                        |
| Metal housing         | Aluminum                     |
| Lens cover material   | Plastic                      |
| Net weight            | 1,050 g                      |
| Housing color         | Silver                       |
| Type of fastening     | Groove mounting              |
|                       | Via optional mounting device |

### **Technical data**



### Operation and display

Certifications

Standards applied

| Type of display   | LED                    |  |
|---|------------------------|--|
|   | OLED display           |  |
| Number of LEDs  | 4 Piece(s)             |  |
| Type of configuration                                       | Software               |  |
|   | Teach-in               |  |
| Operational controls  | Membrane keyboard      |  |
| •   |                        |  |
| _   |                        |  |
| Environmental data  |                        |  |
| Environmental data  Ambient temperature, operation          | -30 60 °C              |  |
|   | -30 60 °C<br>-40 70 °C |  |
| Ambient temperature, operation Ambient temperature, storage |                        |  |
| Ambient temperature, operation                              |                        |  |
| Ambient temperature, operation Ambient temperature, storage |                        |  |

c CSA US

IEC 60947-5-2

### Classification

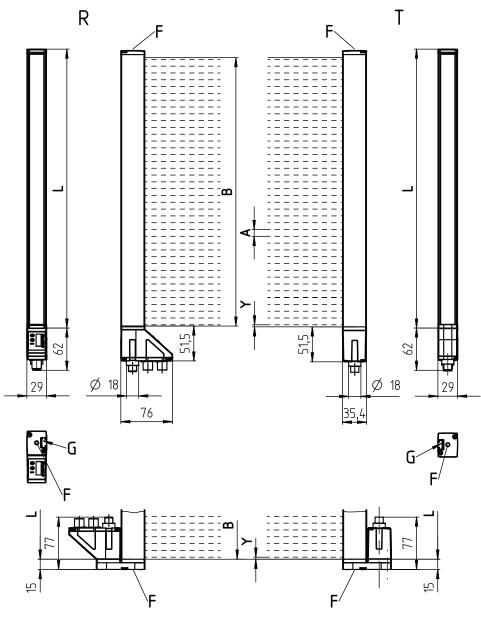
| Customs tariff number | 90314990 |  |
|-----------------------|----------|--|
| eCl@ss 5.1.4          | 27270910 |  |
| eCl@ss 8.0            | 27270910 |  |
| eCl@ss 9.0            | 27270910 |  |
| eCl@ss 10.0           | 27270910 |  |
| eCl@ss 11.0           | 27270910 |  |
| ETIM 5.0              | EC002549 |  |
| ETIM 6.0              | EC002549 |  |
| ETIM 7.0              | EC002549 |  |

Phone: +49 7021 573-0 • Fax: +49 7021 573-199

### **Dimensioned drawings**



All dimensions in millimeters



- Α
- B Measurement field length 800 mm
- F M6 thread
- G Fastening groove
- L Profile length 808 mm
- T Transmitter
- R Receiver
- Y 5 mm

### **Dimensioned drawings**



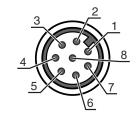


- A PWR / SW IN / OUT
- B BUS IN
- C BUS OUT

### **Electrical connection**

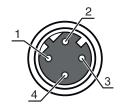
| Connection 1       | X1                        |
|--------------------|---------------------------|
| Function           | Configuration interface   |
|                    | Connection to transmitter |
|                    | Signal IN                 |
|                    | Signal OUT                |
|                    | Voltage supply            |
| Type of connection | Connector                 |
| Thread size        | M12                       |
| Туре               | Male                      |
| Material           | Metal                     |
| No. of pins        | 8 -pin                    |
| Encoding           | A-coded                   |

| Pin | Pin assignment |
|-----|----------------|
| 1   | V+             |
| 2   | I/O 1          |
| 3   | GND            |
| 4   | IO-Link        |
| 5   | I/O 2          |
| 6   | RS 485 Tx+     |
| 7   | RS 485 Tx+     |
| 8   | FE/SHIELD      |



| Connection 2       | X2A             |  |
|--------------------|-----------------|--|
| Function           | BUS IN          |  |
| Type of connection | Connector       |  |
| Thread size        | M12             |  |
| Туре               | Female          |  |
| Material           | Metal           |  |
| No. of pins        | 4 -pin          |  |
| Encoding           | D-coded D-coded |  |

| Pin | Pin assignment |
|-----|----------------|
| 1   | TD0+           |
| 2   | RD0+           |
| 3   | TD0-           |
| 4   | RD0-           |

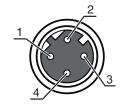


### **Electrical connection**



| Connection 3       | Х2В             |
|--------------------|-----------------|
| Function           | BUS OUT         |
| Type of connection | Connector       |
| Thread size        | M12             |
| Туре               | Female          |
| Material           | Metal           |
| No. of pins        | 4 -pin          |
| Encoding           | D-coded D-coded |

| Pin | Pin assignment |
|-----|----------------|
| 1   | TD0+           |
| 2   | RD0+           |
| 3   | TD0-           |
| 4   | RD0-           |



### **Operation and display**

| LED | Display   | Meaning                                |
|-----|---|--|
| 1   | Green, continuous light                               | Operational readiness                  |
|     | Green, flashing                                       | Teach / error                          |
| 2   | Yellow, continuous light                              | Light path free, with function reserve |
|     | Yellow, flashing                                      | No function reserve                    |
|     | Off   | Object detected                        |
| 3   | Green, continuous light (at the X2A / X2B connector)  | Link                                   |
| 4   | Yellow, continuous light (at the X2A / X2B connector) | Activity                               |

### **Suitable transmitters**

| Part no. | Designation               | Article                      | Description   |
|----------|---------------------------|------------------------------|---|
| 50118953 | CML730i-T10-800.R-<br>M12 | Light curtain<br>transmitter | Operating range: 0.3 9.5 m<br>Connection: Connector, M12, Rear side, 5 -pin |

### Part number code

Part designation: CML7XXi-YZZ-AAAA.BCCCDDD-EEEFFF

| CML  | Operating principle Measuring light curtain                    |
|------|--|
| 7XXi | Series           720i: 720i series           730i: 730i series |
| Υ    | Device type T: transmitter R: receiver                         |
| ZZ   | Beam spacing 05: 5 mm 10: 10 mm 20: 20 mm 40: 40 mm            |
| AAAA | Measurement field length [mm], dependent on beam spacing       |
| В    | Equipment A: connector outlet, axial R: rear connector outlet  |

### Part number code



| ccc | Interface L: IO-Link /CN: CANopen /PB: PROFIBUS /PN: PROFINET /CV: Analog current and voltage output /D3: RS 485 Modbus |
|-----|---|
| DDD | Special equipment -PS: Power Setting  |
| EEE | Electrical connection M12: M12 connector  |
| FFF | -EX: Explosion protection   |

#### Note



 $\$  A list with all available device types can be found on the Leuze website at www.leuze.com.

### **Notes**



### Observe intended use!



- \$ This product is not a safety sensor and is not intended as personnel protection.
- ♥ Only use the product in accordance with its intended use.

### For UL applications:



- 🔖 For UL applications, use is only permitted in Class 2 circuits in accordance with the NEC (National Electric Code).
- These proximity switches shall be used with UL Listed Cable assemblies rated 30V, 0.5A min, in the field installation, or equivalent (categories: CYJV/CYJV7 or PVVA/PVVA7)

### **Accessories**

### Connection technology - Connection cables

|   | Part no. | Designation             | Article          | Description   |
|---|----------|-------------------------|------------------|---|
|   | 50132079 | KD U-M12-5A-V1-<br>050  | Connection cable | Connection 1: Connector, M12, Axial, Female, A-coded, 5 -pin<br>Connection 2: Open end<br>Shielded: No<br>Cable length: 5,000 mm<br>Sheathing material: PVC                                   |
| W | 50135074 | KS ET-M12-4A-P7-<br>050 | Connection cable | Suitable for interface: Ethernet<br>Connection 1: Connector, M12, Axial, Male, D-coded, 4-pin<br>Connection 2: Open end<br>Shielded: Yes<br>Cable length: 5,000 mm<br>Sheathing material: PUR |

### **Accessories**



### Connection technology - Interconnection cables

|  | Part no. | Designation                     | Article               | Description   |
|--|----------|---------------------------------|-----------------------|---|
|  | 50135081 | KSS ET-M12-4A-<br>RJ45-A-P7-050 | Interconnection cable | Suitable for interface: Ethernet Connection 1: Connector, M12, Axial, Male, D-coded, 4 -pin Connection 2: RJ45 Shielded: Yes Cable length: 5,000 mm Sheathing material: PUR |

### Connection technology - Y distribution cables

|  | Part no. | Designation                 | Article               | Description  |
|--|----------|-----------------------------|-----------------------|--|
|  | 50118183 | K-Y1 M12A-5m-<br>M12A-S-PUR | Interconnection cable | Connection 1: Connector, M12, Axial, Female, A-coded, 5 -pin Connection 2: Connector, M12, Axial, Male, A-coded, 5 -pin Connection 3: Connector, M12, Axial, Female, A-coded, 8 -pin Shielded: Yes Cable length fork 1: 5,000 mm Cable length fork 2: 150 mm Sheathing material: PUR |

### Mounting technology - Mounting brackets

| Part no. | Designation    | Article             | Description   |
|----------|----------------|---------------------|---|
| 50142900 | BT 700M.5-2SET | Mounting device set | Design of mounting device: Bracket mounting Fastening, at system: Through-hole mounting, T slotted hole Mounting bracket, at device: Screw type, Sliding block Type of mounting device: Rigid Material: Steel |

### Mounting technology - Swivel mounts

|     | Part no. | Designation | Article              | Description   |
|-----|----------|-------------|----------------------|---|
| gg. | 429046   | BT-2R1      | Mounting bracket set | Fastening, at system: Through-hole mounting<br>Mounting bracket, at device: Clampable<br>Type of mounting device: Turning, 360°<br>Material: Metal, Plastic |

## Configuration devices

|    | Part no. | Designation                  | Article         | Description  |
|----|----------|------------------------------|-----------------|--|
| IS | 50121098 | SET MD12-US2-IL1.1<br>+ Zub. | Diagnostics set | Interface: USB Connections: 2 Piece(s) Degree of protection: IP 20 |

### **Accessories**



### Services

| Part no. | Designation | Article          | Description   |
|----------|-------------|------------------|---|
| S981001  | CS10-S-110  | Start-up support | Details: Performed at location of customer's choosing, duration: max. 10 hours.  Conditions: Devices and connection cables are already mounted, price not including travel costs and, if applicable, accommodation expenses.  Restrictions: No mechanical (mounting) and electrical (wiring) work performed, no changes (attachments, wiring, programming) to third-party components in the nearby environment. |
| S981005  | CS10-T-110  | Product training | Details: Location and content to be agreed upon, duration: max. 10 hours. Conditions: Price not including travel costs and, if applicable, accommodation expenses.  Restrictions: Travel costs and accommodation expenses charged separately and according to expenditure.  |

### Note



♥ A list with all available accessories can be found on the Leuze website in the Download tab of the article detailed page.