

# **Technical data sheet** Safety light curtain transmitter

Part no.: 68000907 MLC500T90-750



Leuze electronic GmbH + Co. KG info@leuze.com • www.leuze.com

Phone: +49 7021 573-0 • Fax: +49 7021 573-199

We reserve the right to make technical changes eng • 2021-01-28

# **Technical data**

## **Basic data**

Series	MLC 500
Device type	Transmitter
Contains	2x BT-NC sliding block
Application	Access guarding
	Danger zone guarding

### **Functions**

Functions

Range reduction Transmission channel changeover

## **Characteristic parameters**

Туре	4, IEC/EN 61496
SIL	3, IEC 61508
SILCL	3, IEC/EN 62061
Mission time T <sub>M</sub>	20 years, EN ISO 13849-1

90 mm

750 mm

0 ... 20 m

### **Protective field data**

Resolution Protective field height Operating range

## **Optical data**

Currehrenization	Ontiagl between transmitter and receiver
Synchronization	Optical between transmitter and receiver
Light source	LED, Infrared
LED light wavelength	940 nm
Transmitted-signal shape	Pulsed
LED risk group	Exempt group (in acc. with EN 62471:2008)

## **Electrical data**

Protective circuit	Overvoltage protection
	Short circuit protected
Performance data	
Supply voltage U <sub>B</sub>	24 V, DC, -20 20 %
Current consumption, max.	50 mA
Fuse	2 A semi time-lag

## Inputs

Number of digital switching inputs 1 Piece(s)

Switching inputs	
Туре	Digital switching input
Switching voltage high, min.	18 V
Switching voltage low, max.	2.5 V
Switching voltage, typ.	22.5 V
Voltage type	DC

### Connection

Number of connections

1 Piece(s)

Connection 1	
Function	Machine interface
Type of connection	Connector
Thread size	M12
Material	Metal
No. of pins	5 -pin

	Cable properties	
	Permissible conductor cross section, typ.	0.25 mm²
	Length of connection cable, max.	100 m
	Permissible cable resistance to load, max.	200 Ω
N	lechanical data	
D	imension (W x H x L)	29 mm x 816 mm x 35.4 mm

Leuze

Housing material	Metal
Metal housing	Aluminum
Lens cover material	Plastic / PMMA
Material of end caps	Diecast zinc
Net weight	900 g
Housing color	Yellow, RAL 1021
Type of fastening	Groove mounting
	Mounting bracket
	Mounting on Device Column
	Swivel mount
Operation and display	
Type of display	LED

Type of display	LED
Number of LEDs	2 Piece(s)

## **Environmental data**

Ambient temperature, operation	-30 55 °C
Ambient temperature, storage	-30 70 °C
Relative humidity (non-condensing)	0 95 %

## Certifications

Degree of protection	IP 65
Protection class	111
Certifications	c CSA US
	c TÜV NRTL US
	S Mark
	TÜV Süd
Vibration resistance	50 m/s²
Shock resistance	100 m/s²
US patents	US 6,418,546 B

### Classification

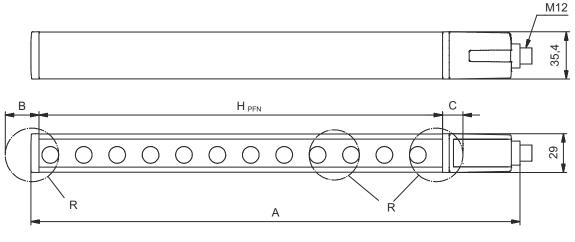
Customs tariff number	85365019
eCl@ss 5.1.4	27272704
eCl@ss 8.0	27272704
eCl@ss 9.0	27272704
eCl@ss 10.0	27272704
eCl@ss 11.0	27272704
ETIM 5.0	EC002549
ETIM 6.0	EC002549
ETIM 7.0	EC002549

# **Dimensioned drawings**



All dimensions in millimeters

# Calculation of the effective protective field height $H_{PFE} = H_{PFN} + B + C$



 $H_{PFE}$  Effective protective field height = 840 mm

 $H_{PFN}$  Nominal protective field height = 750 mm

A Total height = 816 mm

B 50 mm

C 40 mm R Effective

Effective protective field height H<sub>PFE</sub> goes beyond the dimensions of the optics area to the outer borders of the circles labeled with R.

# **Electrical connection**

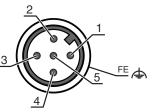
## **Connection 1**

Function	Machine interface
Type of connection	Connector
Thread size	M12
Туре	Male
Material	Metal
No. of pins	5 -pin
Encoding	A-coded
Connector housing	FE/SHIELD

## Pin Pin assignment

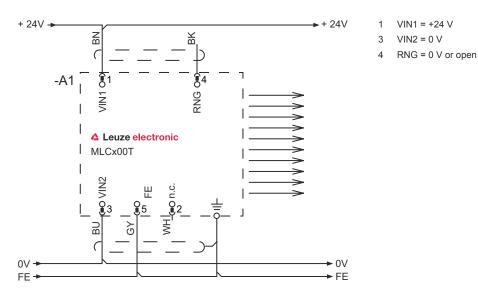
## **Conductor color**

1	VIN1	Brown	
2	n.c.	White	( <b>(</b> (
3	VIN2	Blue	3
4	RNG	Black	
5	FE/SHIELD	Gray	



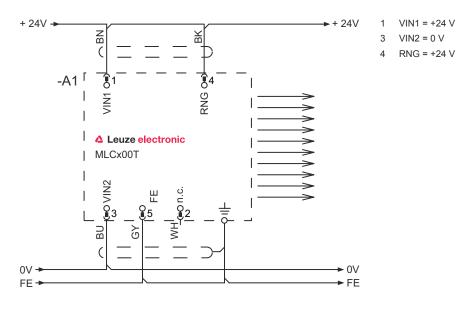
# **Circuit diagrams**

## Transmission channel C1, reduced range



Transmission channel C1, standard range

The Sensor People In der Braike 1, 73277 Owen

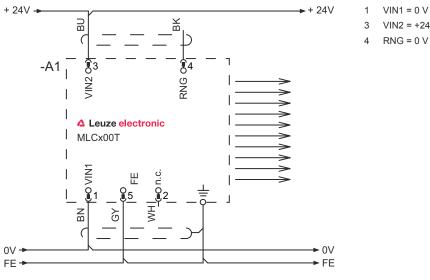


- Leuze electronic GmbH + Co. KGinfo@leuze.com www.leuze.comWe reserve the right to make technical changesIn der Braike 1, 73277 OwenPhone: +49 7021 573-0 Fax: +49 7021 573-199eng 2021-01-28

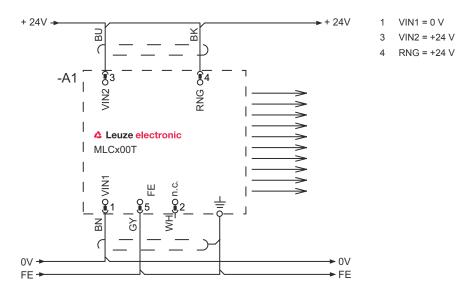
Leuze

# **Circuit diagrams**

## Transmission channel C2, reduced range



## Transmission channel C2, standard range



#### **Operation and display** Dienlay

LED	Display	Meaning	
1	Off	Device switched off	
	Red, continuous light	Device error	
	Green, continuous light	Normal operation	
2	Green, flashing, 10 s long after switching on	Reduced range selected by the wiring of pin 4	
	Off	Transmission channel C1	
	Green, continuous light	Transmission channel C2	

VIN2 = +24 V

RNG = 0 V or open

Leuze

## Suitable receivers

# Leuze

Part no.	Designation	Article	Description
68001907	MLC510R90-750	Safety light curtain receiver	Resolution: 90 mm Protective field height: 750 mm Response time: 4 ms Connection: Connector, M12, Metal, 5 -pin Function package: Basic
68002907	MLC520R90-750	Safety light curtain receiver	Resolution: 90 mm Protective field height: 750 mm Response time: 4 ms Connection: Connector, M12, Metal, 8 -pin Function package: Standard
68003907	MLC530R90-750	Safety light curtain receiver	Resolution: 90 mm Protective field height: 750 mm Response time: 4 ms Connection: Connector, M12, Metal, 8 -pin Function package: Extended
68009907	MLC530R90-750- SPG	Safety light curtain receiver	Resolution: 90 mm Protective field height: 750 mm Response time: 100 ms Connection: Connector, M12, Metal, 8 -pin Function package: Smart Process Gating

## Part number code

## Part designation: MLCxyy-za-hhhhei-ooo

MLC	Safety light curtain
x	Series 3: MLC 300 5: MLC 500
уу	Function classes 00: transmitter 01: transmitter (AIDA) 02: transmitter with test input 10: basic receiver - automatic restart 11: basic receiver - automatic restart (AIDA) 20: standard receiver - EDM/RES selectable 30: extended receiver - blanking/muting
z	Device type T: transmitter R: receiver
a	Resolution 14: 14 mm 20: 20 mm 30: 30 mm 40: 40 mm 90: 90 mm
hhhh	Protective field height 150 … 3000: from 150 mm to 3000 mm
e	Host/Guest (optional) H: Host MG: Middle Guest G: Guest

# Part number code



MLC	Safety light curtain
i	Interface (optional) /A: AS-i
000	Option /V: high Vibration-proof EX2: explosion protection (zones 2 + 22) SPG: Smart Process Gating
	NOIS
1	✤ A list with all available device types can be found on the Leuze website at www.leuze.com.

# Notes

Observe intended use!
<ul> <li>If the product may only be put into operation by competent persons.</li> <li>If the product in accordance with its intended use.</li> </ul>

# Accessories

# Connection technology - Connection cables

 Part no.	Designation	Article	Description
50133860	KD S-M12-5A-P1-050	Connection cable	Connection 1: Connector, M12, Axial, Female, A-coded, 5 -pin Connection 2: Open end Shielded: Yes Cable length: 5,000 mm Sheathing material: PUR

# Mounting technology - Swivel mounts

	Part no.	Designation	Article	Description
P.G.	429393	BT-2HF	Mounting bracket set	Fastening, at system: Through-hole mounting Mounting bracket, at device: Clampable Type of mounting device: Turning, 360° Material: Metal, Plastic

# Alignment aids

520101 AC-ALM-M Alignment aid Housing material: Plastic		Part no.	Designation	Article	Description
	-1-	520101	AC-ALM-M	Alignment aid	Housing material: Plastic

7/8

## Accessories

# Leuze

## Services

	Part no.	Designation	Article	Description
()	S981050	CS40-I-140	Safety inspection "Safety light barriers"	Details: Checking of a safety light barrier application in accordance with current standards and guidelines. Inclusion of the device and machine data in a database, production of a test log per application. Conditions: It must be possible to stop the machine, support provided by customer's employees and access to the machine for Leuze employees must be ensured. Restrictions: Travel costs and accommodation expenses charged separately and according to expenditure.
	S981046	CS40-S-140	Start-up support	Details: For safety devices including stopping time measurement and initial inspection. Conditions: Devices and connection cables are already mounted, price not including travel costs and, if applicable, accommodation expenses. Restrictions: Max. 2 h., no mechanical (mounting) and electrical (wiring) work performed, no changes (attachments, wiring, programming) to third-party components in the nearby environment.

	Note
0	A list with all available accessories can be found on the Leuze website in the Download tab of the article detailed page.