# Leuze

# **Technical data sheet** Light curtain receiver Part no.: 50131836 CML730i-R40-290.A/PN-M12



We reserve the right to make technical changes eng • 2020-12-24

Phone: +49 7021 573-0 • Fax: +49 7021 573-199

### **Technical data**

# Leuze

Series	730
Operating principle	Throughbeam principle
Device type	Receiver
Contains	2x BT-NC sliding block
Application	Detection of transparent objects
	Object measurement
Special version	
- Special varaion	Crossed-beam scanning
Special version	Ŭ
	Diagonal-beam scanning Parallel-beam scanning
	Faranei-beam scanning
Optical data	
Operating range	Guaranteed operating range
Operating range	0.3 9.5 m
Operating range, transparent media	0.3 3.5 m
Operating range limit	Typical operating range
Operating range limit	0.2 12 m
Measurement field length	290 mm
Number of beams	7 Piece(s)
Beam spacing	40 mm
Measurement data	
Minimum object diameter	50 mm
Electrical data	
Protective circuit	Polarity reversal protection
	Short circuit protected
	Transient protection
Performance data	
Supply voltage U <sub>B</sub>	18 30 V, DC
Residual ripple	0 15 %, From U <sub>B</sub>
Open-circuit current	0 165 mA, The specified values refer to the entire package consisting of trans mitter and receiver.
Inputs/outputs selectable	100 mA
Output current, max. Input resistance	100 mA 6,000 Ω
Number of inputs/outputs selectable	
Type	Inputs/outputs selectable
Voltage type, outputs	DC
Switching voltage, outputs	Typ. U <sub>B</sub> / 0 V
Voltage type, inputs	DC
Switching voltage, inputs	bC high: ≥6V
contoning voltage, inputs	low: ≤4V
Input/output 1	
Activation/disable delay	1 ms
Timing	
Readiness delay	1,500 ms
Cycle time	1 ms
Response time per beam	10 µs
Interface	
Interface	PROFINET

Туре

PROFINET

Profinet Function Process Conformance class В Protocol PROFINET RT Switch functionality Integrated Transmission speed 10 Mbit/s 100 Mbit/s Service interface IO-Link Туре IO-Link Function Configuration via software Service Connection Number of connections 3 Piece(s) Plug outlet Axial **Connection 1** Function Configuration interface Connection to transmitter Signal IN Signal OUT Voltage supply Type of connection Connector Thread size M12 Male Type Material Metal No. of pins 8 -pin Encoding A-coded **Connection 2** BUS IN Function Type of connection Connector Thread size M12 Туре Female Material Metal No. of pins 4 -pin Encoding D-coded **Connection 3** BUS OUT Function Type of connection Connector Thread size M12 Туре Female Material Metal No. of pins 4 -pin Encoding D-coded **Mechanical data** Design Cubic Dimension (W x H x L) 29 mm x 35.4 mm x 395 mm Housing material Metal Metal housing Aluminum Lens cover material Plastic Net weight 550 g Housing color Silver Groove mounting Type of fastening Via optional mounting device

#### **Technical data**

# Leuze

#### **Operation and display**

Type of display	LED
	OLED display
Number of LEDs	4 Piece(s)
Type of configuration	Software
	Teach-in
Operational controls	Membrane keyboard
Environmental data	
Ambient temperature, operation	-30 60 °C

Ambient temperature, operation Ambient temperature, storage

#### Certifications

Degree of protection	IP 65	
Protection class	III	
Certifications	c CSA US	
Standards applied	IEC 60947-5-2	

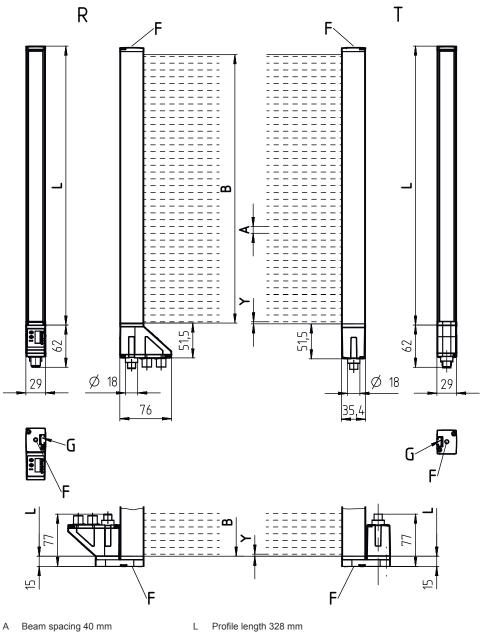
-40 ... 70 °C

#### Classification

Customs tariff number	90314990
eCl@ss 5.1.4	27270910
eCl@ss 8.0	27270910
eCl@ss 9.0	27270910
eCl@ss 10.0	27270910
eCl@ss 11.0	27270910
ETIM 5.0	EC002549
ETIM 6.0	EC002549
ETIM 7.0	EC002549

#### **Dimensioned drawings**

All dimensions in millimeters

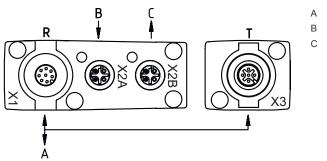


- B Measurement field length 290 mm
- T Transmitter R Receiver
- F M6 threadG Fastening groove
- Y 5 mm



4/9

#### **Dimensioned drawings**



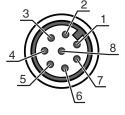
- A PWR / SW IN / OUT B BUS IN
- C BUS OUT

### **Electrical connection**

Connection 1	X1
Function	Configuration interface
	Connection to transmitter
	Signal IN
	Signal OUT
	Voltage supply
Type of connection	Connector
Thread size	M12
Туре	Male
Material	Metal
No. of pins	8 -pin
Encoding	A-coded

#### Pin Pin assignment

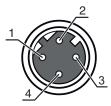
1	V+		
2	I/O 1		
3	GND		
4	IO-Link		
5	I/O 2		
6	RS 485 Tx+		
7	RS 485 Tx+		
8	FE/SHIELD		



Connection 2	X2A	
Function	BUS IN	
Type of connection	Connector	
Thread size	M12	
Туре	Female	
Material	Metal	
No. of pins	4 -pin	
Encoding	D-coded	

#### Pin Pin assignment

1	TD0+
2	RD0+
3	TD0-
4	RD0-



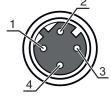
### **Electrical connection**

#### Connection 3

DUID OUT
BUS OUT
Connector
M12
Female
Metal
4 -pin
D-coded

X2B

Pin	Pin assignment
1	TD0+
2	RD0+
3	TD0-
4	RD0-



Leuze

## Operation and display

LED	Display	Meaning
1	Green, continuous light	Operational readiness
	Green, flashing	Teach / error
2	Yellow, continuous light	Light path free, with function reserve
	Yellow, flashing	No function reserve
	Off	Object detected
3	Green, continuous light (at the X2A / X2B connector)	Link
4	Yellow, continuous light (at the X2A / X2B connector)	Activity

#### Suitable transmitters

 Part no.	Designation	Article	Description
50118647	CML730i-T40-290.A- M12	Light curtain transmitter	Operating range: 0.3 9.5 m Connection: Connector, M12, Axial, 5 -pin

#### Part number code

Part designation: CML7XXi-YZZ-AAAA.BCCCDDD-EEEFFF

Operating principle Measuring light curtain
Series 720i: 720i series 730i: 730i series
Device type T: transmitter R: receiver
Beam spacing           05: 5 mm           10: 10 mm           20: 20 mm           40: 40 mm
Measurement field length [mm], dependent on beam spacing
Equipment A: connector outlet, axial R: rear connector outlet



#### Part number code



CCC	Interface L: IO-Link /CN: CANopen /PB: PROFIBUS /PN: PROFINET /CV: Analog current and voltage output
	/D3: RS 485 Modbus
DDD	Special equipment -PS: Power Setting
EEE	Electrical connection M12: M12 connector
FFF	-EX: Explosion protection
Να	ote
6	A list with all available device types can be found on the Leuze website at www.leuze.com.

#### Notes

Observe intended use!
<ul> <li>This product is not a safety sensor and is not intended as personnel protection.</li> <li>The product may only be put into operation by competent persons.</li> <li>Only use the product in accordance with its intended use.</li> </ul>

For UL applications:
----------------------

✤ For UL applications, use is only permitted in Class 2 circuits in accordance with the NEC (National Electric Code).

These proximity switches shall be used with UL Listed Cable assemblies rated 30V, 0.5A min, in the field installation, or equivalent (categories: CYJV/ CYJV7 or PVVA/PVVA7)

#### Accessories

#### Connection technology - Connection cables

	Part no.	Designation	Article	Description
y	50132079	KD U-M12-5A-V1- 050	Connection cable	Connection 1: Connector, M12, Axial, Female, A-coded, 5 -pin Connection 2: Open end Shielded: No Cable length: 5,000 mm Sheathing material: PVC
ý 1	50135074	KS ET-M12-4A-P7- 050	Connection cable	Suitable for interface: Ethernet Connection 1: Connector, M12, Axial, Male, D-coded, 4 -pin Connection 2: Open end Shielded: Yes Cable length: 5,000 mm Sheathing material: PUR

#### Accessories

# Leuze

### Connection technology - Interconnection cables

	Part no.	Designation	Article	Description
	50135081	KSS ET-M12-4A- RJ45-A-P7-050	Interconnection cable	Suitable for interface: Ethernet Connection 1: Connector, M12, Axial, Male, D-coded, 4 -pin Connection 2: RJ45 Shielded: Yes Cable length: 5,000 mm Sheathing material: PUR

### Connection technology - Y distribution cables

	Part no.	Designation	Article	Description
	50118183	K-Y1 M12A-5m- M12A-S-PUR	Interconnection cable	Connection 1: Connector, M12, Axial, Female, A-coded, 5 -pin Connection 2: Connector, M12, Axial, Male, A-coded, 5 -pin Connection 3: Connector, M12, Axial, Female, A-coded, 8 -pin Shielded: Yes Cable length fork 1: 5,000 mm Cable length fork 2: 150 mm Sheathing material: PUR

### Mounting technology - Mounting brackets

 Part no.	Designation	Article	Description
 50142900	BT 700M.5-2SET	Mounting device set	Design of mounting device: Bracket mounting Fastening, at system: Through-hole mounting, T slotted hole Mounting bracket, at device: Screw type, Sliding block Type of mounting device: Rigid Material: Steel

#### Mounting technology - Swivel mounts

	Part no.	Designation	Article	Description
RR.	429046	BT-2R1	Mounting bracket set	Fastening, at system: Through-hole mounting Mounting bracket, at device: Clampable Type of mounting device: Turning, 360° Material: Metal, Plastic

#### Configuration devices

 Part no.	Designation	Article	Description
50121098	SET MD12-US2-IL1.1 + Zub.	Diagnostics set	Interface: USB Connections: 2 Piece(s) Degree of protection: IP 20

#### Accessories

# Leuze

#### Services

	Part no.	Designation	Article	Description
с. С	S981001	CS10-S-110	Start-up support	Details: Performed at location of customer's choosing, duration: max. 10 hours. Conditions: Devices and connection cables are already mounted, price not including travel costs and, if applicable, accommodation expenses. Restrictions: No mechanical (mounting) and electrical (wiring) work performed, no changes (attachments, wiring, programming) to third-party components in the nearby environment.
	S981005	CS10-T-110	Product training	Details: Location and content to be agreed upon, duration: max. 10 hours. Conditions: Price not including travel costs and, if applicable, accommodation expenses. Restrictions: Travel costs and accommodation expenses charged separately and according to expenditure.

	Note
6	♣ A list with all available accessories can be found on the Leuze website in the Download tab of the article detailed page.