#### **PRK 55** Retro-reflective photoelectric sensor with polarization filter for bottles







0 ... 3.5m





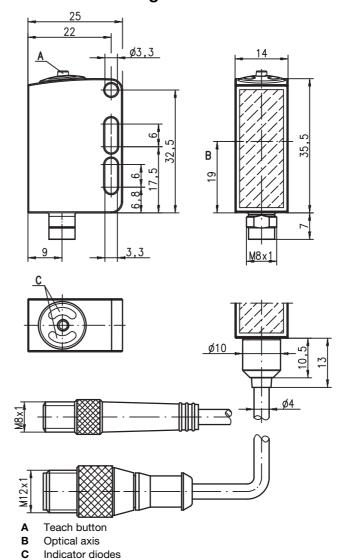
- Polarized retro-reflective photoelectric sensor, autocollimation optics with visible red light
- Particularly suited for highly transparent bottles (PET and glass)
- 316L stainless steel housing in WASH-DOWN-Design
- Enclosed optics design prevents bacterial carry-overs
- ECOLAB and CleanProof+ tested
- Paperless device identification
- Scratch resistant and non-diffusive plastic front cover
- High switching frequency for detection of fast events
- Easy adjustment via lockable teach button or teach input

#### **Accessories:**

#### (available separately)

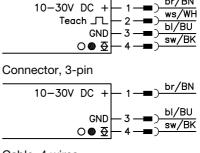
- Cables with M8 or M12 connector (KD ...)
- Cables for food and beverages
- Reflectors for the foods industry
- Reflectors for the pharmaceutical industry
- Reflective tapes
- Mounting devices

# **Dimensioned drawing**



#### **Electrical connection**

Plug connection, 4-pin (with/without cable)



#### Cable, 4 wires

10-30V DC +	br/BN
Teach	ws/WH
GND	ы/вu
O <b>⊕</b>	sw/BK

#### **PRK 55**

# **Specifications**

**Optical data** 

0 ... 3.5m Typ. op. range limit (TK(S) 100x100) 1) see tables

Operating range 2) Light source LED (modulated light)

620nm (visible red light, polarized) Wavelength

**Timing** 

Switching frequency 1000Hz Response time 0.5ms Delay before start-up < 300 ms

**Electrical data** 

10 ... 30 VDC (incl. residual ripple)  $\leq$  15% of  $U_B$ Operating voltage U<sub>B</sub> 4)

Residual ripple Open-circuit current ≤ 18mA

.../6.42 Switching output

1 push-pull switching output pin 4: PNP light switching, NPN dark switching

pin 2: teach input

.../6D.42

1 push-pull switching output pin 4: PNP dark switching, NPN light switching

pin 2: teach input light/dark reversible ≥ (U<sub>B</sub>-2V)/≤ 2V max. 100 mA setting via teach-in

Operating range Indicators

Output current

Green LED ready Yellow LED

light path free light path free, no performance reserve 5) Yellow LED, flashing

Mechanical data

Function characteristics

Signal voltage high/low

AISI 316L stainless steel, DIN X2CrNiMo17132, W.No1.4404 WASH-DOWN-Design Housing design Housing roughness <sup>6)</sup> Ra ≤ 2.5

Connector

AISI 316L stainless steel, DIN X2CrNiMo17132, W.No1.4404 coated plastic (PMMA), scratch resistant and non-diffusive plastic (TPV-PE), non-diffusive with M8 connector: 40g with 200mm cable and M12 connector: 60g with 5000mm cable: 110g Optics cover Operation

Weight

M8 connector, 4-pin, 0.2m cable with M12 connector, 4-pin,

5m cable, 4 x 0.20mm<sup>2</sup>

**Environmental data** 

Connection type

-30°C ... +70°C/-30°C ... +70°C Ambient temp. (operation/storage) 7)

Protective circuit 2, 3 VDE safety class 9) Ш

IP 67, IP 69K 10) Protection class ECOLAB, CleanProof+ Environmentally tested acc. to Light source

exempt group (in acc. with EN 62471) IEC 60947-5-2 Standards applied

UL 508, C22.2 No.14-13 4) 7) 11) Certifications

Chemical resistance tested in accordance with ECOLAB and CleanProof+

(see Remarks)

**Options** 

Teach-in input/activation input

Transmitter active/not active  $\geq$  8 V/ $\leq$  2 V Activation/disable delay ≤ 1 ms Input resistance  $30k\Omega$ 

Typ. operating range limit: max. attainable range without performance reserve Operating range: recommended range with performance reserve

Average life expectancy 100,000h at an ambient temperature of 25°C

For UL applications: for use in class 2 circuits according to NEC only

Display "no performance reserve" as yellow flashing LED is only available in standard teach setting

Typical value for the stainless steel housing

UL certified in the temperature range -30°C to 55°C, operating temperatures of +70°C permissible only briefly (≤ 15min) 2=polarity reversal protection, 3=short circuit protection for all transistor outputs

Rating voltage 50V

10)Only in combination with M12 connector

11) These proximity switches shall be used with UL Listed Cable assemblies rated 30V, 0.24A min, in the field installation

#### **UL REQUIREMENTS**

Enclosure Type Rating: Type 1

For Use in NFPA 79 Applications only.

Adapters providing field wiring means are available from the manufacturer. Refer to manufacturers information.

CAUTION – the use of controls or adjustments or performance of procedures other than those specified herein may result n hazardous radiation exposure.

ATTENTION! Si d'autres dispositifs d'alignement que ceux préconisés ici sont utilisés ou s'il est procédé autrement qu'indiqué, cela peut entraîner une exposition à des rayonnements et un danger pour les personnes

## **Tables**

4 0

Re	flectors in	food quality	Op- ran	erat ige	ing		
1	TK(S)	100x100	0.	3.	0m		
2	TK	40x60	0.	2.	0 m		
3	MTKS	50x50.1	0.	1.	3m		
4	Tape 6	50x50	0.	0 1.2m			
5	TK	20x40	0.	1.	0 m		
1	0			3	3.6		
2	0	2.0	2.4				

1.6

Ph	armaceuti	Operating range	
1	TK(S)	40x60.P	0 1.2m
2	TK	BR53	0 1.0 m
3	TK(S)	20x40.P	0 0.7m
4	TK(S)	20.P	0 0.5 m
5	MTK(S)	14x23.P	0 0.25 m
6	TK	10.P	0 0.2m

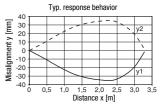
1.2 1.4

1	0						1.2	1.4
2	0					1.0	1.2	
3	0			0.7		8.0		
4	0		0.5		0.6			
5	0	0.25		0.3				
6	0	0.2	0	.25				

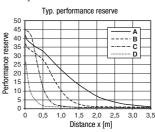
Operating range [m] Typ. operating range limit [m]

= adhesive TKS ... = screw type

# **Diagrams**







TK 100x100

TKS 40x60

TKS 20x40

Tape 4: 50x50

#### Remarks

#### Observe intended use!

- ♥ This product is not a safety sensor and is not intended as personnel protection.
- The product may only be put into
- operation by competent persons. 
  \$\infty\$ Only use the product in accordance with the intended use.

# PRK 55 Retro-reflective photoelectric sensor with polarization filter for bottles

## Order guide

Selection table				N		2	
Equipment <b>Ψ</b>		Order code →	<b>PRK 55/6.42-S8</b> Part no. 50112991	<b>PRK 55/6.42, 200-S12</b> Part no. 50112477	<b>PRK 55/6D.42-S8</b> Part no. 50112992	<b>PRK 55/6D.42, 200-S12</b> Part no. 50112478	<b>PRK 55/6.42, 5000</b> Part no. 50114071
Switching output	1 x push-pull switching output		•	•	•	•	•
Switching function	light switching		•	•			•
	dark switching				•	•	
	light/dark switching configurable		•	•	•	•	•
Connection	M8 connector, metal, 4-pin		•		•		
	M8 connector, metal, 3-pin						
	cable 200mm with M12 connector, 4-pin			•		•	•
	cable 5000mm, 4-wire						•
Configuration	teach-in via button (lockable) and teach input1)		•	•	•	•	•
Indicators	Green LED: ready + teach sequence		•	•	•	•	•
	yellow LED: switching output		•	•	•	•	•
Detection	foils < 20 µm thick						
	foils > 20 µm thick		•	•	•	•	•
	bottles (PET and glass)		•	•	•	•	•

<sup>1)</sup> Teach input not present with 3-pin connector

#### Remarks

- The light spot may not exceed the reflector.
- Preferably use MTK(S) or tape 6.
- For foil 6, the sensor's side edge must be aligned parallel to the side edge of the reflective tape.
- A list of tested chemicals can be found in the first part of the product description.

## Sensor adjustment (teach) via teach button




The sensor is factory-adjusted for maximum operating range.

Recommendation: teach only if the desired objects are not reliably detected.

Prior to teaching:

Clear the light path to the reflector!

The device setting is stored in a fail-safe way. A reconfiguration following voltage interruption or switch-off is thus not required.

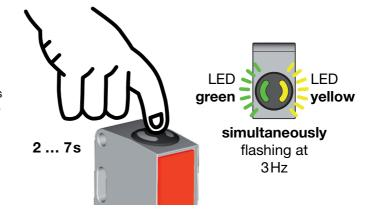


#### Teach for 11% sensor sensitivity (highly transparent bottles and foils with thickness > 20µm)

- Press teach button until both LEDs flash simultaneously.
- Release teach button.
- Ready.



After the teaching, the sensor switches when about 11% of the light beam are covered by the object.



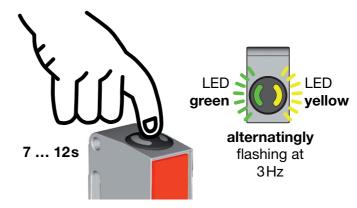
## **PRK 55**

#### Teach for 18% sensor sensitivity (standard bottles)

- Press teach button until both LEDs flash alternatingly.
- Release teach button.
- Ready.

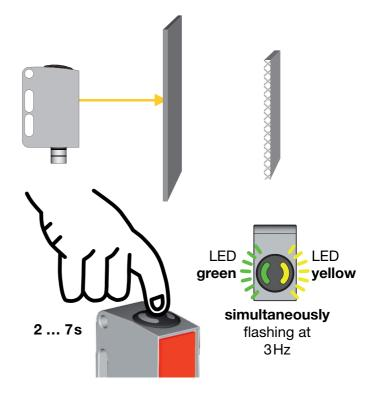
 $\bigcap_{i=1}^{\infty}$ 

After the teaching, the sensor switches when about 18% of the light beam are covered by the object.



#### Teaching for maximum operating range (factory setting at delivery)

- Prior to teaching: <u>Cover</u> the light path to the reflector!
- Press teach button until both LEDs flash <u>simultaneously</u>.
- Release teach button.
- Ready.

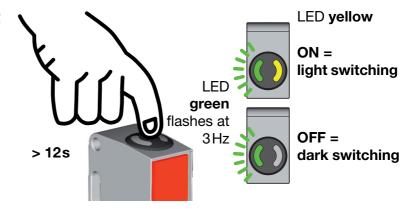


#### Adjusting the switching behavior of the switching output - light/dark switching

 Press teach button until the green LED flashes.
 The yellow LED displays the current setting of the switching output:

ON = output switches on light
OFF = output switches on dark

- Continue to press the teach button in order to change the switching behavior.
- Release teach button.
- Ready.



PRK 55/6(D).42... - 06 2017/11

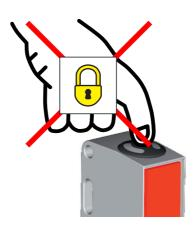
# PRK 55 Retro-reflective photoelectric sensor with polarization filter for bottles

## Locking the teach button via the teach input

 $\int$ 

A **static high signal** (≥ 4ms) at the teach input locks the teach button on the device if required, such that no manual operation is possible (e.g., protection from erroneous operation or manipulation).

If the teach input is not connected or if there is a static low signal, the button is unlocked and can be operated freely.



# Sensor adjustment (teach) via teach input

The following description applies to PNP switching logic!

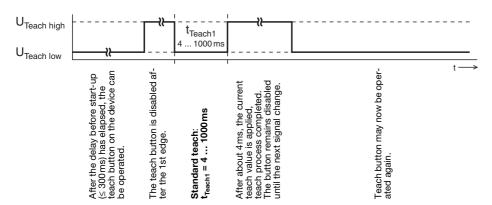
U<sub>Teach low</sub> ≤ 2V

 $U_{Teach\ high} \ge (U_B-2V)$ 

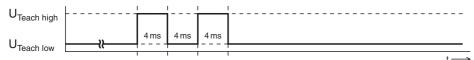
Prior to teaching: Clear the light path to the reflector!

The device setting is stored in a fail-safe way. A reconfiguration following voltage interruption or switch-off is thus not required.

## <u>Teach for 11% sensor sensitivity</u> (highly transparent bottles and foils with thickness > 20μm)</u>



# Quick teach for 11% sensor sensitivity (highly transparent bottles and foils with thickness > 20µm)





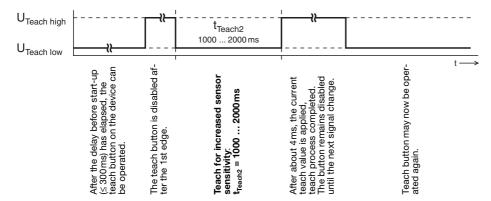
Shortest teaching duration for this teaching: approx. 12ms

 $\bigcap_{i=1}^{n}$ 

After the teaching, the sensor switches when about 11 % of the light beam are covered by the object.

## **PRK 55**

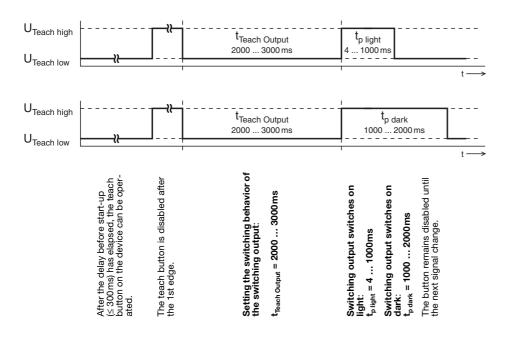
## Teach for 18% sensor sensitivity (standard bottles)



After the teaching, the sensor switches when about 18% of the light beam are covered by the object.



## Adjusting the switching behavior of the switching output - light/dark switching



PRK 55/6(D).42... - 06 2017/11