

## **Technical data sheet** Throughbeam photoelectric sensor Part no.: 50117694 LS5/9D



The Sensor People In der Braike 1, 73277 Owen

Leuze electronic GmbH + Co. KG info@leuze.com • www.leuze.com Phone: +49 7021 573-0 • Fax: +49 7021 573-199 5

Transmitter

Throughbeam principle

Deactivation input

## **Technical data**

# Leuze

#### **Basic data**

Series **Operating principle** Device type

**Special version** 

Special version

#### **Optical data**

Operating range	Guaranteed operating range
Operating range	0 10 m
Operating range limit	Typical operating range
Operating range limit	0 15 m
Light source	LED, Red
LED light wavelength	620 nm
LED group	Exempt group (in acc. with EN 62471)
Transmitted-signal shape	Pulsed

#### **Electrical data**

Protective circuit

Protective circuit		Polarity reversal protection
		Short circuit protected
	Performance data	
	Supply voltage U <sub>B</sub>	10 30 V, DC, Incl. residual ripple
	Residual ripple	0 15 %, From U <sub>B</sub>
	Open-circuit current	0 15 mA
	Inputs	
	Number of deactivation inputs	2 Piece(s)
Deactivation inputs		
	Deactivation input 1	
	Active switching state	Low
	Depetivetien innut 2	
	Deactivation input 2	High
	Active switching state	High

#### Timing

Readiness delay

#### Connection

Connection 1				
Function	Signal IN			
	Voltage supply			
Type of connection	Cable			
Cable length	2,000 mm			
Sheathing material	PUR			
Cable color	Black			
Number of conductors	4 -wire			
Wire cross section	0.2 mm²			

300 ms

Dimension (W x H x L)	14 mm x 32.5 mm x 20.2 mm
Housing material	Plastic
Plastic housing	ABS
Lens cover material	Plastic
Net weight	70 g
Housing color	Black
	Red
Operation and display	
Type of display	LED
Number of LEDs	2 Piece(s)
Environmental data	
Ambient temperature, operation	-40 60 °C
Ambient temperature, storage	-40 70 °C
Certifications	
Degree of protection	IP 67
Protection class	III
Certifications	c UL US
Standards applied	IEC 60947-5-2
Classification	
Customs tariff number	85365019
Customs tariff number eCl@ss 5.1.4	85365019 27270901
eCl@ss 5.1.4	27270901
eCl@ss 5.1.4 eCl@ss 8.0	27270901 27270901
eCl@ss 5.1.4 eCl@ss 8.0 eCl@ss 9.0	27270901 27270901 27270901

EC002716

EC002716

EC002716

Mechanical data

**ETIM 5.0** 

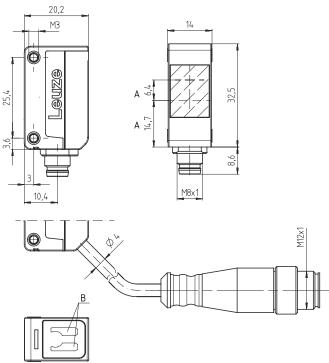
**ETIM 6.0** 

**ETIM 7.0** 

## **Dimensioned drawings**



All dimensions in millimeters



#### **Electrical connection**

**Connection 1** 

Conductor color

Function	Signal IN
	Voltage supply
Type of connection	Cable
Cable length	2,000 mm
Sheathing material	PUR
Cable color	Black
Number of conductors	4 -wire
Wire cross section	0.2 mm²

Brown V/+		· · · · · · · · · · · · · · · · · · ·
	Brown	V+
White In2	White	In2
Blue GND	Blue	GND
Black In1	Black	In1

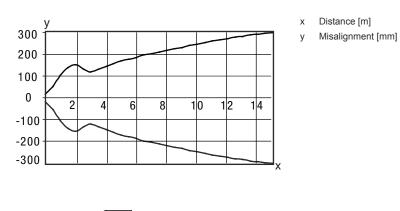
Conductor assignment

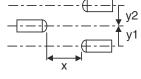
A Optical axisB Indicator diode

#### Diagrams

## Leuze

Typ. response behavior





## **Operation and display**

LED	Display	Meaning
1	Green, continuous light	Operational readiness
2	Yellow, continuous light	Transmitted beam active

#### Suitable receivers

 Part no.	Designation	Article	Description
50117688	LE5/2N	Throughbeam photoelectric sensor receiver	Operating range limit: 0 15 m Supply voltage: DC Digital switching outputs: 2 Piece(s) Switching output 1: Transistor, NPN, Light switching Switching output 2: Transistor, NPN, Dark switching Switching frequency: 500 Hz Connection: Cable, 2,000 mm, 4 -wire
50117691	LE5/4P	Throughbeam photoelectric sensor receiver	Operating range limit: 0 15 m Supply voltage: DC Digital switching outputs: 2 Piece(s) Switching output 1: Transistor, PNP, Light switching Switching output 2: Transistor, PNP, Dark switching Switching frequency: 500 Hz Connection: Cable, 2,000 mm, 4 -wire
50135925	LE5/N	Throughbeam photoelectric sensor receiver	Operating range limit: 0 12 m Supply voltage: DC Digital switching outputs: 1 Piece(s) Switching output 1: Transistor, NPN, Dark switching Switching frequency: 500 Hz Connection: Cable, 2,000 mm, 3 -wire
50135926	LE5/P	Throughbeam photoelectric sensor receiver	Operating range limit: 0 12 m Supply voltage: DC Digital switching outputs: 1 Piece(s) Switching output 1: Transistor, PNP, Dark switching Switching frequency: 500 Hz Connection: Cable, 2,000 mm, 3 -wire

#### Part number code

Part designation: AAA5d.EE/ ff-GG-hh-I



AAA5	Operating principle / construction HT5: diffuse reflection sensor with background suppression LS5: throughbeam photoelectric sensor transmitter LE5: throughbeam photoelectric sensor receiver ET5: energetic diffuse reflection sensor FT5: diffuse reflection sensor with fading PRK5: retro-reflective photoelectric sensor with polarization filter
d	Light type n/a: red light I: infrared light
EE	Equipment 1: adjustable range M: for semi-transparent objects H: for the detection of transparent films X: reinforced fading 3: teach-in via button R: combination product for reflector DTKS 30x50
ff	Switching output / function / OUT1OUT2 (OUT1 = pin 4, OUT2 = pin 2) 2: NPN transistor output, light switching N: NPN transistor output, dark switching 4: PNP transistor output, light switching P: PNP transistor output, dark switching X: pin not used 9: deactivation input (deactivation with high signal) D: deactivation input (deactivation with low signal)
GG	Version P1: narrow light beam
hh	Electrical connection n/a: cable, standard length 2000 mm, 4-wire M8: M8 connector, 4-pin (plug) M8.3: M8 connector, 3-pin (plug) 200-M8: cable, length 200 mm with M8 connector, 4-pin, axial (plug) 200-M8.3: cable, length 200 mm with M8 connector, 3-pin, axial (plug) 200-M12: cable, length 200 mm with M12 connector, 4-pin, axial (plug) M8.1: Snap-in, M8 connector, 4-pin (plug)
I	Configuration P1: different configuration
Note	

	Observe intended use!
	✤ This product is not a safety sensor and is not intended as personnel protection.
	✤ The product may only be put into operation by competent persons.
	♦ Only use the product in accordance with its intended use.

♦ A list with all available device types can be found on the Leuze website at www.leuze.com.

#### For UL applications:

♦ Only for use in "class 2" circuits

These proximity switches shall be used with UL Listed Cable assemblies rated 30V, 0.5A min, in the field installation, or equivalent (categories: CYJV/ CYJV7 or PVVA/PVVA7)

### **Further information**



+ Sum of the output currents for both outputs, 50 mA for ambient temperatures > 40  $^\circ\text{C}$ 

### Accessories

#### Mounting technology - Mounting brackets

	Part no.	Designation	Article	Description
5.	50118542	BT 200M.5	Mounting bracket	Design of mounting device: Angle, L-shape Fastening, at system: Through-hole mounting Mounting bracket, at device: Screw type, Suited for M3 screws Type of mounting device: Adjustable Material: Stainless steel
	50124651	BT 205M-10SET	Mounting device set	Design of mounting device: Angle, L-shape Fastening, at system: Through-hole mounting Mounting bracket, at device: Screw type Type of mounting device: Rigid Material: Metal

## Mounting technology - Rod mounts

	Part no.	Designation	Article	Description
a	50117829	BTP 200M-D12	Mounting system	Design of mounting device: Protection hood Fastening, at system: For 12 mm rod Mounting bracket, at device: Screw type Type of mounting device: Clampable, Adjustable, Turning, 360° Material: Metal
	50117255	BTU 200M-D12	Mounting system	Design of mounting device: Mounting system Fastening, at system: For 12 mm rod, Sheet-metal mounting Mounting bracket, at device: Screw type, Suited for M3 screws Type of mounting device: Clampable, Adjustable, Turning, 360° Material: Metal

	Note
0	S A list with all available accessories can be found on the Leuze website in the Download tab of the article detailed page.