


Technical data sheet Light curtain receiver Part no.: 50118781 CML730i-R10-1280.A/L-M12



The Sensor People In der Braike 1, 73277 Owen

Leuze electronic GmbH + Co. KG info@leuze.com • www.leuze.com

Phone: +49 7021 573-0 • Fax: +49 7021 573-199

Technical data

Leuze

Basic data Series 730 **Operating principle** Throughbeam principle Device type Receiver Contains 2x BT-NC sliding block Application Detection of transparent objects Object measurement **Special version** Special version Crossed-beam scanning Diagonal-beam scanning Parallel-beam scanning **Optical data** Operating range Guaranteed operating range **Operating range** 0.3 ... 9.5 m Operating range, transparent media 0.3 ... 3.5 m **Operating range limit** Typical operating range Operating range limit 0.2 ... 12 m Measurement field length 1,280 mm Number of beams 128 Piece(s) Beam spacing 10 mm **Measurement data** Minimum object diameter 20 mm **Electrical data** Protective circuit Polarity reversal protection Short circuit protected Transient protection Performance data Supply voltage U_B 18 ... 30 V, DC 0 ... 15 %, From U_B **Residual ripple** 0 ... 270 mA, The specified values refer **Open-circuit current** to the entire package consisting of transmitter and receiver. Inputs/outputs selectable 100 mA Output current, max. Input resistance 6,000 Ω Number of inputs/outputs selectable 4 Piece(s) Туре Inputs/outputs selectable Voltage type, outputs DC Switching voltage, outputs Typ. U_B / 0 V Voltage type, inputs DC Switching voltage, inputs high: ≥6V low: ≤4V Input/output 1 Activation/disable delay 0 ... 1 ms Timing Readiness delay 450 ms Cycle time 1.43 ms Response time per beam 10 µs Interface IO-Link Туре

IO-Link	
COM mode	COM2
Specification	V1.0.1
	V1.1
Min. cycle time	COM2 = 2.3 ms
Service interface	
Гуре	IO-Link
IO-Link	
Function	Configuration via software
	Service
Connection	
Number of connections	2 Piece(s)
Plug outlet	Axial
Connection 1	Configuration
Function	Configuration interface
	Signal IN
	Signal OUT Voltage supply
Type of connection	Connector
Thread size	M12
Туре	Male
Material	Metal
No. of pins	8 -pin
Encoding	A-coded
0	
Connection 2	
Function	Connection to transmitter
Type of connection	Connector
Thread size	M12
Туре	Female
Material	Metal
No. of pins	5 -pin
Encoding	A-coded
Mechanical data	
Design	Cubic
Dimension (W x H x L)	29 mm x 35.4 mm x 1,355 mm
lousing material	Metal
Metal housing	Aluminum
ens cover material	Plastic
Net weight	1,450 g
Housing color	Silver
Type of fastening	Groove mounting
	Via optional mounting device
Operation and display	
· · · · · · · · · · · · · · · · · · ·	LED
Type of display	
Type of display	OI ED display
	OLED display
Number of LEDs	2 Piece(s)
Number of LEDs	2 Piece(s) Software
Number of LEDs Type of configuration	2 Piece(s) Software Teach-in
Number of LEDs Type of configuration	2 Piece(s) Software
Type of display Number of LEDs Type of configuration Operational controls Environmental data	2 Piece(s) Software Teach-in
Number of LEDs Type of configuration Operational controls	2 Piece(s) Software Teach-in

+ Co. KG info@leuze.com • www.leuze.com wen Phone: +49 7021 573-0 • Fax: +49 7021 573-199

Technical data

Leuze

Certifications

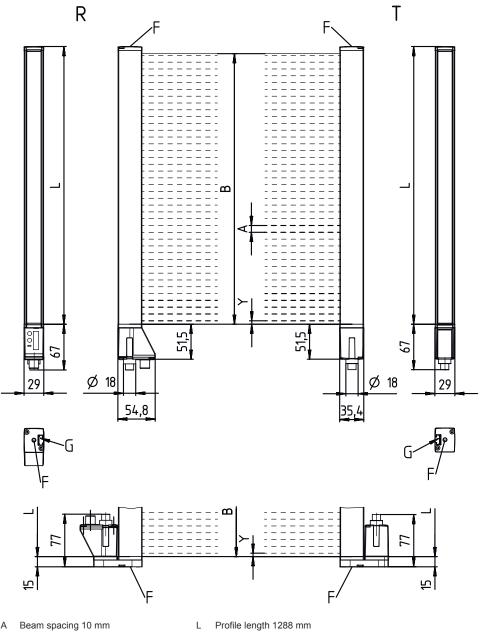
Degree of protection	IP 65
Protection class	III
Certifications	c CSA US
Standards applied	IEC 60947-5-2

Classification

Customs tariff number	90314990
eCl@ss 5.1.4	27270910
eCl@ss 8.0	27270910
eCl@ss 9.0	27270910
eCl@ss 10.0	27270910
eCl@ss 11.0	27270910
ETIM 5.0	EC002549
ETIM 6.0	EC002549
ETIM 7.0	EC002549
i@ss 9.0 i@ss 10.0 i@ss 11.0 iM 5.0 iM 6.0	27270910 27270910 27270910 EC002549 EC002549

Dimensioned drawings

All dimensions in millimeters



Beam spacing 10 mm А

Fastening groove

- В Measurement field length 1280 mm
- F M6 thread

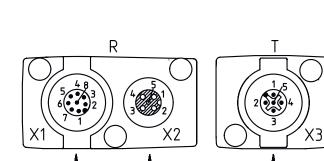
G

- Transmitter Т
- R Receiver Υ
- 5 mm



Dimensioned drawings





A PWR / SW IN / OUT

Electrical connection

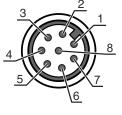
Connection 1

À

Function	Configuration interface
	Signal IN
	Signal OUT
	Voltage supply
Type of connection	Connector
Thread size	M12
Туре	Male
Material	Metal
No. of pins	8 -pin
Encoding	A-coded

Pin Pin assignment

3 GND 4 IO-Link 5 IO2			
3 GND 4 IO-Link 5 IO2 6 IO3 7 IO4	1	V+	
4 IO-Link 5 IO2 6 IO3 7 IO4	2	IO1	
5 IO2 6 IO3 7 IO4	3	GND	
6 103 7 104	4	IO-Link	
7 IO4	5	102	
	6	103	
8 GND	7	104	
	8	GND	



Connection 2

Function	Connection to transmitter
Type of connection	Connector
Thread size	M12
Туре	Female
Material	Metal
No. of pins	5 -pin
Encoding	A-coded

Pin Pin assignment

1	FE/SHIELD
2	V+
3	GND
4	RS 485 Tx+
5	RS 485 Tx-



Operation and display

LED

2

1	Display	Meaning	
	Green, continuous light	Operational readiness	
	Green, flashing	Teach / error	
	Yellow, continuous light	Light path free, with function reserve	
	Yellow, flashing	No function reserve	
	Off	Object detected	

Suitable transmitters

 Part no.	Designation	Article	Description
50118619	CML730i-T10- 1280.A-M12	Light curtain transmitter	Operating range: 0.3 9.5 m Connection: Connector, M12, Axial, 5 -pin

Part number code

Part designation: CML7XXi-YZZ-AAAA.BCCCDDD-EEEFFF

CML	Operating principle Measuring light curtain
7XXi	Series 720i: 720i series 730i: 730i series
Y	Device type T: transmitter R: receiver
22	Beam spacing 05: 5 mm 10: 10 mm 20: 20 mm 40: 40 mm
AAAA	Measurement field length [mm], dependent on beam spacing
В	Equipment A: connector outlet, axial R: rear connector outlet
ccc	Interface L: IO-Link /CN: CANopen /PB: PROFIBUS /PN: PROFINET /CV: Analog current and voltage output /D3: RS 485 Modbus
DDD	Special equipment -PS: Power Setting
EEE	Electrical connection M12: M12 connector
FFF	-EX: Explosion protection
Note	
A list wi	th all available device types can be found on the Leuze website at www.leuze.com.

Leuze

Notes

Observe intended use!

✤ This product is not a safety sensor and is not intended as personnel protection.

 $\ensuremath{^{\ensuremath{\Downarrow}}}$ The product may only be put into operation by competent persons.

 $\ensuremath{^{\ensuremath{\Downarrow}}}$ Only use the product in accordance with its intended use.

	For UL applications:
A	 For UL applications, use is only permitted in Class 2 circuits in accordance with the NEC (National Electric Code). These proximity switches shall be used with UL Listed Cable assemblies rated 30V, 0.5A min, in the field installation, or equivalent (categories: CYJV/ CYJV7 or PVVA/PVVA7)

Accessories

Connection technology - Connection cables

	Part no.	Designation	Article	Description
	50135128	KD S-M12-8A-P1-050	Connection cable	Connection 1: Connector, M12, Axial, Female, A-coded, 8 -pin Connection 2: Open end Shielded: Yes Cable length: 5,000 mm Sheathing material: PUR

Connection technology - Interconnection cables

	Part no.	Designation	Article	Description
	50129781	KDS DN-M12-5A- M12-5A-P3-050	Interconnection cable	Suitable for interface: IO-Link, DeviceNet, CANopen Connection 1: Connector, M12, Axial, Female, A-coded, 5 -pin Connection 2: Connector, M12, Axial, Male, A-coded, 5 -pin Shielded: Yes Cable length: 5,000 mm Sheathing material: PUR

Mounting technology - Mounting brackets

 Part no.	Designation	Article	Description
 50142900	BT 700M.5-2SET	Mounting device set	Design of mounting device: Bracket mounting Fastening, at system: Through-hole mounting, T slotted hole Mounting bracket, at device: Screw type, Sliding block Type of mounting device: Rigid Material: Steel

7/8

Leuze

Accessories

Leuze

Mounting technology - Swivel mounts

	Part no.	Designation	Article	Description
ęę.	429046	BT-2R1	Mounting bracket set	Fastening, at system: Through-hole mounting Mounting bracket, at device: Clampable Type of mounting device: Turning, 360° Material: Metal, Plastic

Configuration devices

 Part no.	Designation	Article	Description
50121098	SET MD12-US2-IL1.1 + Zub.	Diagnostics set	Interface: USB Connections: 2 Piece(s) Degree of protection: IP 20

Services

 Part no.	Designation	Article	Description
S981001	CS10-S-110	Start-up support	Details: Performed at location of customer's choosing, duration: max. 10 hours. Conditions: Devices and connection cables are already mounted, price not including travel costs and, if applicable, accommodation expenses. Restrictions: No mechanical (mounting) and electrical (wiring) work performed, no changes (attachments, wiring, programming) to third-party components in the nearby environment.
S981005	CS10-T-110	Product training	Details: Location and content to be agreed upon, duration: max. 10 hours. Conditions: Price not including travel costs and, if applicable, accommodation expenses. Restrictions: Travel costs and accommodation expenses charged separately and according to expenditure.

Note

& A list with all available accessories can be found on the Leuze website in the Download tab of the article detailed page.