

# **Technical data sheet** Diffuse sensor with background

Part no.: 50129388 HT3C.V/4P



The Sensor People In der Braike 1, 73277 Owen

Leuze electronic GmbH + Co. KG info@leuze.com • www.leuze.com Phone: +49 7021 573-0 • Fax: +49 7021 573-199

We reserve the right to make technical changes eng • 2021-01-20

## **Technical data**

#### **Basic data**

Series	3C
Operating principle	Diffuse reflection principle with back- ground suppression
Application	Detection of high-gloss or polished surfaces
	Detection of transparent objects

V-optics

## Special version

Special version

### **Optical data**

Black-white error	< 10% up to 100 mm
Operating range	Guaranteed operating range
Operating range, white 90%	0.015 0.15 m
Operating range, gray 18%	0.015 0.13 m
Operating range, black 6%	0.015 0.11 m
Operating range limit	Typical operating range
Operating range limit	0.015 0.15 m
Adjustment range	20 150 mm
Beam path	Focused
Light source	LED, Red
LED light wavelength	633 nm
Transmitted-signal shape	Pulsed
LED group	Exempt group (in acc. with EN 62471)
Type of light spot geometry	Round
Light beam exit	Front 11° angle
Focus	Fixed
Focal distance	150 mm

#### **Electrical data**

Protective circuit

Performance data	
Supply voltage U <sub>B</sub>	10 30 V, DC, Incl. residual ripple
Residual ripple	0 15 %, From U <sub>B</sub>
Open-circuit current	0 15 mA

Polarity reversal protection Short circuit protected

#### Outputs

Number of digital switching outputs 2 Piece(s)

Switching outputs	
Voltage type	DC
Switching current, max.	100 mA
Switching voltage	high: ≥(U <sub>B</sub> -2V)
	Low: ≤2V
Switching output 1 Switching element	Transistor, PNP
Switching principle	Light switching
Switching output 2 Switching element	Transistor, PNP
Switching principle	Dark switching

## Timing

Switching frequency	1,000 Hz
Response time	0.5 ms
Readiness delay	300 ms
Response jitter	166 µs

Function         Signal OUT Voltage supply           Type of connection         Cable           Cable length         2,000 mm           Sheathing material         PUR
Type of connection     Cable       Cable length     2,000 mm       Sheathing material     PUR
Cable length     2,000 mm       Sheathing material     PUR
Sheathing material PUR
Cable color Black
Number of conductors 4 -wire
Wire cross section 0.2 mm <sup>2</sup>

#### **Mechanical data**

Dimension (W x H x L)	11.4 mm x 34.2 mm x 18.3 mm	
Housing material	Plastic	
Plastic housing	PC-ABS	
Lens cover material	Plastic / PMMA	
Net weight	50 g	
Housing color	Red	
Type of fastening	Through-hole mounting	
	Via optional mounting device	
Compatibility of materials	ECOLAB	

#### **Operation and display**

Type of display	LED	
Number of LEDs	2 Piece(s)	
Operational controls	Multiturn potentiometer	
Function of the operational control	Range adjustment	
Environmental data		
Ambient temperature, operation	-40 60 °C	
Ambient temperature, storage	-40 70 °C	
Certifications		
Degree of protection	IP 67	
	IP 69K	

Protection class	III
Certifications	c UL US
Standards applied	IEC 60947-5-2

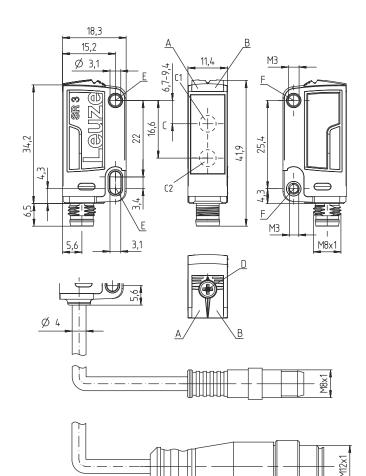
#### Classification

Customs tariff number	85365019
eCl@ss 5.1.4	27270904
eCl@ss 8.0	27270904
eCl@ss 9.0	27270904
eCl@ss 10.0	27270904
eCl@ss 11.0	27270904
ETIM 5.0	EC002719
ETIM 6.0	EC002719
ETIM 7.0	EC002719



## **Dimensioned drawings**

All dimensions in millimeters



- A Green LED
- B Yellow LED
- C Optical axis
- C1 Receiver
- C2 Transmitter D Multiturn potentiome
- D Multiturn potentiometerE Mounting sleeve (standard)
- F Threaded sleeve (3C.B series)

**Connection 1** Signal OUT Function Voltage supply Type of connection Cable Cable length 2,000 mm Sheathing material PUR Cable color Black Number of conductors 4 -wire Wire cross section 0.2 mm<sup>2</sup>

#### **Conductor color**

**Electrical connection** 

#### **Conductor assignment**

Brown	V+
White	OUT 2
Blue	GND
Black	OUT 1



 Leuze electronic GmbH + Co. KG
 info@leuze.com • www.leuze.com

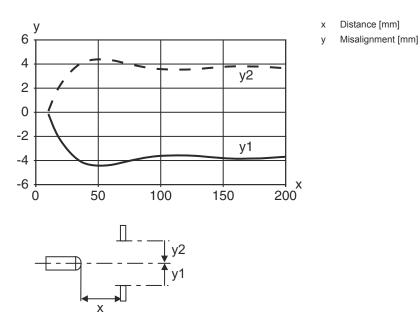
 The Sensor People
 In der Braike 1, 73277 Owen
 Phone: +49 7021 573-0 • Fax: +49 7021 573-199

Leuze

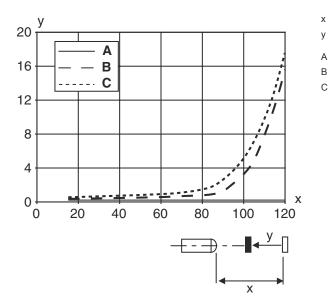
## Diagrams

# Leuze

Typ. response behavior (white 90%)



Typ. black/white behavior



## **Operation and display**

LED	Display	Meaning
1	Green, continuous light	Operational readiness
2	Yellow, continuous light	Object detected

Range [mm]

White 90%

Gray 18%

Black 6%

Reduction of range [mm]

## Part number code



Part designation: AAA 3C d EE-f.GG H/i J-K

АААЗС	Operating principle / construction HT3C: diffuse reflection sensor with background suppression LS3C: throughbeam photoelectric sensor transmitter LE3C: throughbeam photoelectric sensor receiver PRK3C: retro-reflective photoelectric sensor with polarization filter			
d	Light type n/a: red light l: infrared light			
EE	Light source n/a: LED L1: laser class 1 L2: laser class 2			
f	Preset range (optional) n/a: operating range acc. to data sheet xxxF: preset range [mm]			
GG	Equipment n/a: standard A: autocollimation principle (single lens) for positioning tasks B: housing model with two M3 threaded sleeves, brass F: permanently set range L: long light spot S: small light spot T: autocollimation principle (single lens) for highly transparent bottles without tracking TT: autocollimation principle (single lens) for highly transparent bottles with tracking V: V-optics XL: extra long light spot X: extended model			
н	Operating range adjustment n/a with HT: range adjustable via 8-turn potentiometer n/a with retro-reflective photoelectric sensors (PRK): operating range not adjustable 1: 270° potentiometer 3: teach-in via button 6: auto-teach			
I	Switching output/function OUT 1/IN: Pin 4 or black conductor         2: NPN transistor output, light switching         N: NPN transistor output, dark switching         4: PNP transistor output, light switching         P: PNP transistor output, dark switching         6: push-pull switching output, PNP light switching, NPN dark switching         G: push-pull switching output, PNP dark switching, NPN light switching         L: IO-Link interface (SIO mode: PNP light switching, NPN dark switching)         8: activation input (activation with high signal)         X: pin not used         1: IO-Link / light switching (NPN) / dark switching (PNP)			
J	Switching output / function OUT 2/IN: pin 2 or white conductor         2: NPN transistor output, light switching         N: NPN transistor output, dark switching         4: PNP transistor output, light switching         P: PNP transistor output, dark switching         6: push-pull switching output, PNP light switching, NPN dark switching         G: push-pull switching output, PNP dark switching, NPN light switching         W: warning output         X: pin not used         8: activation input (activation with high signal)         9: deactivation input (deactivation with high signal)         T: teach-in via cable			
ĸ	Electrical connection n/a: cable, standard length 2000 mm, 4-wire 5000: cable, standard length 5000 mm, 4-wire M8: M8 connector, 4-pin (plug) M8.3: M8 connector, 3-pin (plug) 200-M8: cable, length 200 mm with M8 connector, 4-pin, axial (plug) 200-M8.3: cable, length 200 mm with M8 connector, 3-pin, axial (plug) 200-M12: cable, length 200 mm with M12 connector, 4-pin, axial (plug)			
Note				

## **Notes**

## **Observe intended use!**

b This product is not a safety sensor and is not intended as personnel protection.

b The product may only be put into operation by competent persons.

b Only use the product in accordance with its intended use.



For UL applications:

b For UL applications, use is only permitted in Class 2 circuits in accordance with the NEC (National Electric Code).

🗞 These proximity switches shall be used with UL Listed Cable assemblies rated 30V, 0.5A min, in the field installation, or equivalent (categories: CYJV/ CYJV7 or PVVA/PVVA7)

## **Further information**

- Light source: Average life expectancy 100,000 h at an ambient temperature of 25 °C
- Response time: For short decay times, an ohmic load of approx. 5kOhm is recommended
- Sum of the output currents for both outputs, 50 mA for ambient temperatures > 40 °C

## Accessories

## Mounting technology - Mounting brackets

	Part no.	Designation	Article	Description
Sec. 1	50060511	BT 3	Mounting device	Design of mounting device: Angle, L-shape Fastening, at system: Through-hole mounting Mounting bracket, at device: Screw type Type of mounting device: Rigid Material: Metal

## Mounting technology - Rod mounts

	Part no.	Designation	Article	Description
j:	50117255	BTU 200M-D12	Mounting system	Design of mounting device: Mounting system Fastening, at system: For 12 mm rod, Sheet-metal mounting Mounting bracket, at device: Screw type, Suited for M3 screws Type of mounting device: Clampable, Adjustable, Turning, 360° Material: Metal



b A list with all available accessories can be found on the Leuze website in the Download tab of the article detailed page.

Leuze electronic GmbH + Co. KG info@leuze.com • www.leuze.com

Phone: +49 7021 573-0 • Fax: +49 7021 573-199

We reserve the right to make technical changes eng • 2021-01-20

Leuze