

## **Technical data sheet** Safety light curtain receiver

Part no.: 68001334 MLC510R30-450/V



The Sensor People In der Braike 1, 73277 Owen

Leuze electronic GmbH + Co. KG info@leuze.com • www.leuze.com

Phone: +49 7021 573-0 • Fax: +49 7021 573-199

We reserve the right to make technical changes eng • 2021-01-28

### **Technical data**

# Leuze

#### **Basic data**

Series	MLC 500
Device type	Receiver
Contains	2x BT-NC sliding block
Application	Hand protection

#### **Functions**

Function package Functions

Basic
Automatic start/restart
Transmission channel changeover

#### **Characteristic parameters**

Туре	4, IEC/EN 61496
SIL	3, IEC 61508
SILCL	3, IEC/EN 62061
Performance Level (PL)	e, EN ISO 13849-1
PFH <sub>D</sub>	7.73E-09 per hour
Mission time T <sub>M</sub>	20 years, EN ISO 13849-1
Category	4, EN ISO 13849

30 mm

450 mm

#### **Protective field data**

Resolution Protective field height

#### **Optical data**

Synchronization	Optical between transmitter and receiver

#### **Electrical data**

Protective circuit

Performance data Supply voltage U<sub>B</sub> Current consumption, max. Fuse

24 V, DC, -20 ... 20 % 150 mA 2 A semi time-lag

Overvoltage protection

Short circuit protected

#### Outputs

Number of safety-related switching 2 Piece(s) outputs (OSSDs)

Safety-related switching outputs		
Туре	Safety-related switching output OSSD	
Switching voltage high, min.	18 V	
Switching voltage low, max.	2.5 V	
Switching voltage, typ.	22.5 V	
Voltage type	DC	
Current load, max.	380 mA	
Load inductivity	2,000 µH	
Load capacity	0.3 μF	
Residual current, max.	0.2 mA	
Residual current, typ.	0.002 mA	
Voltage drop	1.5 V	

Safety-related switching output 1		
Assignment Connection 1, pin 2		
Switching element	Transistor, PNP	

#### Safety-related switching output 2 Assignment Connection 1, pin 4 Switching element

Transistor, PNP

#### Timina

Tining		
Response time	5 ms	
Restart delay time	100 ms	
Connection		
Number of connections	1 Piece(s)	
Connection 1		
Function	Machine interface	
Type of connection	Connector	
Thread size	M12	
Material	Metal	
No. of pins	5 -pin	
Cable properties Permissible conductor cross section, typ.	0.25 mm²	
Length of connection cable, max.	100 m	
Permissible cable resistance to load, max.	200 Ω	
Mechanical data		
Dimension (W x H x L)	29 mm x 516 mm x 35.4 mm	
Housing material	Metal	
Metal housing	Aluminum	
Lens cover material	Plastic / PMMA	
Material of end caps	Diecast zinc	
Net weight	600 g	
Housing color	Yellow, RAL 1021	

Groove mounting

Mounting bracket

Swivel mount

I FD

2 Piece(s)

Mounting on Device Column

#### **Operation and display**

Type of fastening

#### Type of display Number of LEDs

#### **Environmental data**

Ambient temperature, operation	0 55 °C
Ambient temperature, storage	-30 70 °C
Relative humidity (non-condensing)	0 95 %

#### Certifications

Degree of protection	IP 65
Protection class	III
Certifications	c CSA US
	c TÜV NRTL US
	S Mark
	TÜV Süd
Vibration resistance	200 m/s <sup>2</sup>
Shock resistance	400 m/s <sup>2</sup>
US patents	US 6,418,546 B

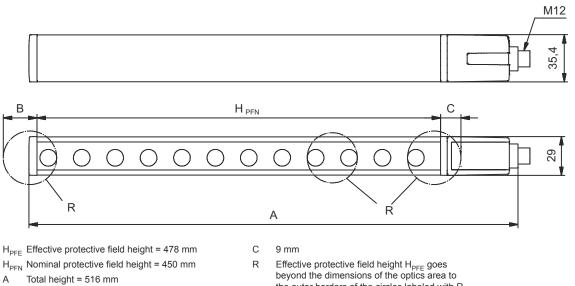
### **Technical data**

Customs tariff number	85365019
eCl@ss 5.1.4	27272704
eCl@ss 8.0	27272704
eCl@ss 9.0	27272704
eCl@ss 10.0	27272704
eCl@ss 11.0	27272704
ETIM 5.0	EC002549
ETIM 6.0	EC002549
ETIM 7.0	EC002549

### **Dimensioned drawings**

All dimensions in millimeters

#### Calculation of the effective protective field height $H_{PFF} = H_{PFN} + B + C$



В 19 mm the outer borders of the circles labeled with R.

### **Electrical connection**

#### **Connection 1**

Function	Machine interface
Type of connection	Connector
Thread size	M12
Туре	Male
Material	Metal
No. of pins	5 -pin
Encoding	A-coded
Connector housing	FE/SHIELD

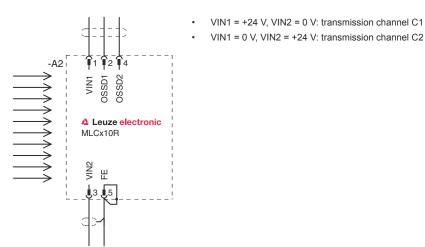
Leuze

### **Electrical connection**

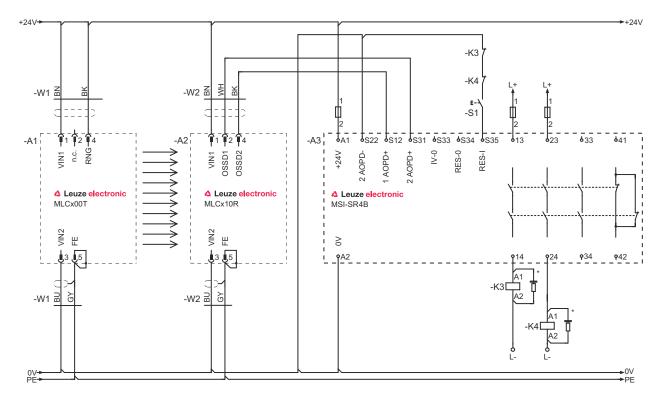
Pin	Pin assignment	Conductor color	2
1	VIN1	Brown	
2	OSSD1	White	
3	VIN2	Blue	3
4	OSSD2	Black	
5	FE/SHIELD	Gray	4

### **Circuit diagrams**

Connection diagram receiver



Circuit diagram example with downstream MSI-SR4B safety relay



Leuze

### **Operation and display**



LED	Display	Meaning
1	Off	Device switched off
	Red, continuous light	OSSD off.
	Red, flashing, 1 Hz	External error
	Red, flashing, 10 Hz	Internal error
	Green, flashing, 1 Hz	OSSD on, weak signal
	Green, continuous light	OSSD on
2	Off	Transmission channel C1
	Red, continuous light	OSSD off, transmission channel C2

### Suitable transmitters

Part	t no. 🛛 🛛	Designation	Article	Description
6800	D0334 N		transmitter	Resolution: 30 mm Protective field height: 450 mm Operating range: 0 10 m Connection: Connector, M12, Metal, 5 -pin

### Part number code

Part designation: MLCxyy-za-hhhhei-ooo

MIC Safety light curtain

MLC	Safety light curtain
x	Series 3: MLC 300 5: MLC 500
уу	Function classes 00: transmitter 01: transmitter (AIDA) 02: transmitter with test input 10: basic receiver - automatic restart 11: basic receiver - automatic restart (AIDA) 20: standard receiver - EDM/RES selectable 30: extended receiver - blanking/muting
Z	Device type T: transmitter R: receiver
а	Resolution           14: 14 mm           20: 20 mm           30: 30 mm           40: 40 mm           90: 90 mm
hhhh	Protective field height 150 … 3000: from 150 mm to 3000 mm
e	Host/Guest (optional) H: Host MG: Middle Guest G: Guest
i	Interface (optional) /A: AS-i
000	Option /V: high Vibration-proof EX2: explosion protection (zones 2 + 22) SPG: Smart Process Gating
N	Note

A list with all available device types can be found on the Leuze website at www.leuze.com.

 The Sensor People
 In der Braike 1, 73277 Owen
 Phone: +49 7021 573-0 • Fax: +49 7021 573-199
 eng • 2021-01-28

Leuze electronic GmbH + Co. KG info@leuze.com • www.leuze.com

We reserve the right to make technical changes

### Notes





Observe intended use!

 ${\ensuremath{\,\textcircled{\tiny \ensuremath{\,\Downarrow}}}}$  The product may only be put into operation by competent persons.

### Accessories

### Connection technology - Connection cables

 Part no.	Designation	Article	Description
50133860	KD S-M12-5A-P1-050	Connection cable	Connection 1: Connector, M12, Axial, Female, A-coded, 5 -pin Connection 2: Open end Shielded: Yes Cable length: 5,000 mm Sheathing material: PUR

### Mounting technology - Swivel mounts

	Part no.	Designation	Article	Description
R. R. GA	429393	BT-2HF	Mounting bracket set	Fastening, at system: Through-hole mounting Mounting bracket, at device: Clampable Type of mounting device: Turning, 360° Material: Metal, Plastic

### Services

 Part no.	Designation	Article	Description
S981050	CS40-I-140	Safety inspection "Safety light barriers"	Details: Checking of a safety light barrier application in accordance with current standards and guidelines. Inclusion of the device and machine data in a database, production of a test log per application. Conditions: It must be possible to stop the machine, support provided by customer's employees and access to the machine for Leuze employees must be ensured. Restrictions: Travel costs and accommodation expenses charged separately and according to expenditure.
S981046	CS40-S-140	Start-up support	Details: For safety devices including stopping time measurement and initial inspection. Conditions: Devices and connection cables are already mounted, price not including travel costs and, if applicable, accommodation expenses. Restrictions: Max. 2 h., no mechanical (mounting) and electrical (wiring) work performed, no changes (attachments, wiring, programming) to third-party components in the nearby environment.

	Note
6	∜ A li

A list with all available accessories can be found on the Leuze website in the Download tab of the article detailed page.

The Sensor People In der Braike 1, 73277 Owen

Leuze electronic GmbH + Co. KG info@leuze.com • www.leuze.com In der Braike 1, 73277 Owen Phone: +49 7021 573-0 • Fax: +49

 info@leuze.com • www.leuze.com
 We reserve the rig

 Phone: +49 7021 573-0 • Fax: +49 7021 573-199
 eng • 2021-01-28

We reserve the right to make technical changes eng • 2021-01-28