


Technical data sheet Light curtain receiver Part no.: 50123288 CML730i-R05-1520.A/D3-M12



Leuze electronic GmbH + Co. KG The Sensor People In der Braike 1, 73277 Owen

Leuze electronic GmbH + Co. KG info@leuze.com • www.leuze.com In der Braike 1, 73277 Owen Phone: +49 7021 573-0 • Fax: +49 7021 573-199

Technical data

Leuze

Rasic data

Basic data	
Series	730
Operating principle	Throughbeam principle
Device type	Receiver
Contains	2x BT-NC sliding block
Application	Detection of transparent objects
	Object measurement
Special version	
Special version	Crossed-beam scanning
	Diagonal-beam scanning
	Parallel-beam scanning
	·
Optical data	
Operating range	Guaranteed operating range
Operating range	0.1 4.5 m
Operating range, transparent media	0.1 1.75 m
Operating range limit	Typical operating range
Operating range limit	0.1 6 m
Measurement field length	1,520 mm
Number of beams	304 Piece(s)
Beam spacing	5 mm
Measurement data	
Minimum object diameter	10 mm
Electrical data	
Protective circuit	Polarity reversal protection
	Short circuit protected
	Transient protection
Performance data	
Supply voltage U _B	18 30 V, DC
Residual ripple	0 15 %, From U _B
Open-circuit current	0 350 mA, The specified values refer
	to the entire package consisting of trans- mitter and receiver.
Inputs/outputs selectable	
Number of inputs/outputs selectable	e 2 Piece(s)
Туре	Inputs/outputs selectable
Voltage type, outputs	DC
Switching voltage, outputs	Typ. U _B / 0 V
Switching voltage, inputs	high: ≥6V
	low: ≤4V
Input/output 1	
Timing	
-	2 10 mg
Cycle time Response time per beam	3.19 ms 10 µs
	-
Interface	
Туре	RS 485 Modbus
RS 485	
Function	Process
Service interface	
Туре	IO-Link

IO-Link	
Function	Configuration via software
	Service
Connection	
Number of connections	2 Bioco(c)
Plug outlet	2 Piece(s) Axial
Flug outlet	Axia
Connection 1	
Function	Configuration interface
	Connection to transmitter
	Signal IN
	Signal OUT
	Voltage supply
Type of connection	Connector
Thread size	M12
Туре	Male
Material	Metal
No. of pins	8 -pin
Encoding	A-coded
Connection 2	
Connection 2 Function	BUS IN
T difetion	BUS OUT
Type of connection	Connector
Thread size	M12
Туре	Female
Material	Metal
No. of pins	5 -pin
Encoding	B-coded
Mechanical data	
Mechanical data Design	Cubic
	Cubic 29 mm x 35.4 mm x 1,595 mm
Design	
Design Dimension (W x H x L)	29 mm x 35.4 mm x 1,595 mm
Design Dimension (W x H x L) Housing material	29 mm x 35.4 mm x 1,595 mm Metal
Design Dimension (W x H x L) Housing material Metal housing	29 mm x 35.4 mm x 1,595 mm Metal Aluminum
Design Dimension (W x H x L) Housing material Metal housing Lens cover material Net weight Housing color	29 mm x 35.4 mm x 1,595 mm Metal Aluminum Plastic 1,650 g Silver
Design Dimension (W x H x L) Housing material Metal housing Lens cover material Net weight	29 mm x 35.4 mm x 1,595 mm Metal Aluminum Plastic 1,650 g Silver Groove mounting
Design Dimension (W x H x L) Housing material Metal housing Lens cover material Net weight Housing color	29 mm x 35.4 mm x 1,595 mm Metal Aluminum Plastic 1,650 g Silver
Design Dimension (W x H x L) Housing material Metal housing Lens cover material Net weight Housing color Type of fastening Operation and display	29 mm x 35.4 mm x 1,595 mm Metal Aluminum Plastic 1,650 g Silver Groove mounting Via optional mounting device
Design Dimension (W x H x L) Housing material Metal housing Lens cover material Net weight Housing color Type of fastening	29 mm x 35.4 mm x 1,595 mm Metal Aluminum Plastic 1,650 g Silver Groove mounting
Design Dimension (W x H x L) Housing material Metal housing Lens cover material Net weight Housing color Type of fastening Operation and display Type of display	29 mm x 35.4 mm x 1,595 mm Metal Aluminum Plastic 1,650 g Silver Groove mounting Via optional mounting device
Design Dimension (W x H x L) Housing material Metal housing Lens cover material Net weight Housing color Type of fastening Operation and display Type of display Number of LEDs	29 mm x 35.4 mm x 1,595 mm Metal Aluminum Plastic 1,650 g Silver Groove mounting Via optional mounting device LED OLED display 2 Piece(s)
Design Dimension (W x H x L) Housing material Metal housing Lens cover material Net weight Housing color Type of fastening Operation and display Type of display	29 mm x 35.4 mm x 1,595 mm Metal Aluminum Plastic 1,650 g Silver Groove mounting Via optional mounting device LED OLED display 2 Piece(s) Software
Design Dimension (W x H x L) Housing material Metal housing Lens cover material Net weight Housing color Type of fastening Operation and display Type of display Number of LEDs Type of configuration	29 mm x 35.4 mm x 1,595 mm Metal Aluminum Plastic 1,650 g Silver Groove mounting Via optional mounting device LED OLED display 2 Piece(s) Software Teach-in
Design Dimension (W x H x L) Housing material Metal housing Lens cover material Net weight Housing color Type of fastening Operation and display Type of display Number of LEDs	29 mm x 35.4 mm x 1,595 mm Metal Aluminum Plastic 1,650 g Silver Groove mounting Via optional mounting device LED OLED display 2 Piece(s) Software
Design Dimension (W x H x L) Housing material Metal housing Lens cover material Net weight Housing color Type of fastening Operation and display Type of display Number of LEDs Type of configuration	29 mm x 35.4 mm x 1,595 mm Metal Aluminum Plastic 1,650 g Silver Groove mounting Via optional mounting device LED OLED display 2 Piece(s) Software Teach-in
Design Dimension (W x H x L) Housing material Metal housing Lens cover material Net weight Housing color Type of fastening Operation and display Type of display Number of LEDs Type of configuration Operational controls	29 mm x 35.4 mm x 1,595 mm Metal Aluminum Plastic 1,650 g Silver Groove mounting Via optional mounting device LED OLED display 2 Piece(s) Software Teach-in
Design Dimension (W x H x L) Housing material Metal housing Lens cover material Net weight Housing color Type of fastening Operation and display Type of display Number of LEDs Type of configuration Operational controls Environmental data	29 mm x 35.4 mm x 1,595 mm Metal Aluminum Plastic 1,650 g Silver Groove mounting Via optional mounting device LED OLED display 2 Piece(s) Software Teach-in Membrane keyboard
Design Dimension (W x H x L) Housing material Metal housing Lens cover material Net weight Housing color Type of fastening Operation and display Type of display Number of LEDs Type of configuration Operational controls Environmental data Ambient temperature, operation	29 mm x 35.4 mm x 1,595 mm Metal Aluminum Plastic 1,650 g Silver Groove mounting Via optional mounting device LED OLED display 2 Piece(s) Software Teach-in Membrane keyboard
Design Dimension (W x H x L) Housing material Metal housing Lens cover material Net weight Housing color Type of fastening Operation and display Type of display Number of LEDs Type of configuration Operational controls Environmental data Ambient temperature, operation Ambient temperature, storage	29 mm x 35.4 mm x 1,595 mm Metal Aluminum Plastic 1,650 g Silver Groove mounting Via optional mounting device LED OLED display 2 Piece(s) Software Teach-in Membrane keyboard
Design Dimension (W x H x L) Housing material Metal housing Lens cover material Net weight Housing color Type of fastening Operation and display Type of display Number of LEDs Type of configuration Operational controls Environmental data Ambient temperature, operation Ambient temperature, storage Certifications Degree of protection	29 mm x 35.4 mm x 1,595 mm Metal Aluminum Plastic 1,650 g Silver Groove mounting Via optional mounting device LED OLED display 2 Piece(s) Software Teach-in Membrane keyboard -30 60 °C -40 70 °C
Design Dimension (W x H x L) Housing material Metal housing Lens cover material Net weight Housing color Type of fastening Operation and display Operation and display Type of display Number of LEDs Type of configuration Operational controls Environmental data Ambient temperature, operation Ambient temperature, storage Certifications Degree of protection Protection class	29 mm x 35.4 mm x 1,595 mm Metal Aluminum Plastic 1,650 g Silver Groove mounting Via optional mounting device LED OLED display 2 Piece(s) Software Teach-in Membrane keyboard -30 60 °C -40 70 °C
Design Dimension (W x H x L) Housing material Metal housing Lens cover material Net weight Housing color Type of fastening Operation and display Type of display Number of LEDs Type of configuration Operational controls Environmental data Ambient temperature, operation Ambient temperature, storage Certifications Degree of protection	29 mm x 35.4 mm x 1,595 mm Metal Aluminum Plastic 1,650 g Silver Groove mounting Via optional mounting device LED OLED display 2 Piece(s) Software Teach-in Membrane keyboard -30 60 °C -40 70 °C

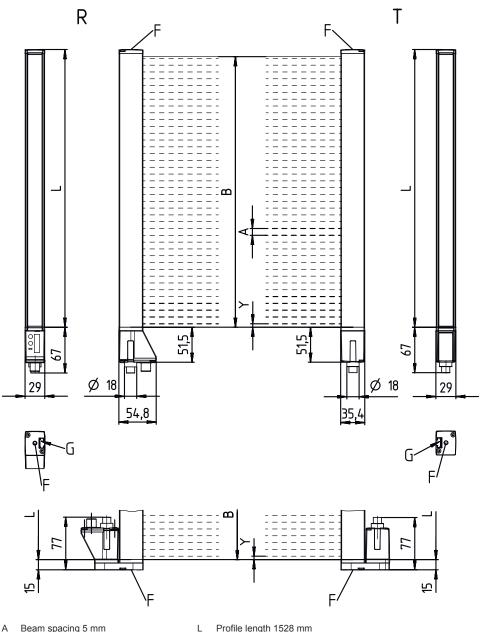
Technical data

Customs tariff number	90314990
eCl@ss 5.1.4	27270910
eCl@ss 8.0	27270910
eCl@ss 9.0	27270910
eCl@ss 10.0	27270910
eCl@ss 11.0	27270910
ETIM 5.0	EC002549
ETIM 6.0	EC002549
ETIM 7.0	EC002549

Leuze

Dimensioned drawings

All dimensions in millimeters



- Beam spacing 5 mm А
- В Measurement field length 1520 mm
- F M6 thread G
 - Fastening groove
- Profile length 1528 mm
- Transmitter
- R Receiver

Т

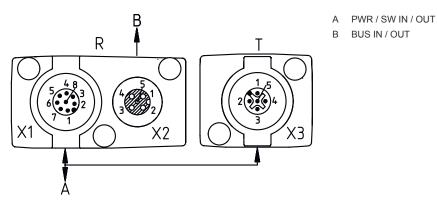
2.5 mm Υ

Leuze



Dimensioned drawings





Electrical connection

Connection 1

Function	Configuration interface
	Connection to transmitter
	Signal IN
	Signal OUT
	Voltage supply
Type of connection	Connector
Thread size	M12
Туре	Male
Material	Metal
No. of pins	8 -pin
Encoding	A-coded

Pin Pin assignment

1	V+		
2	I/O 1		
3	GND		
4	IO-Link		
5	I/O 2		
6	RS 485 Tx+		
7	RS 485 Tx+		
8	FE/SHIELD		



Function	BUS IN
	BUSOUT
Type of connection	Connector
Thread size	M12
Туре	Female
Material	Metal
No. of pins	5 -pin
Encoding	B-coded

Electrical connection

1 2

3

4

5

Pin Pin assignment V+ Tx-PB GND Tx+ FE/SHIELD



LED	Display	Meaning
1	Green, continuous light	Operational readiness
	Green, flashing	Teach / error
2	Yellow, continuous light	Light path free, with function reserve
	Yellow, flashing	No function reserve
	Off	Object detected

Suitable transmitters

 Part no.	Designation	Article	Description
50118594	CML730i-T05- 1520.A-M12	Light curtain transmitter	Operating range: 0.1 4 m Connection: Connector, M12, Axial, 5 -pin

Part number code

Part designation: CML7XXi-YZZ-AAAA.BCCCDDD-EEEFFF

CML	Operating principle Measuring light curtain
7XXi	Series 720i: 720i series 730i: 730i series
Y	Device type T: transmitter R: receiver
ZZ	Beam spacing 05: 5 mm 10: 10 mm 20: 20 mm 40: 40 mm
AAAA	Measurement field length [mm], dependent on beam spacing
В	Equipment A: connector outlet, axial R: rear connector outlet
ccc	Interface L: IO-Link /CN: CANopen /PB: PROFIBUS /PN: PROFINET /CV: Analog current and voltage output /D3: RS 485 Modbus



Part number code



7/8

DDD	Special equipment -PS: Power Setting
EEE	Electrical connection M12: M12 connector
FFF	-EX: Explosion protection
	Note
A	✤ A list with all available device types can be found on the Leuze website at www.leuze.com.

Notes

Observe intended use!
 This product is not a safety sensor and is not intended as personnel protection. The product may only be put into operation by competent persons. Only use the product in accordance with its intended use.



For UL applications:

 For UL applications, use is only permitted in Class 2 circuits in accordance with the NEC (National Electric Code).
 These proximity switches shall be used with UL Listed Cable assemblies rated 30V, 0.5A min, in the field installation, or equivalent (categories: CYJV/ CYJV7 or PVVA/PVVA7)

Accessories

Connection technology - Connection cables

 Part no.	Designation	Article	Description
50132079	KD U-M12-5A-V1- 050	Connection cable	Connection 1: Connector, M12, Axial, Female, A-coded, 5 -pin Connection 2: Open end Shielded: No Cable length: 5,000 mm Sheathing material: PVC

Connection technology - Y distribution cables

	Part no.	Designation	Article	Description
	50118183	K-Y1 M12A-5m- M12A-S-PUR	Interconnection cable	Connection 1: Connector, M12, Axial, Female, A-coded, 5 -pin Connection 2: Connector, M12, Axial, Male, A-coded, 5 -pin Connection 3: Connector, M12, Axial, Female, A-coded, 8 -pin Shielded: Yes Cable length fork 1: 5,000 mm Cable length fork 2: 150 mm Sheathing material: PUR

Accessories

Leuze

	Part no.	Designation	Article	Description
	50123265	K-YPB M12A-5m- M12A-S-PUR	Interconnection cable	Suitable for interface: PROFIBUS DP Connection 1: Connector, M12, Axial, Male, B-coded, 5 -pin Connection 2: Cable with connector, M12, Axial, Female, B-coded, 5 -pin Connection 3: Cable with connector, M12, Axial, Male, B-coded, 5 -pin Shielded: Yes Sheathing material: PUR

Mounting technology - Mounting brackets

	Part no.	Designation	Article	Description
1.1. 1.1	50142900	BT 700M.5-2SET	Mounting device set	Design of mounting device: Bracket mounting Fastening, at system: Through-hole mounting, T slotted hole Mounting bracket, at device: Screw type, Sliding block Type of mounting device: Rigid Material: Steel

Mounting technology - Swivel mounts

	Part no.	Designation	Article	Description
ęę.	429046	BT-2R1	Mounting bracket set	Fastening, at system: Through-hole mounting Mounting bracket, at device: Clampable Type of mounting device: Turning, 360° Material: Metal, Plastic

Services

	Part no.	Designation	Article	Description
y;	S981001	CS10-S-110	Start-up support	Details: Performed at location of customer's choosing, duration: max. 10 hours. Conditions: Devices and connection cables are already mounted, price not including travel costs and, if applicable, accommodation expenses. Restrictions: No mechanical (mounting) and electrical (wiring) work performed, no changes (attachments, wiring, programming) to third-party components in the nearby environment.
	S981005	CS10-T-110	Product training	Details: Location and content to be agreed upon, duration: max. 10 hours. Conditions: Price not including travel costs and, if applicable, accommodation expenses. Restrictions: Travel costs and accommodation expenses charged separately and according to expenditure.

Note

A list with all available accessories can be found on the Leuze website in the Download tab of the article detailed page.