
Leuze

Technical data sheet Stationary bar code reader Part no.: 50135053 BCL 338i R1 M 100



The Sensor People In der Braike 1, 73277 Owen

Leuze electronic GmbH + Co. KG info@leuze.com • www.leuze.com Phone: +49 7021 573-0 • Fax: +49 7021 573-199

We reserve the right to make technical changes eng • 2021-01-08

Ether CAT.

Technical data

Basic data

Series	BCL 300i	
Functions		
Functions	Alignment mode	
	AutoConfig	
	AutoControl	
	AutoReflAct	
	Code fragment technology	
	LED indicator	
	Reference code comparison	
Characteristic parameters		
MTTF	110 years	
Read data		
Code types, readable	2/5 Interleaved	
	Codabar	
	Code 128	
	Code 39	
	Code 93	
	Code 93	
	EAN 8/13	
	EAN 8/13	
	EAN 8/13 GS1 Databar Expanded	
	EAN 8/13 GS1 Databar Expanded GS1 Databar Limited	
Scanning rate, typical	EAN 8/13 GS1 Databar Expanded GS1 Databar Limited GS1 Databar Omnidirectional	

Optical data

Reading distance	30 290 mm
Light source	Laser, Red
Laser light wavelength	655 nm
Laser class	2, IEC/EN 60825-1:2007
Transmitted-signal shape	Continuous
Usable opening angle (reading field opening)	60 °
Modulus size	0.2 0.5 mm
Reading method	Raster scanner with deflecting mirror
Beam deflection	By means of rotating polygon mirror wheel + deflecting mirror
Light beam exit	Lateral with deflecting mirror
Raster (number of lines)	8 Piece(s)
Scanning field at scanner distance of 100 mm	17 mm
Scanning field at scanner distance of 200 mm	27 mm
Scanning field at scanner distance of 300 mm	38 mm
Scanning field at scanner distance of 400 mm	48 mm

Electrical data

Protective circuit

Performance data Supply voltage U_B Power consumption, max.

18 ... 30 V, DC 4.5 W

Polarity reversal protection

Inputs/out	puts selectable	
Output curr	-	60 mA
-	inputs/outputs selectable	2 Piece(s)
Input current	nt, max.	8 mA
Interface		
Туре		EtherCAT
EtherCAT		Deserve
Function Transmission	on protocol	Process EtherCAT, CoE and EoE
Inditstitissi		EllerCAT, COE and EOE
Service inter	rface	
Туре		USB
USB		
Function		Configuration via software Service
Connection		
Number of co	nnections	1 Piece(s)
•		
Connection Function	on 1	BUS IN
Function		BUS OUT
		Connection to device
		Data interface
		PWR / SW IN / OUT
		Service interface
Type of con	inection	Plug connector
No. of pins		32 -pin
Туре		Male
Mechanical	data	
Design		Cubic
Dimension (W	xHxL)	103 mm x 44 mm x 96 mm
Housing mate	,	Metal
Metal housing	I	Diecast aluminum
Lens cover ma	aterial	Glass
Net weight		350 g
Housing color		Black Red
Type of fasten	ing	Dovetail grooves
	-	Fastening on back
		Via optional mounting device
Operation a	nd display	
Type of displa	v	LED
Number of LE	-	2 Piece(s)
Type of config		Via web browser
Environmen	tal data	
Ambient temp	erature, operation	0 40 °C
-	erature, storage	-20 70 °C

Leuze

The Sensor People In der Braike 1, 73277 Owen

Leuze electronic GmbH + Co. KG info@leuze.com • www.leuze.com

Phone: +49 7021 573-0 • Fax: +49 7021 573-199

Technical data

Leuze

Certifications

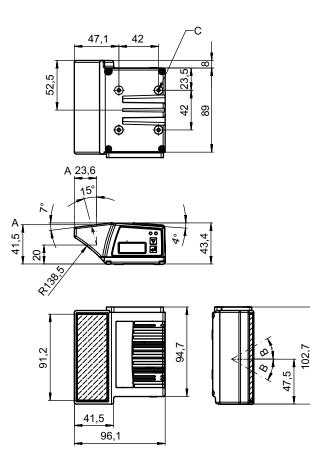
Degree of protection	IP 65
Protection class	III
Certifications	c UL US
Test procedure for EMC in accordance	EN 55022
with standard	EN 61000-4-2, -3, -4, -6
Test procedure for shock in accordance with standard	IEC 60068-2-27, test Ea
Test procedure for continuous shock in accordance with standard	IEC 60068-2-29, test Eb
Test procedure for vibration in accordance with standard	IEC 60068-2-6, test Fc

Classification

Customs tariff number	84719000
eCl@ss 5.1.4	27280102
eCl@ss 8.0	27280102
eCl@ss 9.0	27280102
eCl@ss 10.0	27280102
eCl@ss 11.0	27280102
ETIM 5.0	EC002550
ETIM 6.0	EC002550
ETIM 7.0	EC002550

Dimensioned drawings

All dimensions in millimeters



- А Optical axis
- В Deflection angle of the laser beam: ± 30°
- С M4 thread (5 deep)

Electrical connection

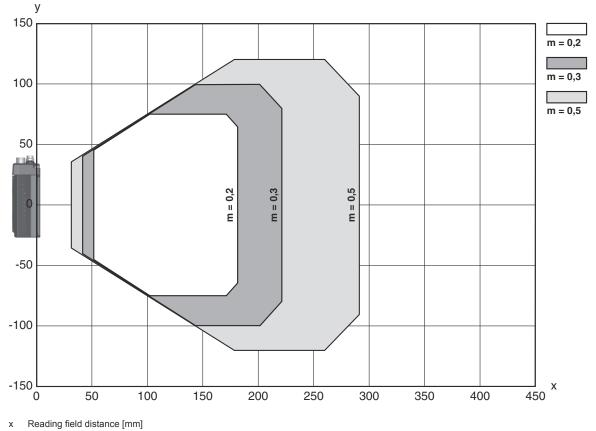
Leuze

Connection 1

Function	BUS IN
	BUS OUT
	Connection to device
	Data interface
	PWR / SW IN / OUT
	Service interface
Type of connection	Plug connector
No. of pins	32 -pin
Туре	Male

Diagrams

Reading field curve



y Reading field width [mm]

Operation and display

LEI	D	Display	Meaning
1	PWR	Green, flashing	Device ok, initialization phase
		Green, continuous light	Device OK
		Green, briefly off - on	Reading successful
		green, briefly off - briefly red - on	Reading not successful
		Orange, continuous light	Service mode
		Red, flashing	Device OK, warning set
		Red, continuous light	Error, device error

Operation and display

LED Display Meaning 2 BUS Green, flashing Initialization Green, continuous light Bus operation ok Red, flashing Communication error Red, continuous light Bus error

Part number code

Part designation: BCL XXXX YYZ AAA BB CCCC

BCL	Operating principle BCL: bar code reader
XXXX	Series/interface (integrated fieldbus technology) 300i: RS 232 / RS 422 (stand-alone) 301i: RS 485 (multiNet slave) 304i: PROFIBUS DP 308i: EtherNet TCP/IP, UDP 348i: PROFINET RT 358i: EtherNet/IP
YY	Scanning principle S: line scanner (single line) R1: line scanner (raster) O: oscillating-mirror scanner (oscillating mirror)
Z	Optics N: High Density (close) M: Medium Density (medium distance) F: Low Density (remote) L: Long Range (very large distances) J: ink-jet (depending on the application)
AAA	Beam exit 100: lateral 102: front
BB	Special equipment D: with display H: with heating DH: optionally with display and heating P: plastic exit window
CCCC	Functions F007: optimized process data structure
No	te
()	A list with all available device types can be found on the Leuze website at www.leuze.com.

Notes

	Observe intended use!
	this product is not a safety sensor and is not intended as personnel protection.
	the product may only be put into operation by competent persons.
	∜ Only use the product in accordance with its intended use.

Leuze

Notes

Leuze

	WARNING! LASER RADIATION - CLASS 2 LASER PRODUCT
	Do not stare into beam! The device satisfies the requirements of IEC 60825-1:2007 (EN 60825-1:2007) safety regulations for a product of laser class 2 as well as the U.S. 21 CFR 1040.10 regulations with deviations corresponding to "Laser Notice No. 50" from June 24, 2007.
**	Solution Never look directly into the laser beam or in the direction of reflected laser beams! If you look into the beam path over a longer time period, there is a risk of injury to the retina.
	∜ Do not point the laser beam of the device at persons!
	& Interrupt the laser beam using a non-transparent, non-reflective object if the laser beam is accidentally directed towards a person.
	⇔ When mounting and aligning the device, avoid reflections of the laser beam off reflective surfaces!
	Scaution! Use of controls or adjustments or performance of procedures other than specified herein may result in hazardous light exposure.
	⇔ Observe the applicable statutory and local laser protection regulations.
	∜ The device must not be tampered with and must not be changed in any way.

There are no user-serviceable parts inside the device. Repairs must only be performed by Leuze electronic GmbH + Co. KG.

NOTE

Affix laser information and warning signs!

Laser information and warning signs are affixed to the device. In addition, self-adhesive laser information and warning signs (stick-on labels) are supplied in several languages.

- 🗞 Affix the laser information sheet to the device in the language appropriate for the place of use. When using the device in the US, use the stick-on label with the "Complies with 21 CFR 1040.10" note.
- 🗞 Affix the laser information and warning signs near the device if no signs are attached to the device (e.g. because the device is too small) or if the attached laser information and warning signs are concealed due to the installation position.
- b Affix the laser information and warning signs so that they are legible without exposing the reader to the laser radiation of the device or other optical radiation.

Accessories

Connection technology - Connection cables

	Part no.	Designation	Article	Description
/	50132079	KD U-M12-5A-V1- 050	Connection cable	Connection 1: Connector, M12, Axial, Female, A-coded, 5 -pin Connection 2: Open end Shielded: No Cable length: 5,000 mm Sheathing material: PVC
/	50135074	KS ET-M12-4A-P7- 050	Connection cable	Suitable for interface: Ethernet Connection 1: Connector, M12, Axial, Male, D-coded, 4 -pin Connection 2: Open end Shielded: Yes Cable length: 5,000 mm Sheathing material: PUR

Accessories

Connection technology - Interconnection cables

	Part no.	Designation	Article	Description
	50117011	KB USB A - USB miniB	Service line	Suitable for interface: USB Connection 1: USB Connection 2: USB Shielded: Yes Cable length: 1,500 mm Sheathing material: PVC
	50137078	KSS ET-M12-4A- M12-4A-P7-050	Interconnection cable	Suitable for interface: Ethernet Connection 1: Connector, M12, Axial, Male, D-coded, 4 -pin Connection 2: Connector, M12, Axial, Male, D-coded, 4 -pin Shielded: Yes Cable length: 1,000 mm Sheathing material: PUR
	50135081	KSS ET-M12-4A- RJ45-A-P7-050	Interconnection cable	Suitable for interface: Ethernet Connection 1: Connector, M12, Axial, Male, D-coded, 4 -pin Connection 2: RJ45 Shielded: Yes Cable length: 5,000 mm Sheathing material: PUR

Mounting technology - Mounting brackets

 Part no.	Designation	Article	Description
50121433	BT 300 W	Mounting device	Design of mounting device: Angle, L-shape Fastening, at system: Through-hole mounting Mounting bracket, at device: Screw type Type of mounting device: Adjustable Material: Metal

Mounting technology - Rod mounts

	Part no.	Designation	Article	Description
S	50121435	BT 56 - 1	Mounting device	Functions: Static applications Design of mounting device: Mounting system Fastening, at system: For 12 mm rod, For 14 mm rod, For 16 mm rod Mounting bracket, at device: Clampable Material: Metal Tightening torque of the clamping jaws: 8 N·m

Mounting technology - Other

 Part no.	Designation	Article	Description
50124941	BTU 0300M-W	Mounting device	Fastening, at system: Through-hole mounting Mounting bracket, at device: Clampable, Groove mounting, Suited for M4 screws Material: Metal

The Sensor People In der Braike 1, 73277 Owen

Leuze electronic GmbH + Co. KG info@leuze.com • www.leuze.com In der Braike 1. 73277 Owen Phone: +49 7021 573-0 • Fax: +49

info@leuze.com • www.leuze.com We reserve the rig Phone: +49 7021 573-0 • Fax: +49 7021 573-199 eng • 2021-01-08

Leuze

Accessories

Leuze

Reflective tapes for standard applications

 Part no.	Designation	Article	Description
50106119	REF 4-A-100x100	Reflective tape	Design: Rectangular Reflective surface: 100 mm x 100 mm Material: Plastic Chemical designation of the material: PMMA Fastening: Self-adhesive

Services

	Part no.	Designation	Article	Description
D-	S981020	CS30-E-212	Hourly rate for "Configuration"	Details: Compilation of the application data, selection and suggestion of suitable sensor system, drawing prepared as assembly sketch. Conditions: Completed questionnaire or project specifications with a description of the application have been provided. Restrictions: Travel and accommodation charged separately and according to expenditure.
	S981014	CS30-S-110	Start-up support	Details: Performed at location of customer's choosing, duration: max. 10 hours. Conditions: Devices and connection cables are already mounted, price not including travel costs and, if applicable, accommodation expenses. Restrictions: No mechanical (mounting) and electrical (wiring) work performed, no changes (attachments, wiring, programming) to third-party components in the nearby environment.
	S981019	CS30-T-110	Product training	Details: Location and content to be agreed upon, duration: max. 10 hours. Conditions: Price not including travel costs and, if applicable, accommodation expenses. Restrictions: Travel costs and accommodation expenses charged separately and according to expenditure.
	S981021	CS30-V-212	Hourly rate for "Bar code qualification"	Details: REA evaluation with creation of a test report, evaluation of the code quality. Conditions: Original bar codes to be provided by the client.



♦ A list with all available accessories can be found on the Leuze website in the Download tab of the article detailed page.